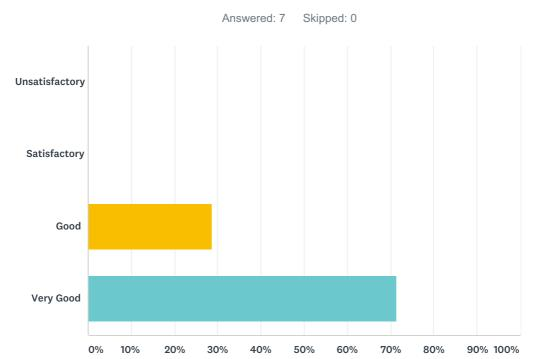
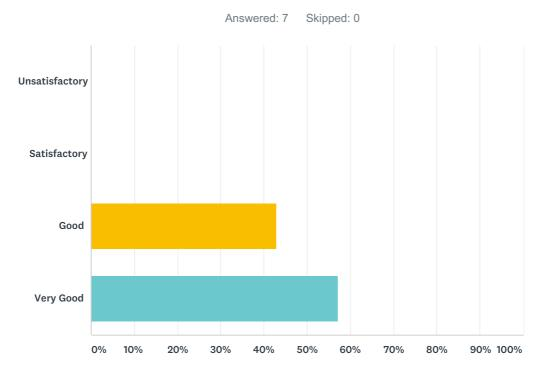
Q1 1. What was Quality of the Academic Content of the course



ANSWER CHOICES	RESPONSES	
Unsatisfactory	0.00%	0
Satisfactory	0.00%	0
Good	28.57%	2
Very Good	71.43%	5
TOTAL		7

Q2 What were the Learning Values from this course (in terms of knowledge, concepts, manual skills, analytical ability) ?



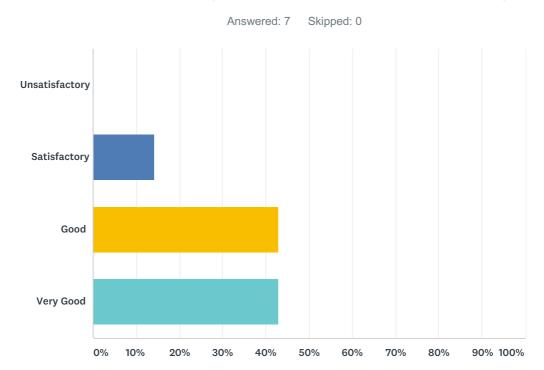
ANSWER CHOICES	RESPONSES	
Unsatisfactory	0.00%	0
Satisfactory	0.00%	0
Good	42.86%	3
Very Good	57.14%	4
TOTAL		7

Skipped: 0 Answered: 7 Unsatisfactory Satisfactory Good Very Good 90% 100% 80% 0% 10% 20% 30% 40% 50% 60% 70%

ANSWER CHOICES	RESPONSES	
Unsatisfactory	0.00%	0
Satisfactory	0.00%	0
Good	57.14%	4
Very Good	42.86%	3
TOTAL		7

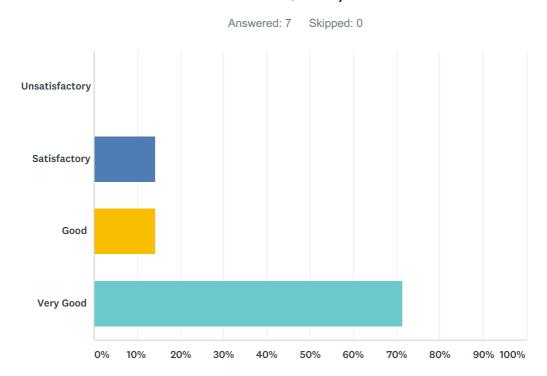
Q3 What was extent of coverage of the course in the class ?

Q4 What was the Availability and access to relevant library resources ?



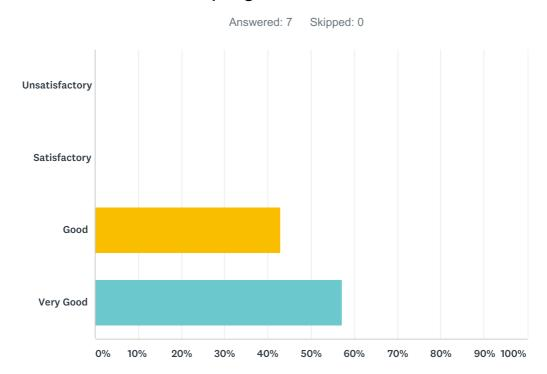
ANSWER CHOICES	RESPONSES	
Unsatisfactory	0.00%	0
Satisfactory	14.29%	1
Good	42.86%	3
Very Good	42.86%	3
TOTAL		7

Q5 What was the Availability and access to IT resources (lab, software, Internet, etc.)?



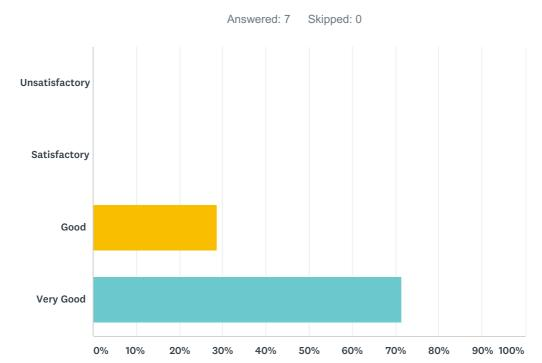
ANSWER CHOICES	RESPONSES	
Unsatisfactory	0.00%	0
Satisfactory	14.29%	1
Good	14.29%	1
Very Good	71.43%	5
TOTAL		7

Q6 What was the Relevance of the course in the context of overall program content

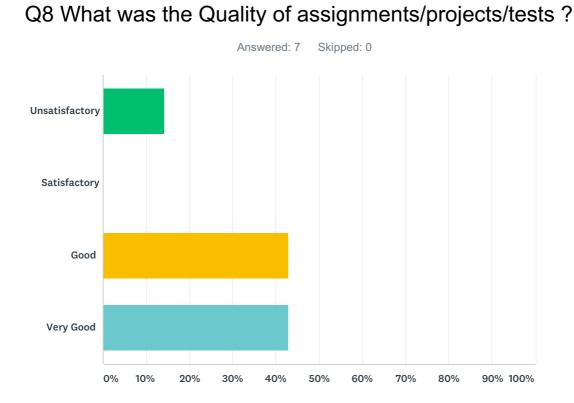


ANSWER CHOICES	RESPONSES	
Unsatisfactory	0.00%	0
Satisfactory	0.00%	0
Good	42.86%	3
Very Good	57.14%	4
TOTAL		7

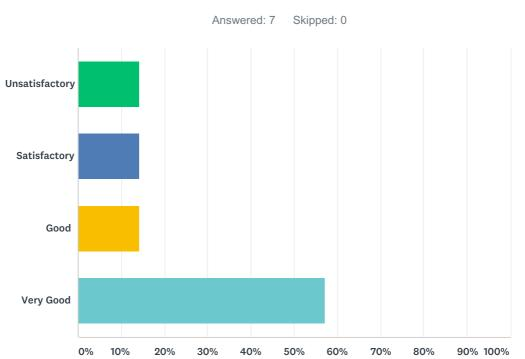
Q7 What was the Relevance of the course to real life situations ?



ANSWER CHOICES	RESPONSES	
Unsatisfactory	0.00%	0
Satisfactory	0.00%	0
Good	28.57%	2
Very Good	71.43%	5
TOTAL		7

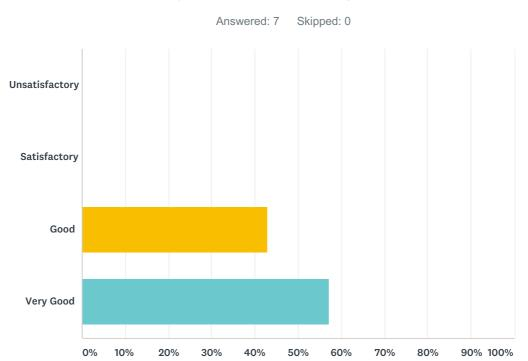


ANSWER CHOICES	RESPONSES	
Unsatisfactory	14.29%	1
Satisfactory	0.00%	0
Good	42.86%	3
Very Good	42.86%	3
TOTAL		7



Q9 How would you state the Fairness of evaluation ?

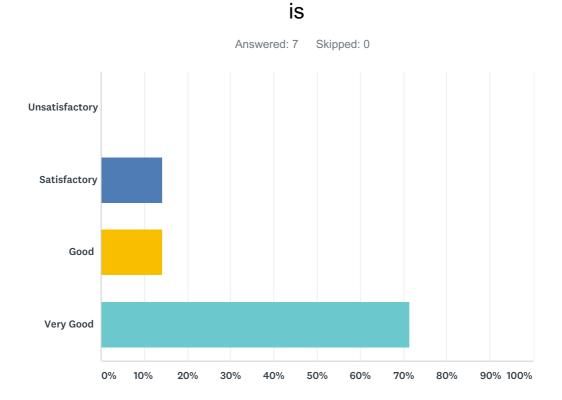
ANSWER CHOICES	RESPONSES	
Unsatisfactory	14.29%	1
Satisfactory	14.29%	1
Good	14.29%	1
Very Good	57.14%	4
TOTAL		7



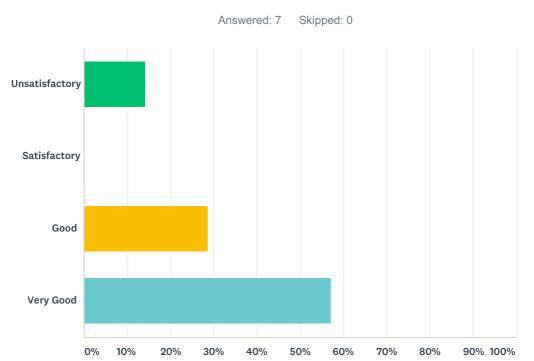
Q10 What is your	Overall rating	of the course '	?
------------------	-----------------------	-----------------	---

ANSWER CHOICES	RESPONSES	
Unsatisfactory	0.00%	0
Satisfactory	0.00%	0
Good	42.86%	3
Very Good	57.14%	4
TOTAL		7

Q11 The Knowledge-base of the teacher (as perceived by the student)

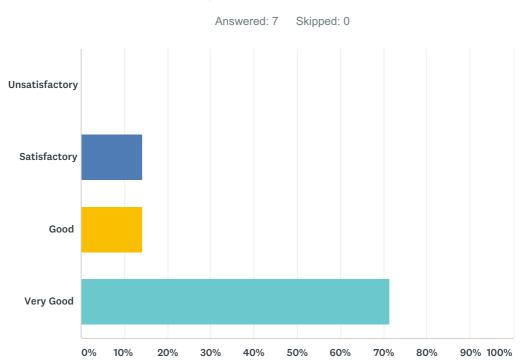


ANSWER CHOICES	RESPONSES	
Unsatisfactory	0.00%	0
Satisfactory	14.29%	1
Good	14.29%	1
Very Good	71.43%	5
TOTAL		7



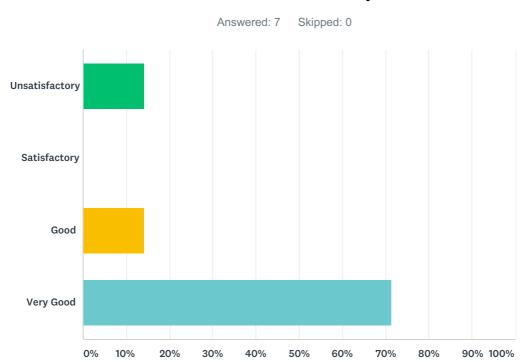
Q12 The Communication skills of the teacher is

ANSWER CHOICES	RESPONSES	
Unsatisfactory	14.29%	1
Satisfactory	0.00%	0
Good	28.57%	2
Very Good	57.14%	4
TOTAL		7



Q13 The Sincerity/Commitment of the teacher is

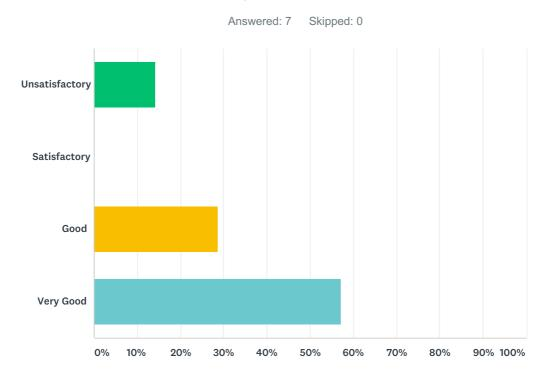
ANSWER CHOICES	RESPONSES	
Unsatisfactory	0.00%	0
Satisfactory	14.29%	1
Good	14.29%	1
Very Good	71.43%	5
TOTAL		7



ANSWER CHOICES	RESPONSES	
Unsatisfactory	14.29%	1
Satisfactory	0.00%	0
Good	14.29%	1
Very Good	71.43%	5
TOTAL		7

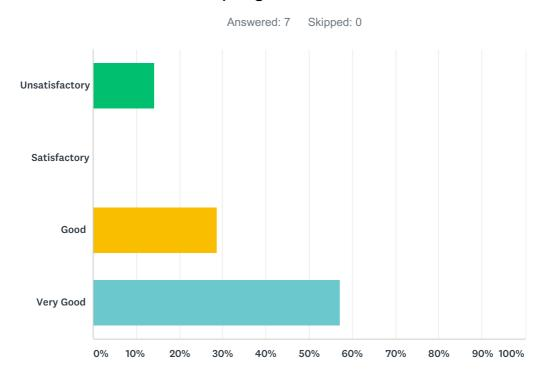
Q14 The Interest Generated by Teacher is

Q15 The Encouragement by the teacher for participation by students during the classes is



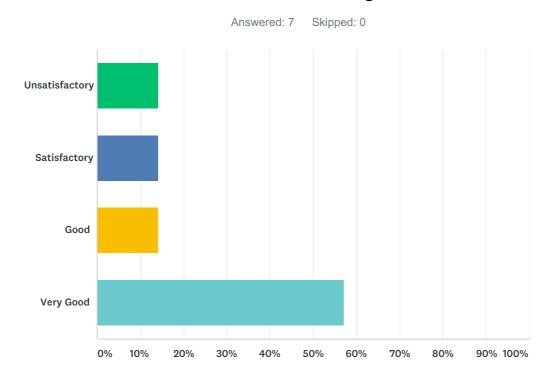
ANSWER CHOICES	RESPONSES	
Unsatisfactory	14.29%	1
Satisfactory	0.00%	0
Good	28.57%	2
Very Good	57.14%	4
TOTAL		7

Q16 The Ability to integrate course material with other courses in the programme is

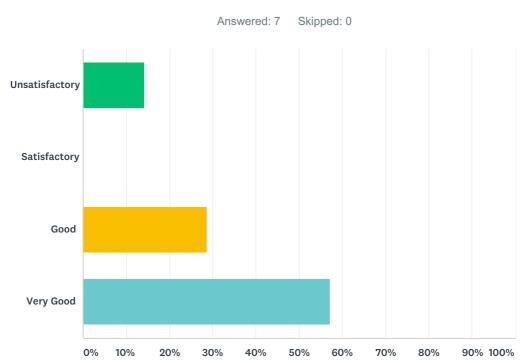


ANSWER CHOICES	RESPONSES	
Unsatisfactory	14.29%	1
Satisfactory	0.00%	0
Good	28.57%	2
Very Good	57.14%	4
TOTAL		7

Q17 The Ability to design tests/assignments/examinations, etc. to evaluate students' understanding of the course is

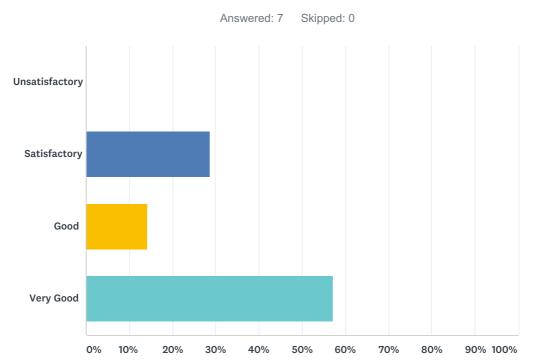


ANSWER CHOICES	RESPONSES	
Unsatisfactory	14.29%	1
Satisfactory	14.29%	1
Good	14.29%	1
Very Good	57.14%	4
TOTAL		7



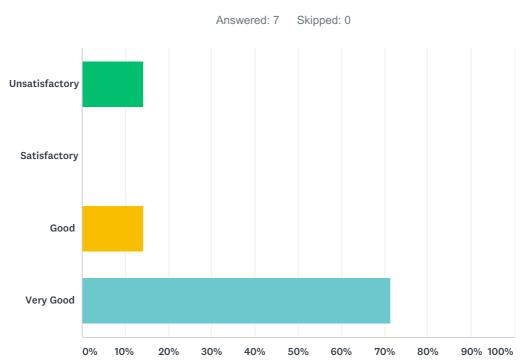
Q18 The General b	ehaviour and attitude is
-------------------	--------------------------

ANSWER CHOICES	RESPONSES	
Unsatisfactory	14.29%	1
Satisfactory	0.00%	0
Good	28.57%	2
Very Good	57.14%	4
TOTAL		7



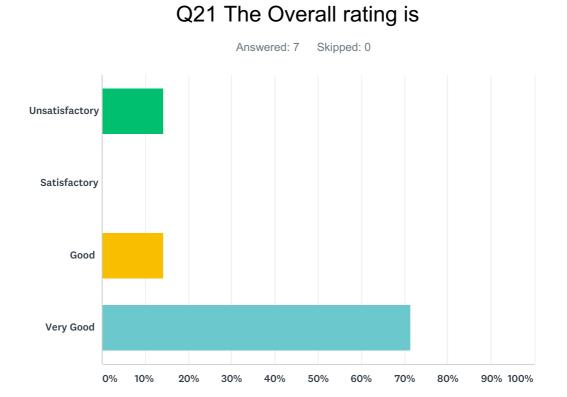
Q19 The Accessibility of the teacher beyond the class hour is

ANSWER CHOICES	RESPONSES	
Unsatisfactory	0.00%	0
Satisfactory	28.57%	2
Good	14.29%	1
Very Good	57.14%	4
TOTAL		7



Q20 The Ability	to act as an	advisor and	mentor is

ANSWER CHOICES	RESPONSES	
Unsatisfactory	14.29%	1
Satisfactory	0.00%	0
Good	14.29%	1
Very Good	71.43%	5
TOTAL		7



ANSWER CHOICES	RESPONSES	
Unsatisfactory	14.29%	1
Satisfactory	0.00%	0
Good	14.29%	1
Very Good	71.43%	5
TOTAL		7