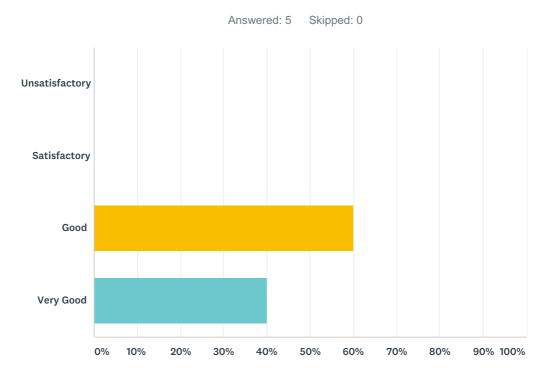


### Q1 1. What was Quality of the Academic Content of the course

| ANSWER CHOICES | RESPONSES |   |
|----------------|-----------|---|
| Unsatisfactory | 0.00%     | 0 |
| Satisfactory   | 20.00%    | 1 |
| Good           | 20.00%    | 1 |
| Very Good      | 60.00%    | 3 |
| TOTAL          |           | 5 |

# Q2 What were the Learning Values from this course (in terms of knowledge, concepts, manual skills, analytical ability)?



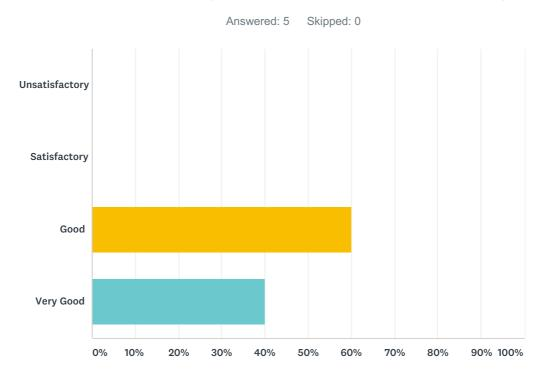
| ANSWER CHOICES | RESPONSES |   |
|----------------|-----------|---|
| Unsatisfactory | 0.00%     | 0 |
| Satisfactory   | 0.00%     | 0 |
| Good           | 60.00%    | 3 |
| Very Good      | 40.00%    | 2 |
| TOTAL          |           | 5 |

#### 

| ANSWER CHOICES | RESPONSES |   |
|----------------|-----------|---|
| Unsatisfactory | 0.00%     | 0 |
| Satisfactory   | 20.00%    | 1 |
| Good           | 20.00%    | 1 |
| Very Good      | 60.00%    | 3 |
| TOTAL          |           | 5 |

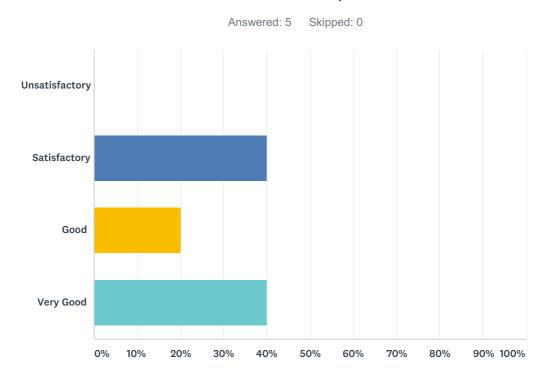
### Q3 What was extent of coverage of the course in the class ?

#### Q4 What was the Availability and access to relevant library resources ?



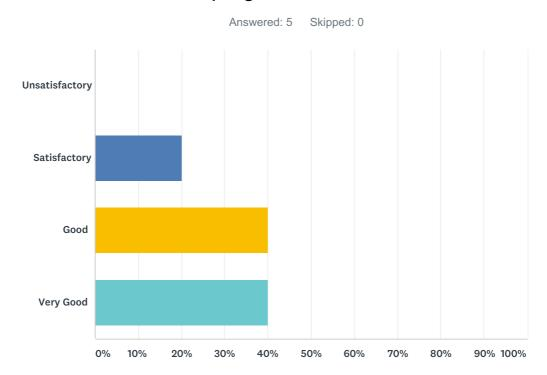
| ANSWER CHOICES | RESPONSES |   |
|----------------|-----------|---|
| Unsatisfactory | 0.00%     | 0 |
| Satisfactory   | 0.00%     | 0 |
| Good           | 60.00%    | 3 |
| Very Good      | 40.00%    | 2 |
| TOTAL          |           | 5 |

### Q5 What was the Availability and access to IT resources (lab, software, Internet, etc.)?



| ANSWER CHOICES | RESPONSES |   |
|----------------|-----------|---|
| Unsatisfactory | 0.00%     | 0 |
| Satisfactory   | 40.00%    | 2 |
| Good           | 20.00%    | 1 |
| Very Good      | 40.00%    | 2 |
| TOTAL          |           | 5 |

# Q6 What was the Relevance of the course in the context of overall program content

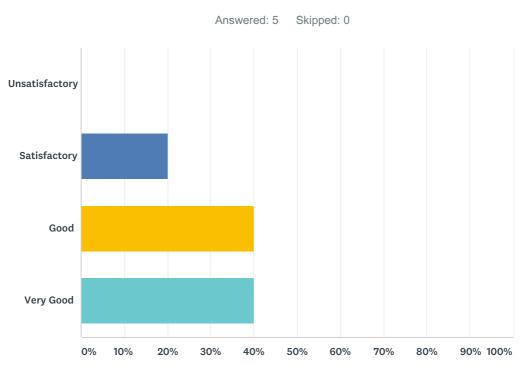


| ANSWER CHOICES | RESPONSES |   |
|----------------|-----------|---|
| Unsatisfactory | 0.00%     | 0 |
| Satisfactory   | 20.00%    | 1 |
| Good           | 40.00%    | 2 |
| Very Good      | 40.00%    | 2 |
| TOTAL          |           | 5 |

#### Skipped: 0 Answered: 5 Unsatisfactory Satisfactory Good Very Good 90% 100% 80% 0% 10% 20% 30% 40% 50% 60% 70%

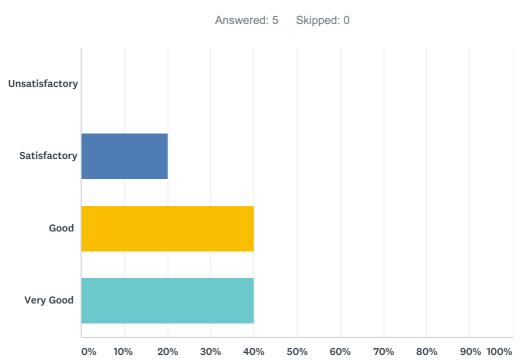
| ANSWER CHOICES | RESPONSES |   |
|----------------|-----------|---|
| Unsatisfactory | 0.00%     | 0 |
| Satisfactory   | 20.00%    | 1 |
| Good           | 20.00%    | 1 |
| Very Good      | 60.00%    | 3 |
| TOTAL          |           | 5 |

### Q7 What was the Relevance of the course to real life situations ?



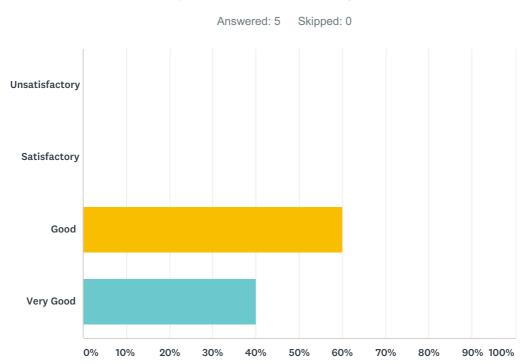
| ANSWER CHOICES | RESPONSES |   |
|----------------|-----------|---|
| Unsatisfactory | 0.00%     | 0 |
| Satisfactory   | 20.00%    | 1 |
| Good           | 40.00%    | 2 |
| Very Good      | 40.00%    | 2 |
| TOTAL          |           | 5 |

### Q8 What was the Quality of assignments/projects/tests ?



| Q9 How would you state the Fair | mess of evaluation? |
|---------------------------------|---------------------|
|---------------------------------|---------------------|

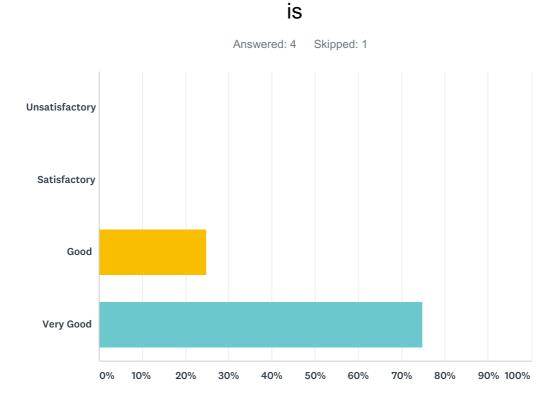
| ANSWER CHOICES | RESPONSES |   |
|----------------|-----------|---|
| Unsatisfactory | 0.00%     | 0 |
| Satisfactory   | 20.00%    | 1 |
| Good           | 40.00%    | 2 |
| Very Good      | 40.00%    | 2 |
| TOTAL          |           | 5 |



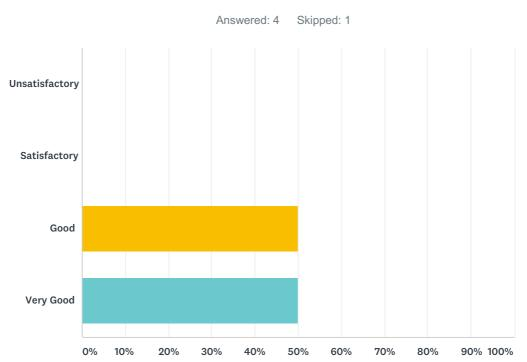
| Q10 What is | your Overall | rating of the | course? |
|-------------|--------------|---------------|---------|
|-------------|--------------|---------------|---------|

| ANSWER CHOICES | RESPONSES |   |
|----------------|-----------|---|
| Unsatisfactory | 0.00%     | 0 |
| Satisfactory   | 0.00%     | 0 |
| Good           | 60.00%    | 3 |
| Very Good      | 40.00%    | 2 |
| TOTAL          |           | 5 |

### Q11 The Knowledge-base of the teacher (as perceived by the student)

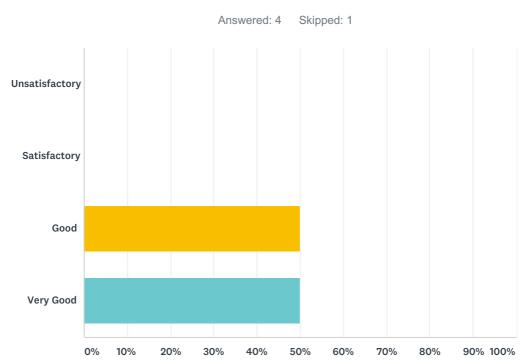


| ANSWER CHOICES | RESPONSES |   |
|----------------|-----------|---|
| Unsatisfactory | 0.00%     | 0 |
| Satisfactory   | 0.00%     | 0 |
| Good           | 25.00%    | 1 |
| Very Good      | 75.00%    | 3 |
| TOTAL          |           | 4 |



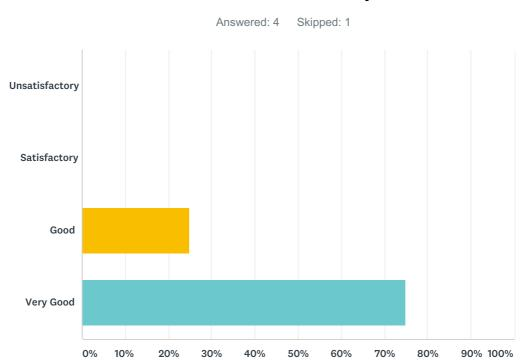
#### Q12 The Communication skills of the teacher is

| ANSWER CHOICES | RESPONSES |   |
|----------------|-----------|---|
| Unsatisfactory | 0.00%     | 0 |
| Satisfactory   | 0.00%     | 0 |
| Good           | 50.00%    | 2 |
| Very Good      | 50.00%    | 2 |
| TOTAL          |           | 4 |



#### Q13 The Sincerity/Commitment of the teacher is

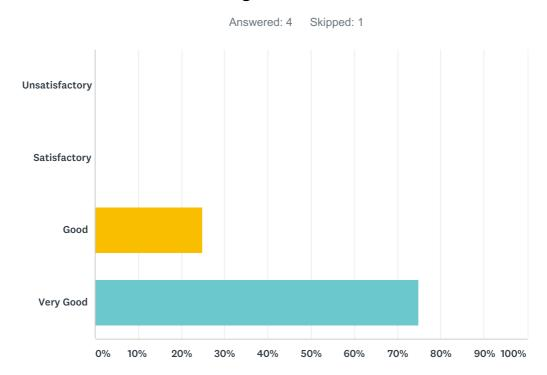
| ANSWER CHOICES | RESPONSES |   |
|----------------|-----------|---|
| Unsatisfactory | 0.00%     | 0 |
| Satisfactory   | 0.00%     | 0 |
| Good           | 50.00%    | 2 |
| Very Good      | 50.00%    | 2 |
| TOTAL          |           | 4 |



| Q14 The Interest Generated by Tea | acher is |
|-----------------------------------|----------|
|-----------------------------------|----------|

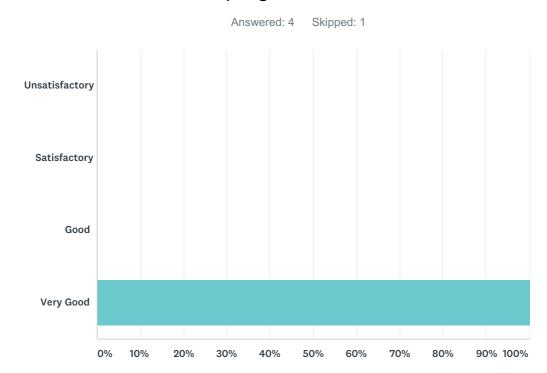
| ANSWER CHOICES | RESPONSES |   |
|----------------|-----------|---|
| Unsatisfactory | 0.00%     | 0 |
| Satisfactory   | 0.00%     | 0 |
| Good           | 25.00%    | 1 |
| Very Good      | 75.00%    | 3 |
| TOTAL          |           | 4 |

# Q15 The Encouragement by the teacher for participation by students during the classes is



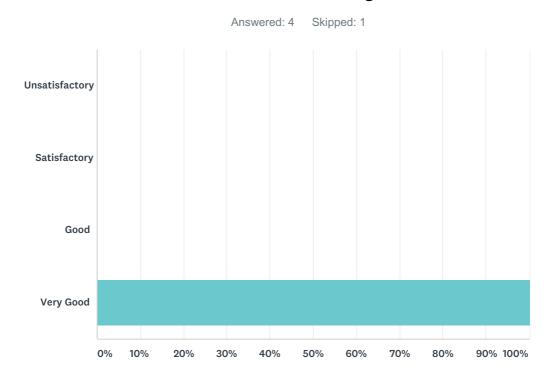
| ANSWER CHOICES | RESPONSES |   |
|----------------|-----------|---|
| Unsatisfactory | 0.00%     | 0 |
| Satisfactory   | 0.00%     | 0 |
| Good           | 25.00%    | 1 |
| Very Good      | 75.00%    | 3 |
| TOTAL          |           | 4 |

# Q16 The Ability to integrate course material with other courses in the programme is

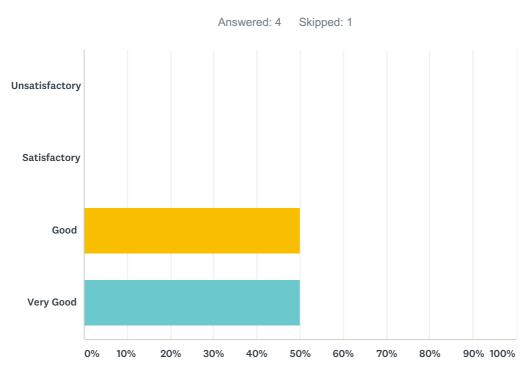


| ANSWER CHOICES | RESPONSES |   |
|----------------|-----------|---|
| Unsatisfactory | 0.00%     | 0 |
| Satisfactory   | 0.00%     | 0 |
| Good           | 0.00%     | 0 |
| Very Good      | 100.00%   | 4 |
| TOTAL          |           | 4 |

### Q17 The Ability to design tests/assignments/examinations, etc. to evaluate students' understanding of the course is



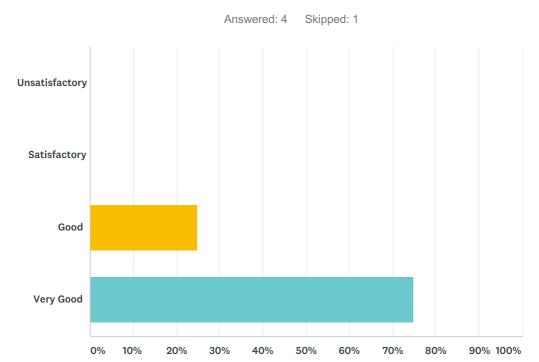
| ANSWER CHOICES | RESPONSES |   |
|----------------|-----------|---|
| Unsatisfactory | 0.00%     | 0 |
| Satisfactory   | 0.00%     | 0 |
| Good           | 0.00%     | 0 |
| Very Good      | 100.00%   | 4 |
| TOTAL          |           | 4 |



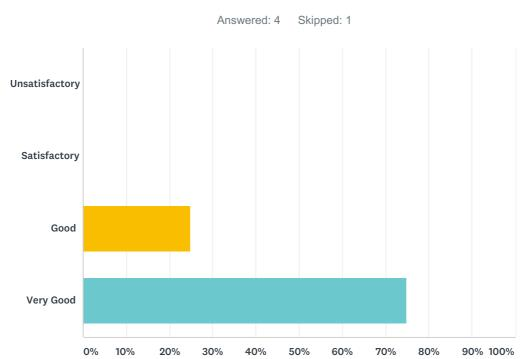
| ANSWER CHOICES | RESPONSES |   |
|----------------|-----------|---|
| Unsatisfactory | 0.00%     | 0 |
| Satisfactory   | 0.00%     | 0 |
| Good           | 50.00%    | 2 |
| Very Good      | 50.00%    | 2 |
| TOTAL          |           | 4 |

#### Q18 The General behaviour and attitude is

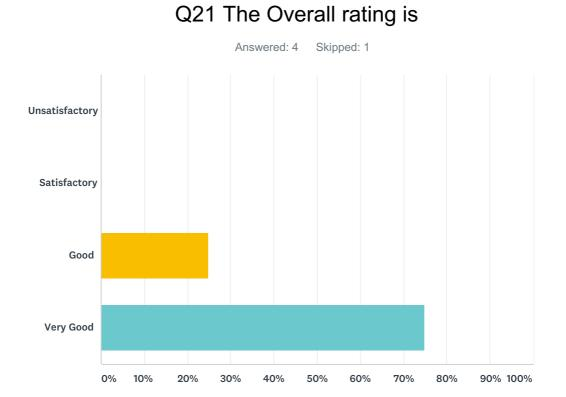
#### Q19 The Accessibility of the teacher beyond the class hour is



| ANSWER CHOICES | RESPONSES |   |
|----------------|-----------|---|
| Unsatisfactory | 0.00%     | 0 |
| Satisfactory   | 0.00%     | 0 |
| Good           | 25.00%    | 1 |
| Very Good      | 75.00%    | 3 |
| TOTAL          |           | 4 |



| ANSWER CHOICES | RESPONSES |   |
|----------------|-----------|---|
| Unsatisfactory | 0.00%     | 0 |
| Satisfactory   | 0.00%     | 0 |
| Good           | 25.00%    | 1 |
| Very Good      | 75.00%    | 3 |
| TOTAL          |           | 4 |



| ANSWER CHOICES | RESPONSES |   |
|----------------|-----------|---|
| Unsatisfactory | 0.00%     | 0 |
| Satisfactory   | 0.00%     | 0 |
| Good           | 25.00%    | 1 |
| Very Good      | 75.00%    | 3 |
| TOTAL          |           | 4 |