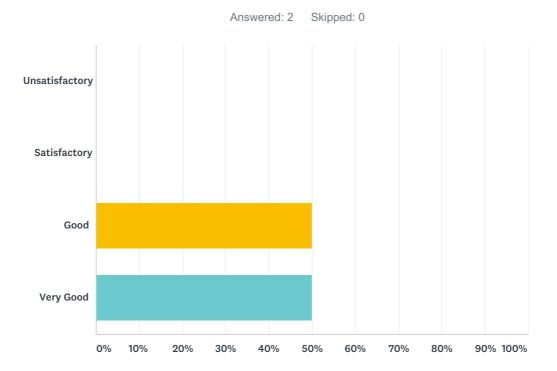
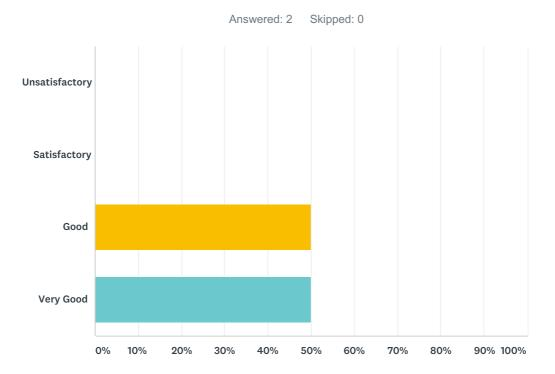
## Q1 1. What was Quality of the Academic Content of the course



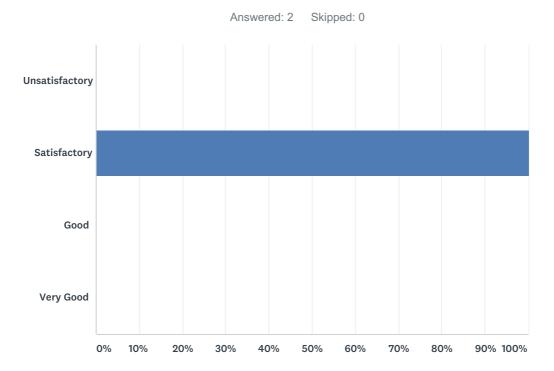
| ANSWER CHOICES | RESPONSES |   |
|----------------|-----------|---|
| Unsatisfactory | 0.00%     | 0 |
| Satisfactory   | 0.00%     | 0 |
| Good           | 50.00%    | 1 |
| Very Good      | 50.00%    | 1 |
| TOTAL          |           | 2 |

# Q2 What were the Learning Values from this course (in terms of knowledge, concepts, manual skills, analytical ability)?



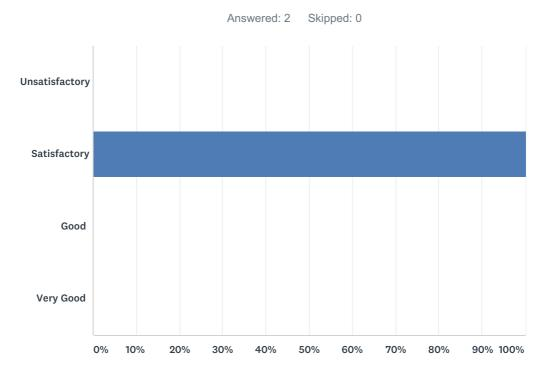
| ANSWER CHOICES | RESPONSES |   |
|----------------|-----------|---|
| Unsatisfactory | 0.00%     | 0 |
| Satisfactory   | 0.00%     | 0 |
| Good           | 50.00%    | 1 |
| Very Good      | 50.00%    | 1 |
| TOTAL          |           | 2 |

## Q3 What was extent of coverage of the course in the class?



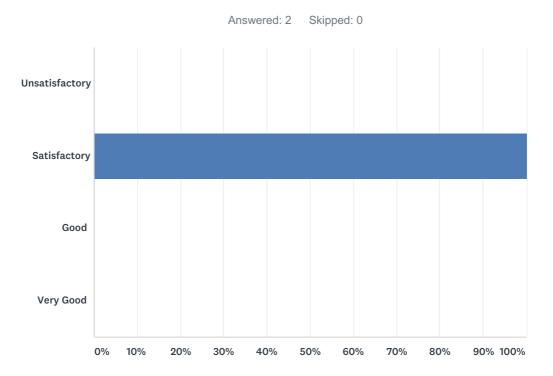
| ANSWER CHOICES | RESPONSES |   |
|----------------|-----------|---|
| Unsatisfactory | 0.00%     | 0 |
| Satisfactory   | 100.00%   | 2 |
| Good           | 0.00%     | 0 |
| Very Good      | 0.00%     | 0 |
| TOTAL          |           | 2 |

#### Q4 What was the Availability and access to relevant library resources?



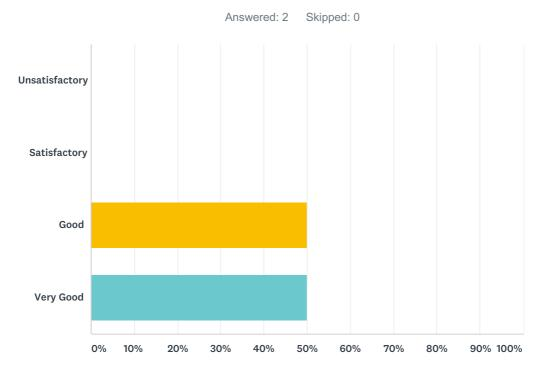
| ANSWER CHOICES | RESPONSES |   |
|----------------|-----------|---|
| Unsatisfactory | 0.00%     | 0 |
| Satisfactory   | 100.00%   | 2 |
| Good           | 0.00%     | 0 |
| Very Good      | 0.00%     | 0 |
| TOTAL          |           | 2 |

# Q5 What was the Availability and access to IT resources (lab, software, Internet, etc.) ?



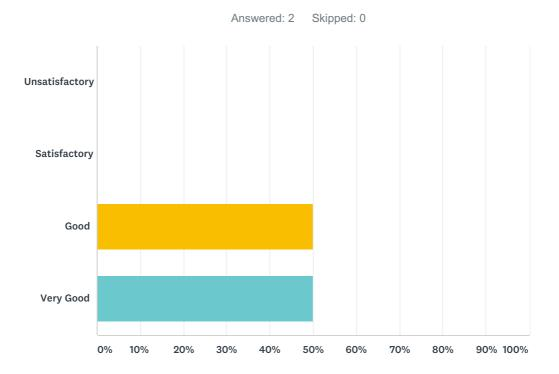
| ANSWER CHOICES | RESPONSES |   |
|----------------|-----------|---|
| Unsatisfactory | 0.00%     | 0 |
| Satisfactory   | 100.00%   | 2 |
| Good           | 0.00%     | 0 |
| Very Good      | 0.00%     | 0 |
| TOTAL          |           | 2 |

# Q6 What was the Relevance of the course in the context of overall program content



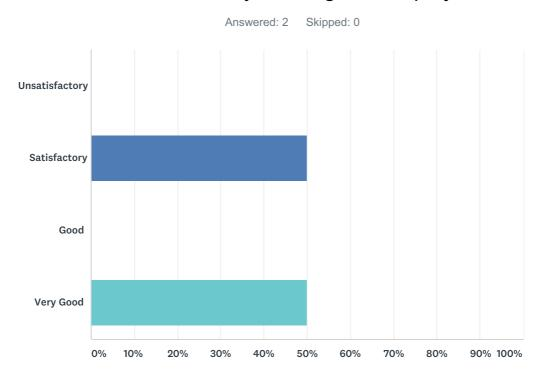
| ANSWER CHOICES | RESPONSES |   |
|----------------|-----------|---|
| Unsatisfactory | 0.00%     | 0 |
| Satisfactory   | 0.00%     | 0 |
| Good           | 50.00%    | 1 |
| Very Good      | 50.00%    | 1 |
| TOTAL          |           | 2 |

#### Q7 What was the Relevance of the course to real life situations?



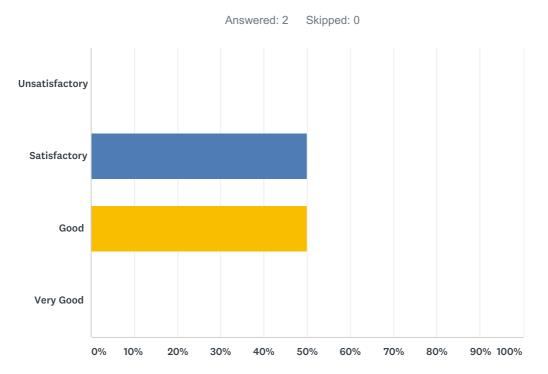
| ANSWER CHOICES | RESPONSES |   |
|----------------|-----------|---|
| Unsatisfactory | 0.00%     | 0 |
| Satisfactory   | 0.00%     | 0 |
| Good           | 50.00%    | 1 |
| Very Good      | 50.00%    | 1 |
| TOTAL          |           | 2 |

## Q8 What was the Quality of assignments/projects/tests?



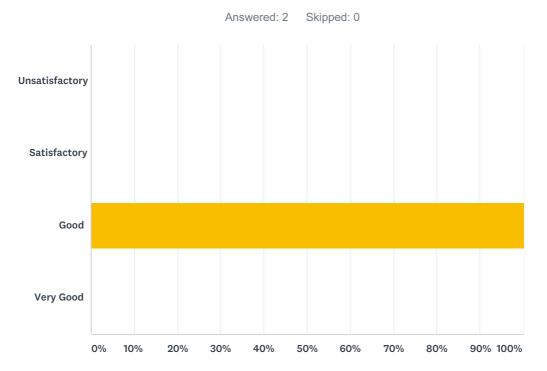
| ANSWER CHOICES | RESPONSES |   |
|----------------|-----------|---|
| Unsatisfactory | 0.00%     | 0 |
| Satisfactory   | 50.00%    | 1 |
| Good           | 0.00%     | 0 |
| Very Good      | 50.00%    | 1 |
| TOTAL          |           | 2 |

## Q9 How would you state the Fairness of evaluation?



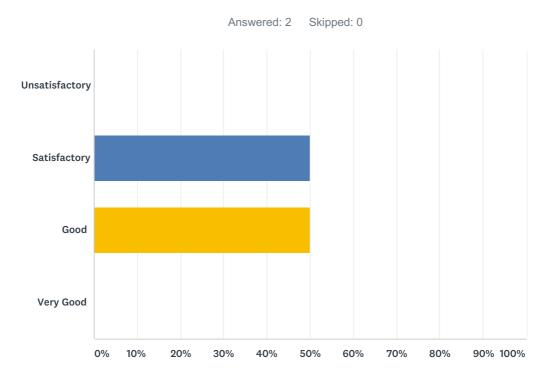
| ANSWER CHOICES | RESPONSES |   |
|----------------|-----------|---|
| Unsatisfactory | 0.00%     | 0 |
| Satisfactory   | 50.00%    | 1 |
| Good           | 50.00%    | 1 |
| Very Good      | 0.00%     | 0 |
| TOTAL          |           | 2 |

## Q10 What is your Overall rating of the course?



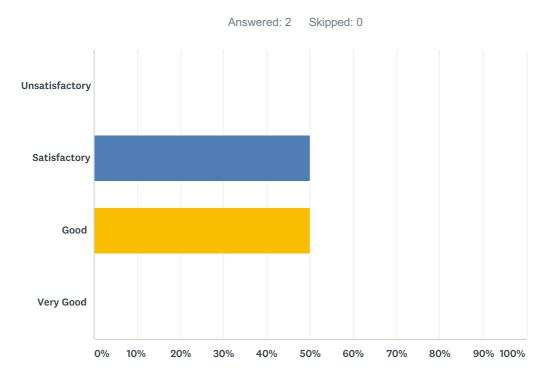
| ANSWER CHOICES | RESPONSES |   |
|----------------|-----------|---|
| Unsatisfactory | 0.00%     | 0 |
| Satisfactory   | 0.00%     | 0 |
| Good           | 100.00%   | 2 |
| Very Good      | 0.00%     | 0 |
| TOTAL          |           | 2 |

## Q11 The Knowledge-base of the teacher (as perceived by the student) is



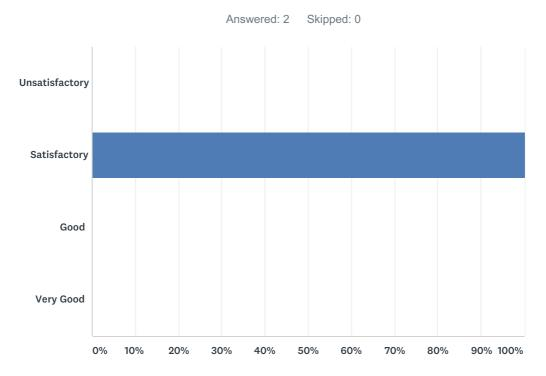
| ANSWER CHOICES | RESPONSES |   |
|----------------|-----------|---|
| Unsatisfactory | 0.00%     | 0 |
| Satisfactory   | 50.00%    | 1 |
| Good           | 50.00%    | 1 |
| Very Good      | 0.00%     | 0 |
| TOTAL          |           | 2 |

#### Q12 The Communication skills of the teacher is



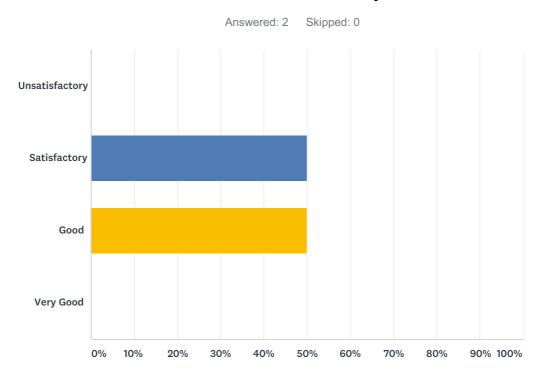
| ANSWER CHOICES | RESPONSES |   |
|----------------|-----------|---|
| Unsatisfactory | 0.00%     | 0 |
| Satisfactory   | 50.00%    | 1 |
| Good           | 50.00%    | 1 |
| Very Good      | 0.00%     | 0 |
| TOTAL          |           | 2 |

## Q13 The Sincerity/Commitment of the teacher is



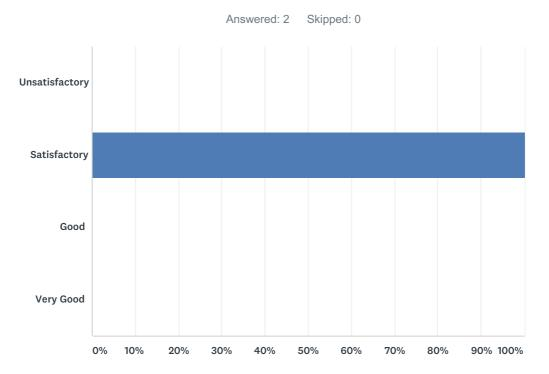
| ANSWER CHOICES | RESPONSES |   |
|----------------|-----------|---|
| Unsatisfactory | 0.00%     | 0 |
| Satisfactory   | 100.00%   | 2 |
| Good           | 0.00%     | 0 |
| Very Good      | 0.00%     | 0 |
| TOTAL          |           | 2 |

#### Q14 The Interest Generated by Teacher is



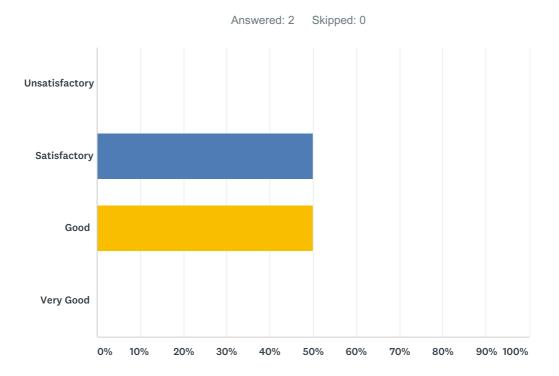
| ANSWER CHOICES | RESPONSES |   |
|----------------|-----------|---|
| Unsatisfactory | 0.00%     | 0 |
| Satisfactory   | 50.00%    | 1 |
| Good           | 50.00%    | 1 |
| Very Good      | 0.00%     | 0 |
| TOTAL          |           | 2 |

# Q15 The Encouragement by the teacher for participation by students during the classes is



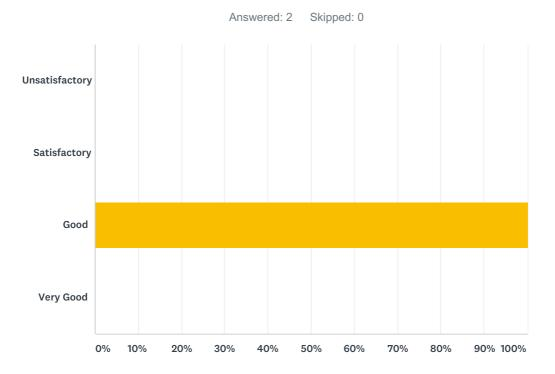
| ANSWER CHOICES | RESPONSES |   |
|----------------|-----------|---|
| Unsatisfactory | 0.00%     | 0 |
| Satisfactory   | 100.00%   | 2 |
| Good           | 0.00%     | 0 |
| Very Good      | 0.00%     | 0 |
| TOTAL          |           | 2 |

# Q16 The Ability to integrate course material with other courses in the programme is



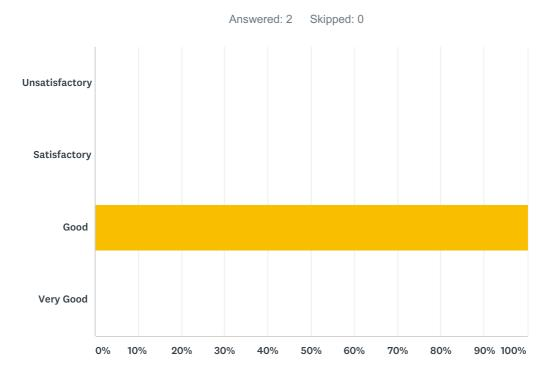
| ANSWER CHOICES | RESPONSES |   |
|----------------|-----------|---|
| Unsatisfactory | 0.00%     | 0 |
| Satisfactory   | 50.00%    | 1 |
| Good           | 50.00%    | 1 |
| Very Good      | 0.00%     | 0 |
| TOTAL          |           | 2 |

# Q17 The Ability to design tests/assignments/examinations, etc. to evaluate students' understanding of the course is



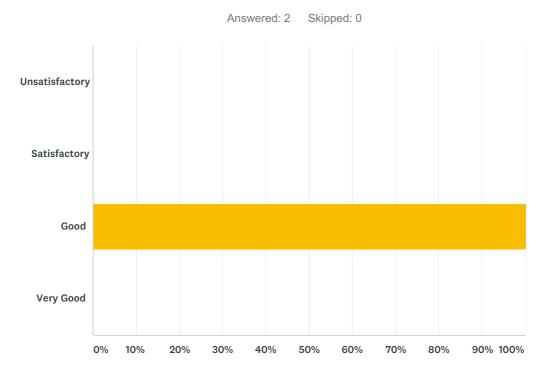
| ANSWER CHOICES | RESPONSES |   |
|----------------|-----------|---|
| Unsatisfactory | 0.00%     | 0 |
| Satisfactory   | 0.00%     | 0 |
| Good           | 100.00%   | 2 |
| Very Good      | 0.00%     | 0 |
| TOTAL          |           | 2 |

#### Q18 The General behaviour and attitude is



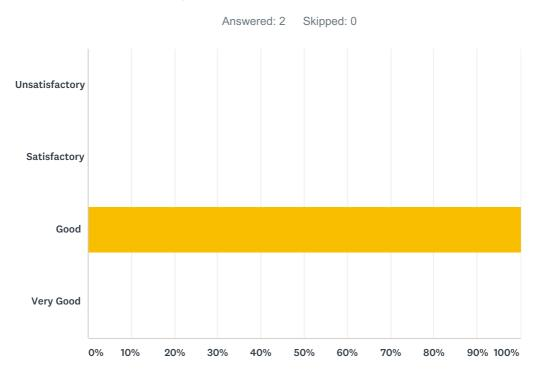
| ANSWER CHOICES | RESPONSES |   |
|----------------|-----------|---|
| Unsatisfactory | 0.00%     | 0 |
| Satisfactory   | 0.00%     | 0 |
| Good           | 100.00%   | 2 |
| Very Good      | 0.00%     | 0 |
| TOTAL          |           | 2 |

## Q19 The Accessibility of the teacher beyond the class hour is



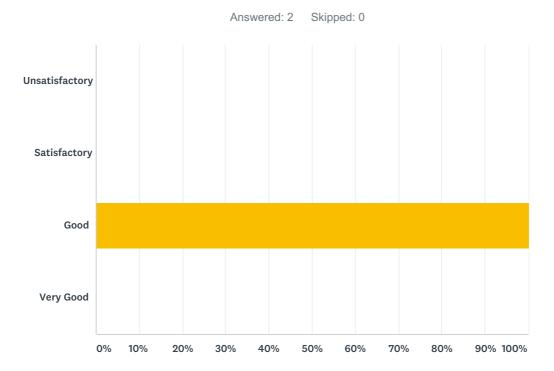
| ANSWER CHOICES | RESPONSES |   |
|----------------|-----------|---|
| Unsatisfactory | 0.00%     | 0 |
| Satisfactory   | 0.00%     | 0 |
| Good           | 100.00%   | 2 |
| Very Good      | 0.00%     | 0 |
| TOTAL          |           | 2 |

#### Q20 The Ability to act as an advisor and mentor is



| ANSWER CHOICES | RESPONSES |   |
|----------------|-----------|---|
| Unsatisfactory | 0.00%     | 0 |
| Satisfactory   | 0.00%     | 0 |
| Good           | 100.00%   | 2 |
| Very Good      | 0.00%     | 0 |
| TOTAL          |           | 2 |

## Q21 The Overall rating is



| ANSWER CHOICES | RESPONSES |   |
|----------------|-----------|---|
| Unsatisfactory | 0.00%     | 0 |
| Satisfactory   | 0.00%     | 0 |
| Good           | 100.00%   | 2 |
| Very Good      | 0.00%     | 0 |
| TOTAL          |           | 2 |