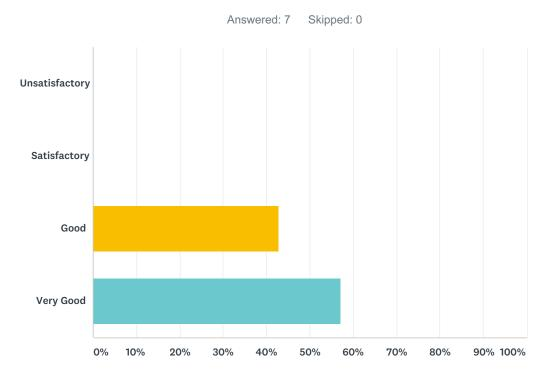
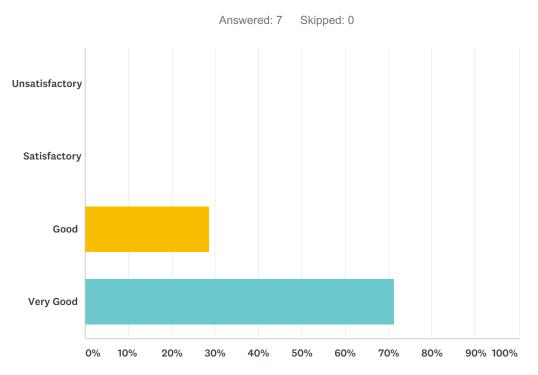
Q1 1. What was Quality of the Academic Content of the course



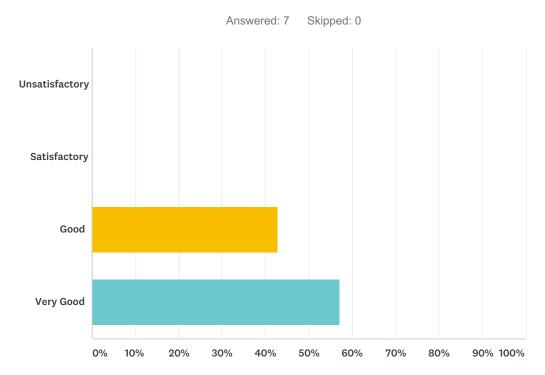
ANSWER CHOICES	RESPONSES	
Unsatisfactory	0.00%	0
Satisfactory	0.00%	0
Good	42.86%	3
Very Good	57.14%	4
TOTAL		7

Q2 What were the Learning Values from this course (in terms of knowledge, concepts, manual skills, analytical ability)?



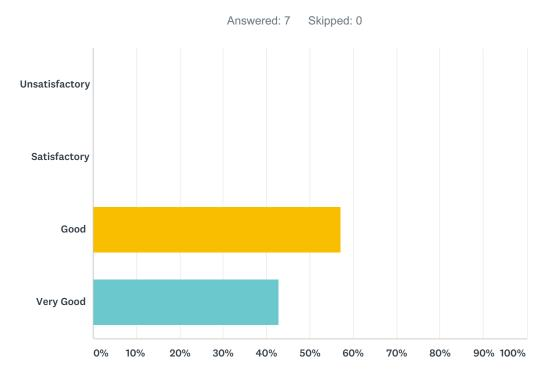
ANSWER CHOICES	RESPONSES	
Unsatisfactory	0.00%	0
Satisfactory	0.00%	0
Good	28.57%	2
Very Good	71.43%	5
TOTAL		7

Q3 What was extent of coverage of the course in the class ?



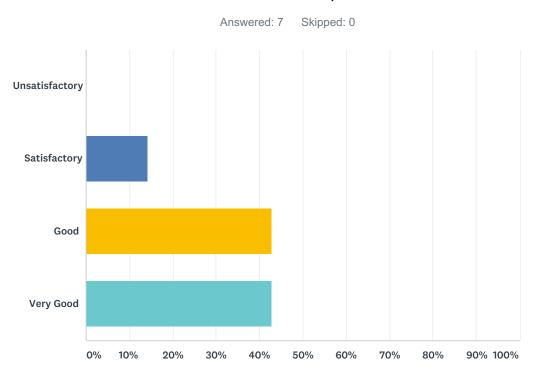
ANSWER CHOICES	RESPONSES	
Unsatisfactory	0.00%	0
Satisfactory	0.00%	0
Good	42.86%	3
Very Good	57.14%	4
TOTAL		7

Q4 What was the Availability and access to relevant library resources ?



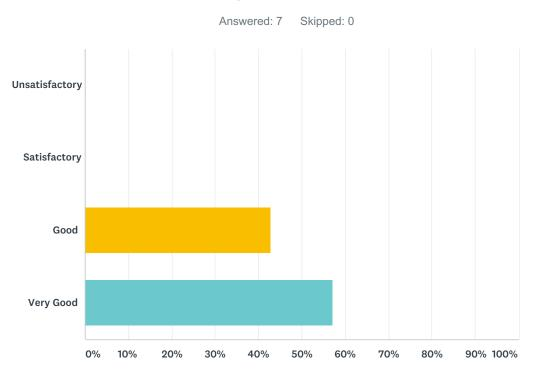
ANSWER CHOICES	RESPONSES	
Unsatisfactory	0.00%	0
Satisfactory	0.00%	0
Good	57.14%	4
Very Good	42.86%	3
TOTAL		7

Q5 What was the Availability and access to IT resources (lab, software, Internet, etc.)?



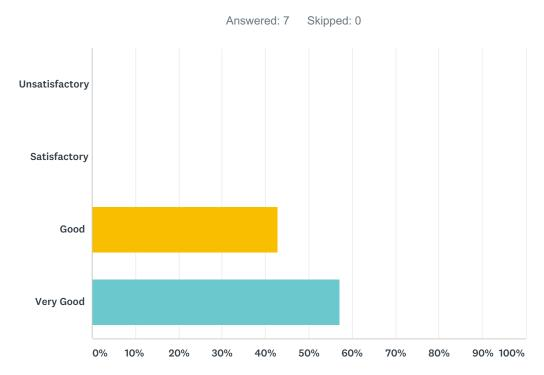
ANSWER CHOICES	RESPONSES	
Unsatisfactory	0.00%	0
Satisfactory	14.29%	1
Good	42.86%	3
Very Good	42.86%	3
TOTAL		7

Q6 What was the Relevance of the course in the context of overall program content



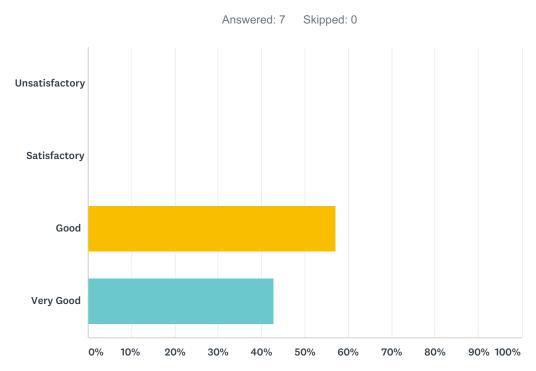
ANSWER CHOICES	RESPONSES	
Unsatisfactory	0.00%	0
Satisfactory	0.00%	0
Good	42.86%	3
Very Good	57.14%	4
TOTAL		7

Q7 What was the Relevance of the course to real life situations ?

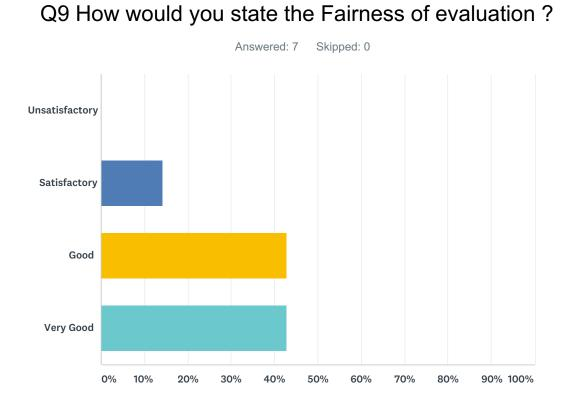


ANSWER CHOICES	RESPONSES	
Unsatisfactory	0.00%	0
Satisfactory	0.00%	0
Good	42.86%	3
Very Good	57.14%	4
TOTAL		7

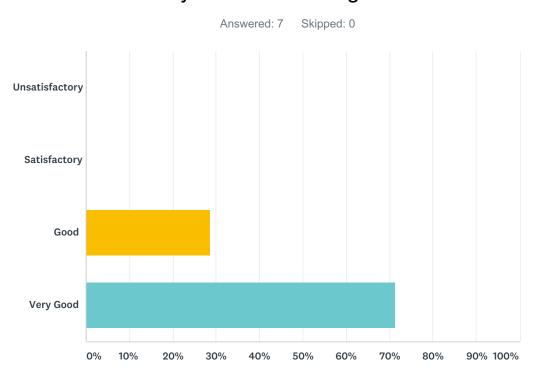
Q8 What was the Quality of assignments/projects/tests ?



ANSWER CHOICES	RESPONSES	
Unsatisfactory	0.00%	0
Satisfactory	0.00%	0
Good	57.14%	4
Very Good	42.86%	3
TOTAL		7



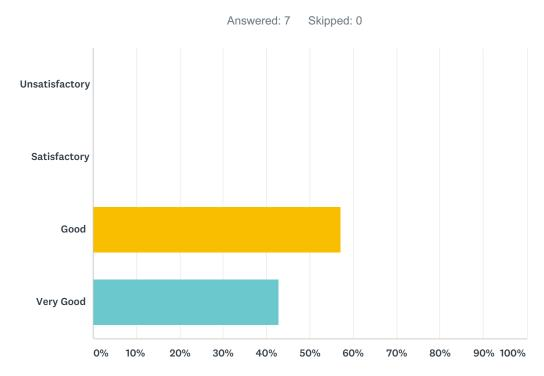
ANSWER CHOICES	RESPONSES	
Unsatisfactory	0.00%	0
Satisfactory	14.29%	1
Good	42.86%	3
Very Good	42.86%	3
TOTAL		7



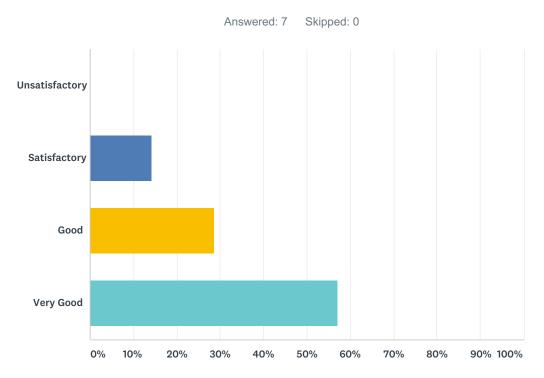
ANSWER CHOICES	RESPONSES	
Unsatisfactory	0.00%	0
Satisfactory	0.00%	0
Good	28.57%	2
Very Good	71.43%	5
TOTAL		7

Q10 What is your Overall rating of the course ?

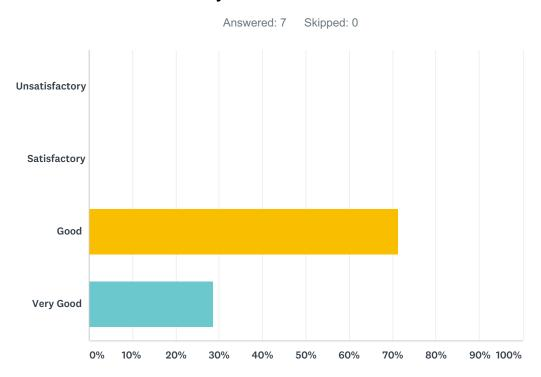
Q11 The Knowledge-base of the teacher (as perceived by the student) is



ANSWER CHOICES	RESPONSES	
Unsatisfactory	0.00%	0
Satisfactory	0.00%	0
Good	57.14%	4
Very Good	42.86%	3
TOTAL		7

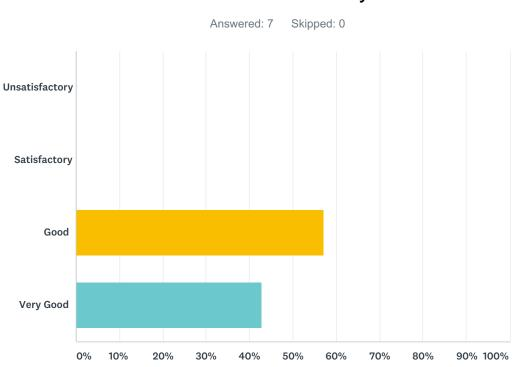


ANSWER CHOICES	RESPONSES	
Unsatisfactory	0.00%	0
Satisfactory	14.29%	1
Good	28.57%	2
Very Good	57.14%	4
TOTAL		7



ANSWER CHOICES	RESPONSES	
Unsatisfactory	0.00%	0
Satisfactory	0.00%	0
Good	71.43%	5
Very Good	28.57%	2
TOTAL		7

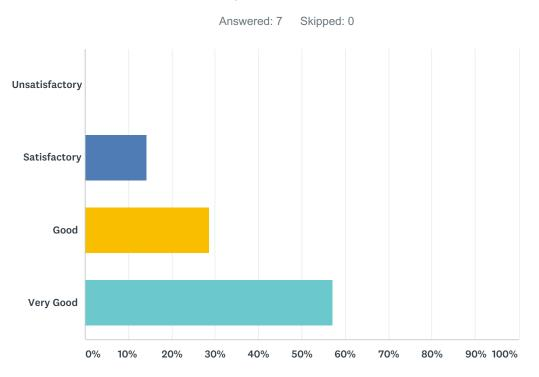
Q13 The Sincerity/Commitment of the teacher is



ANSWER CHOICES	RESPONSES	
Unsatisfactory	0.00%	0
Satisfactory	0.00%	0
Good	57.14%	4
Very Good	42.86%	3
TOTAL		7

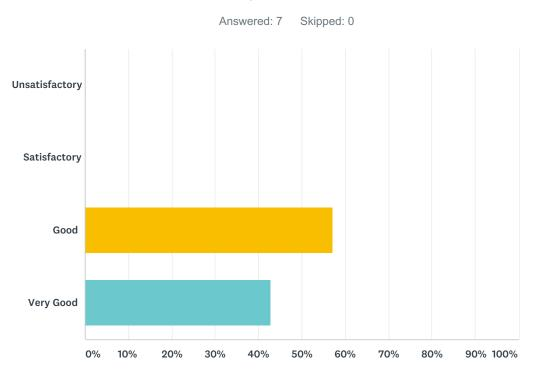
Q14 The Interest Generated by Teacher is

Q15 The Encouragement by the teacher for participation by students during the classes is



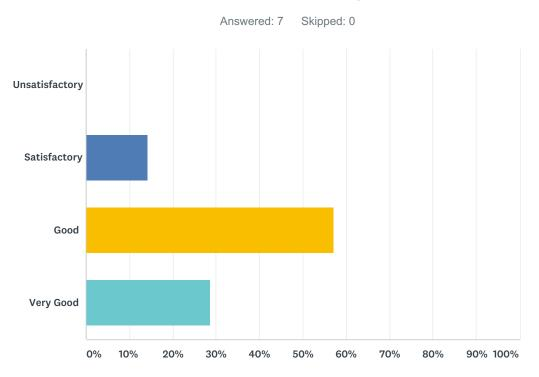
ANSWER CHOICES	RESPONSES	
Unsatisfactory	0.00%	0
Satisfactory	14.29%	1
Good	28.57%	2
Very Good	57.14%	4
TOTAL		7

Q16 The Ability to integrate course material with other courses in the programme is

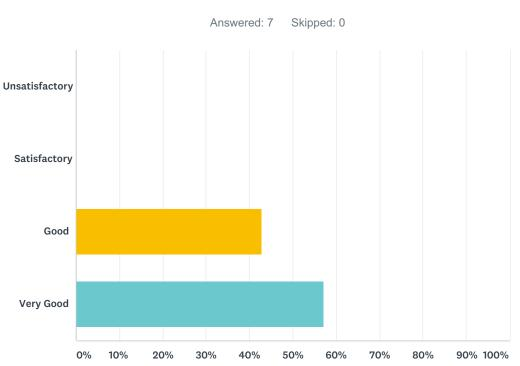


ANSWER CHOICES	RESPONSES	
Unsatisfactory	0.00%	0
Satisfactory	0.00%	0
Good	57.14%	4
Very Good	42.86%	3
TOTAL		7

Q17 The Ability to design tests/assignments/examinations, etc. to evaluate students' understanding of the course is



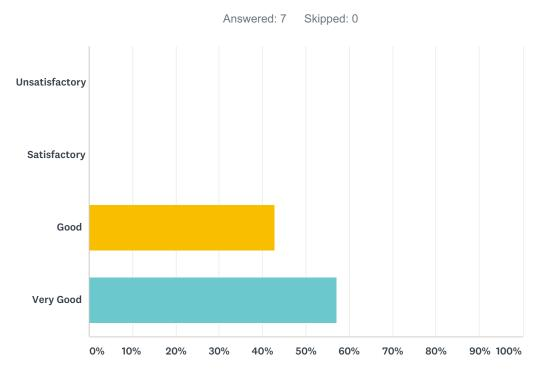
ANSWER CHOICES	RESPONSES	
Unsatisfactory	0.00%	0
Satisfactory	14.29%	1
Good	57.14%	4
Very Good	28.57%	2
TOTAL		7



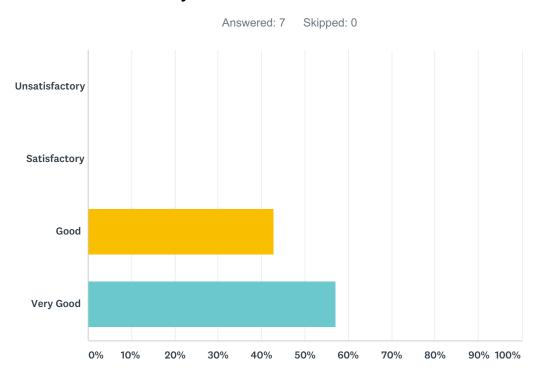
ANSWER CHOICES RESPONSES 0.00% 0 Unsatisfactory 0.00% 0 Satisfactory 42.86% 3 Good 57.14% 4 Very Good TOTAL 7

Q18 The General behaviour and attitude is

Q19 The Accessibility of the teacher beyond the class hour is



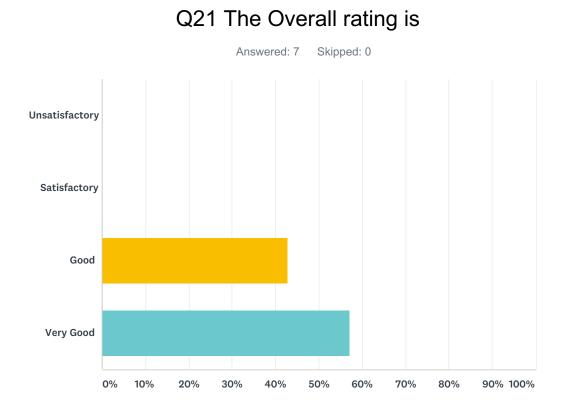
ANSWER CHOICES	RESPONSES	
Unsatisfactory	0.00%	0
Satisfactory	0.00%	0
Good	42.86%	3
Very Good	57.14%	4
TOTAL		7



ANSWER CHOICES	RESPONSES	
Unsatisfactory	0.00%	0
Satisfactory	0.00%	0
Good	42.86%	3
Very Good	57.14%	4
TOTAL		7

Q20 The Ability to act as an advisor and mentor is

Goa University MA/MBA/MCom/MCA/MSc online survey form: 2018-19: ICC 402 - Laboratory Course in Inorganic Chemistry



ANSWER CHOICES	RESPONSES	
Unsatisfactory	0.00%	0
Satisfactory	0.00%	0
Good	42.86%	3
Very Good	57.14%	4
TOTAL		7

21/21