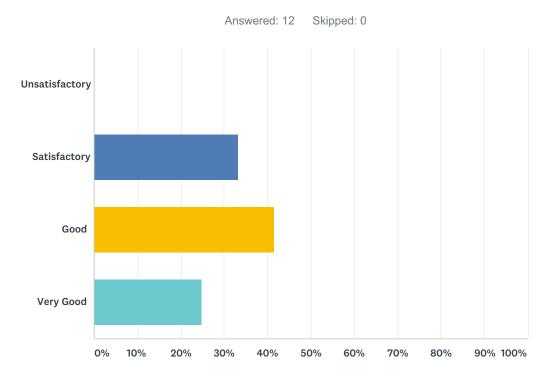
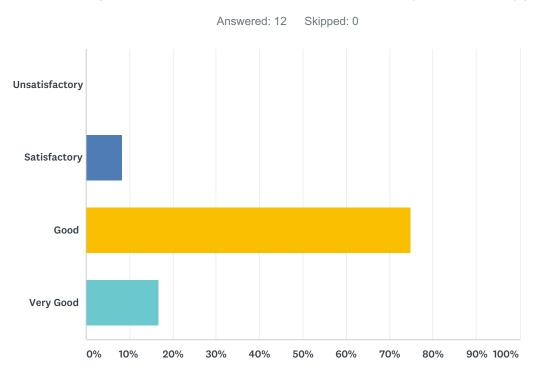
Q1 1. What was Quality of the Academic Content of the course



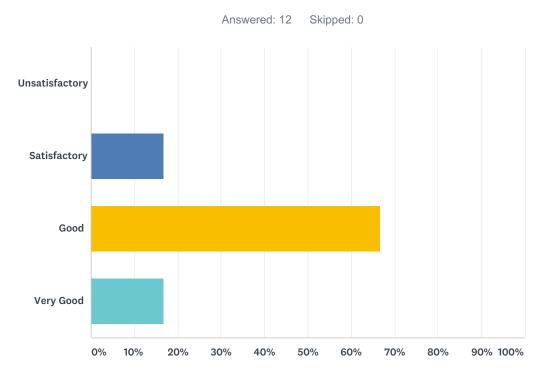
ANSWER CHOICES	RESPONSES	
Unsatisfactory	0.00%	0
Satisfactory	33.33%	4
Good	41.67%	5
Very Good	25.00%	3
TOTAL		12

Q2 What were the Learning Values from this course (in terms of knowledge, concepts, manual skills, analytical ability)?



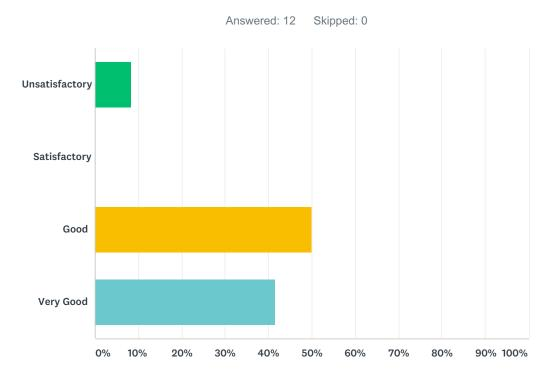
ANSWER CHOICES	RESPONSES	
Unsatisfactory	0.00%	0
Satisfactory	8.33%	1
Good	75.00%	9
Very Good	16.67%	2
TOTAL		12

Q3 What was extent of coverage of the course in the class ?



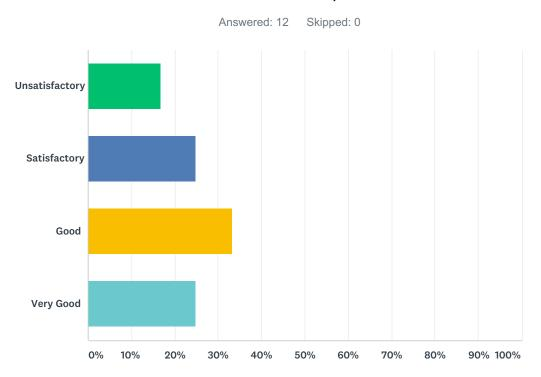
ANSWER CHOICES	RESPONSES	
Unsatisfactory	0.00%	0
Satisfactory	16.67%	2
Good	66.67%	8
Very Good	16.67%	2
TOTAL		12

Q4 What was the Availability and access to relevant library resources ?



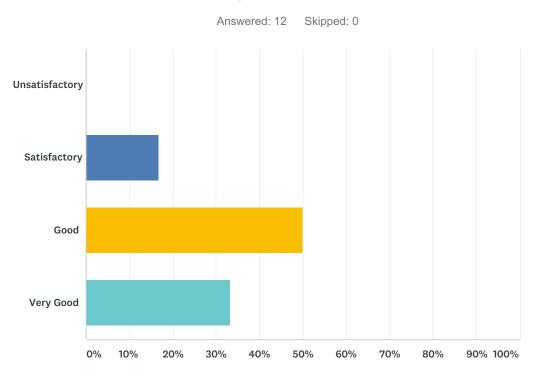
ANSWER CHOICES	RESPONSES	
Unsatisfactory	8.33%	1
Satisfactory	0.00%	0
Good	50.00%	6
Very Good	41.67%	5
TOTAL		12

Q5 What was the Availability and access to IT resources (lab, software, Internet, etc.)?



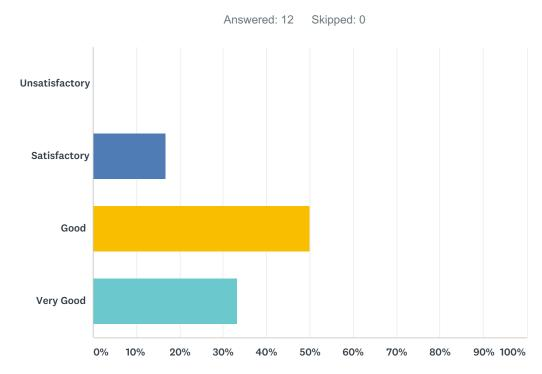
ANSWER CHOICES	RESPONSES	
Unsatisfactory	16.67%	2
Satisfactory	25.00%	3
Good	33.33%	4
Very Good	25.00%	3
TOTAL	1	2

Q6 What was the Relevance of the course in the context of overall program content



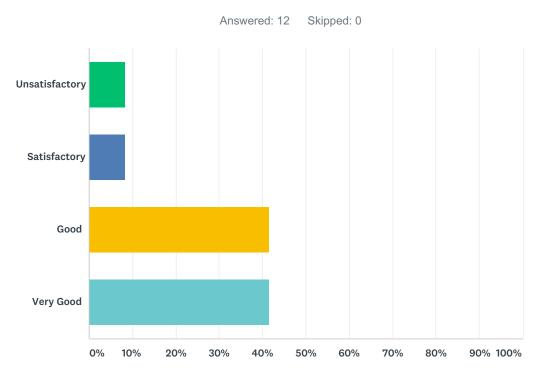
ANSWER CHOICES	RESPONSES	
Unsatisfactory	0.00%	0
Satisfactory	16.67%	2
Good	50.00%	6
Very Good	33.33%	4
TOTAL		12

Q7 What was the Relevance of the course to real life situations ?

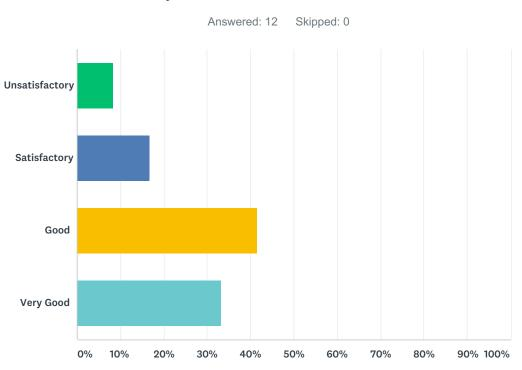


ANSWER CHOICES	RESPONSES	
Unsatisfactory	0.00%	0
Satisfactory	16.67%	2
Good	50.00%	6
Very Good	33.33%	4
TOTAL		12

Q8 What was the Quality of assignments/projects/tests ?

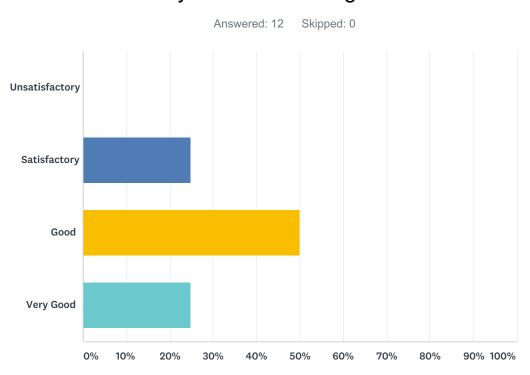


ANSWER CHOICES	RESPONSES	
Unsatisfactory	8.33%	1
Satisfactory	8.33%	1
Good	41.67%	5
Very Good	41.67%	5
TOTAL		12



ANSWER CHOICES	RESPONSES	
Unsatisfactory	8.33%	1
Satisfactory	16.67%	2
Good	41.67%	5
Very Good	33.33%	4
TOTAL		12

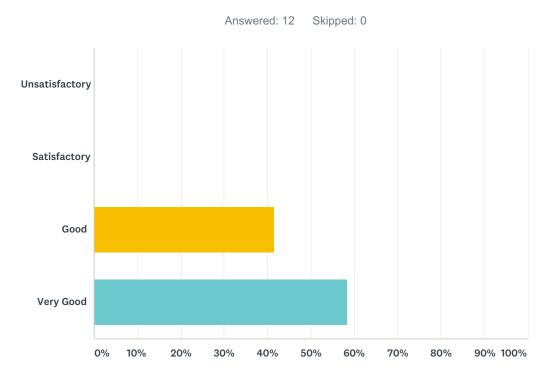
Q9 How would you state the Fairness of evaluation ?



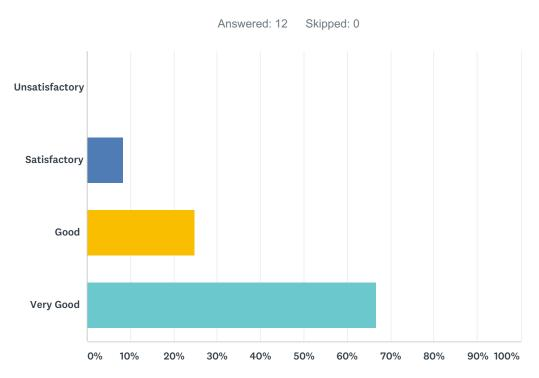
ANSWER CHOICES	RESPONSES	
Unsatisfactory	0.00%	0
Satisfactory	25.00%	3
Good	50.00%	6
Very Good	25.00%	3
TOTAL	1	2

Q10 What is your Overall rating of the course ?

Q11 The Knowledge-base of the teacher (as perceived by the student) is

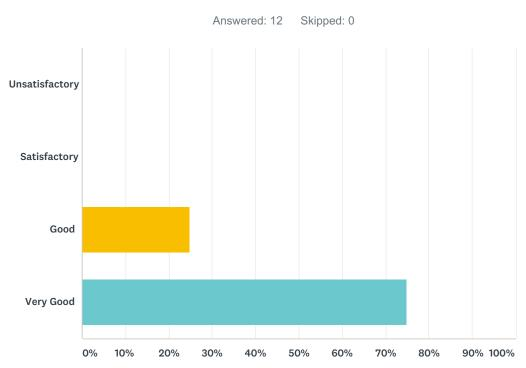


ANSWER CHOICES	RESPONSES	
Unsatisfactory	0.00%	0
Satisfactory	0.00%	0
Good	41.67%	5
Very Good	58.33%	7
TOTAL		12

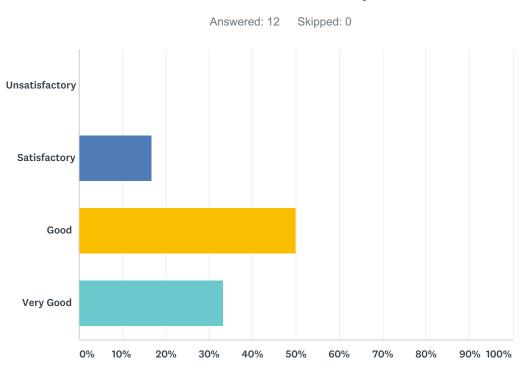


ANSWER CHOICES	RESPONSES	
Unsatisfactory	0.00%	0
Satisfactory	8.33%	1
Good	25.00%	3
Very Good	66.67%	8
TOTAL		12

Q12 The Communication skills of the teacher is



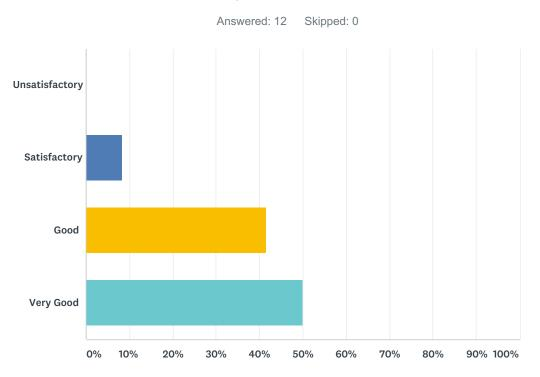
ANSWER CHOICES	RESPONSES	
Unsatisfactory	0.00%	0
Satisfactory	0.00%	0
Good	25.00%	3
Very Good	75.00%	9
TOTAL		12



ANSWER CHOICES	RESPONSES	
Unsatisfactory	0.00%	С
Satisfactory	16.67% 2	2
Good	50.00%	6
Very Good	33.33%	4
TOTAL	12	2

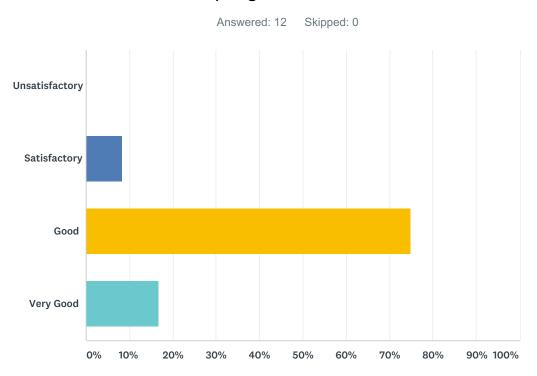
Q14 The Interest Generated by Teacher is

Q15 The Encouragement by the teacher for participation by students during the classes is



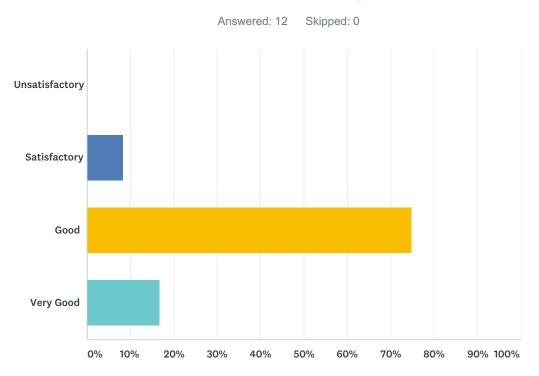
ANSWER CHOICES	RESPONSES
Unsatisfactory	0.00% 0
Satisfactory	8.33% 1
Good	41.67% 5
Very Good	50.00% 6
TOTAL	12

Q16 The Ability to integrate course material with other courses in the programme is

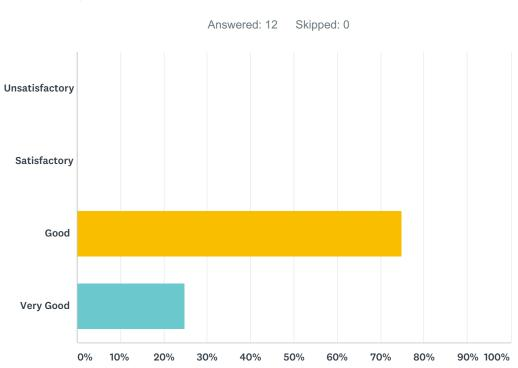


ANSWER CHOICES	RESPONSES	
Unsatisfactory	0.00%	0
Satisfactory	8.33%	1
Good	75.00%	9
Very Good	16.67%	2
TOTAL		12

Q17 The Ability to design tests/assignments/examinations, etc. to evaluate students' understanding of the course is



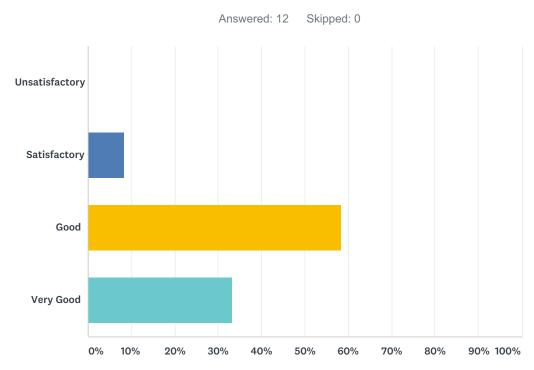
ANSWER CHOICES	RESPONSES	
Unsatisfactory	0.00%	0
Satisfactory	8.33%	1
Good	75.00%	9
Very Good	16.67%	2
TOTAL		12



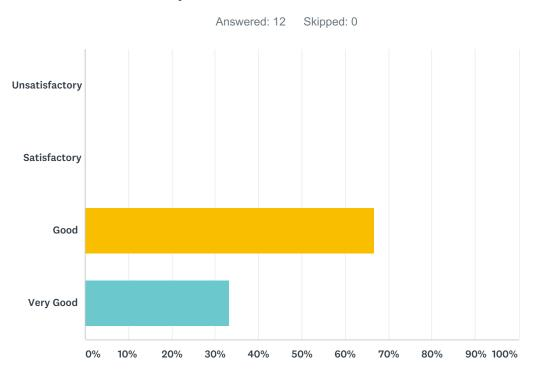
ANSWER CHOICES	RESPONSES	
Unsatisfactory	0.00%	0
Satisfactory	0.00%	0
Good	75.00%	9
Very Good	25.00%	3
TOTAL		12

Q18 The General behaviour and attitude is

Q19 The Accessibility of the teacher beyond the class hour is

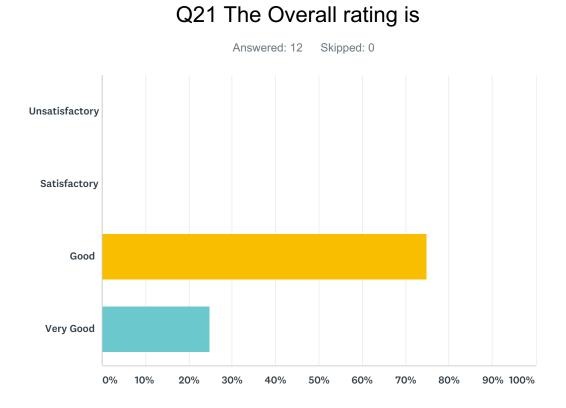


ANSWER CHOICES	RESPONSES	
Unsatisfactory	0.00%	0
Satisfactory	8.33%	1
Good	58.33%	7
Very Good	33.33%	4
TOTAL		12



ANSWER CHOICES	RESPONSES	
Unsatisfactory	0.00%	0
Satisfactory	0.00%	0
Good	66.67%	8
Very Good	33.33%	4
TOTAL		12

Q20 The Ability to act as an advisor and mentor is



ANSWER CHOICES	RESPONSES	
Unsatisfactory	0.00%	0
Satisfactory	0.00%	0
Good	75.00%	9
Very Good	25.00%	3
TOTAL		12