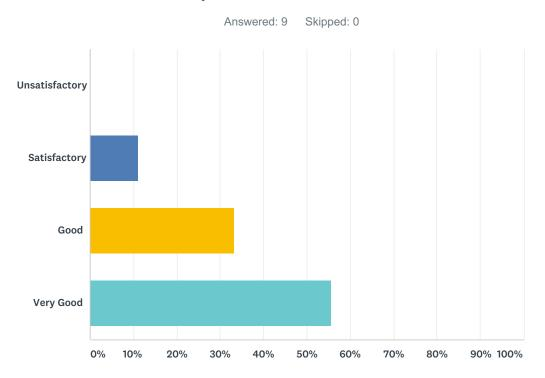
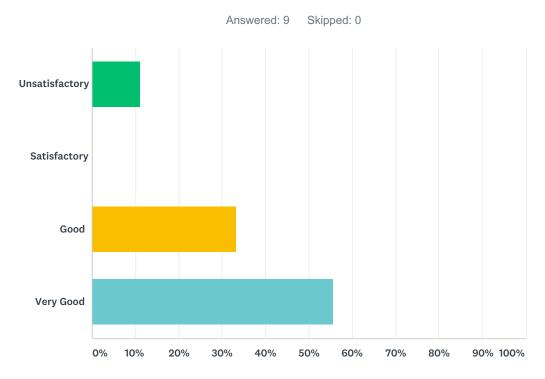
Q1 1. What was Quality of the Academic Content of the course



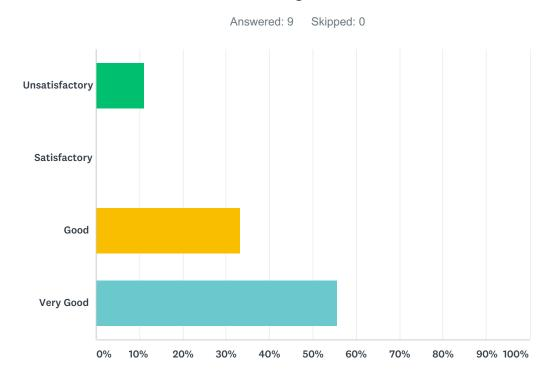
ANSWER CHOICES	RESPONSES	
Unsatisfactory	0.00%	0
Satisfactory	11.11%	1
Good	33.33%	3
Very Good	55.56%	5
TOTAL		9

Q2 What were the Learning Values from this course (in terms of knowledge, concepts, manual skills, analytical ability)?



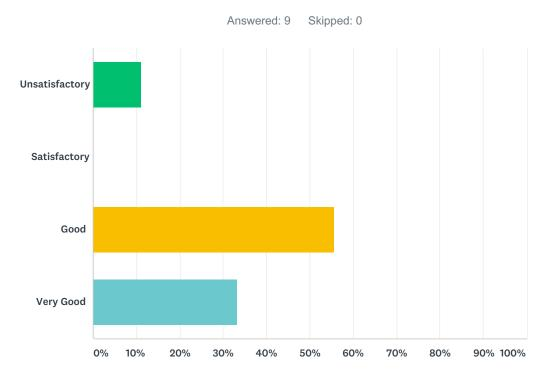
ANSWER CHOICES	RESPONSES	
Unsatisfactory	11.11%	1
Satisfactory	0.00%	0
Good	33.33%	3
Very Good	55.56%	5
TOTAL		9

Q3 What was extent of coverage of the course in the class?



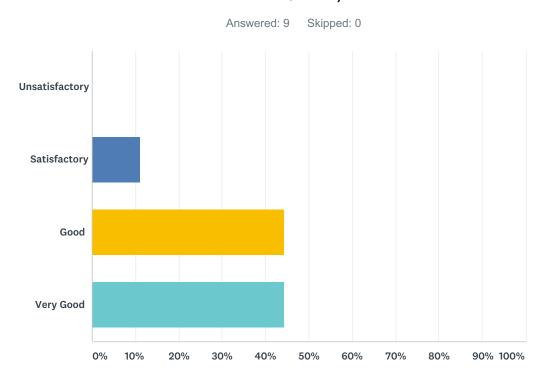
ANSWER CHOICES	RESPONSES	
Unsatisfactory	11.11%	1
Satisfactory	0.00%	0
Good	33.33%	3
Very Good	55.56%	5
TOTAL		9

Q4 What was the Availability and access to relevant library resources?



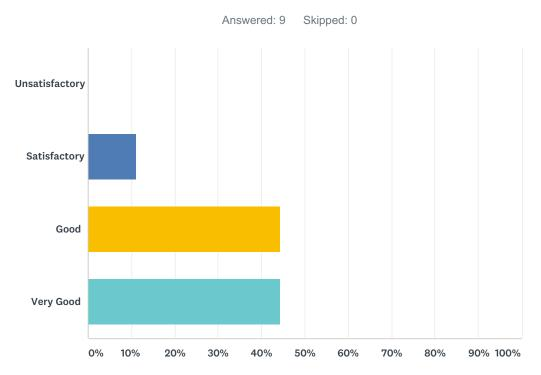
ANSWER CHOICES	RESPONSES	
Unsatisfactory	11.11%	1
Satisfactory	0.00%	0
Good	55.56%	5
Very Good	33.33%	3
TOTAL		9

Q5 What was the Availability and access to IT resources (lab, software, Internet, etc.) ?



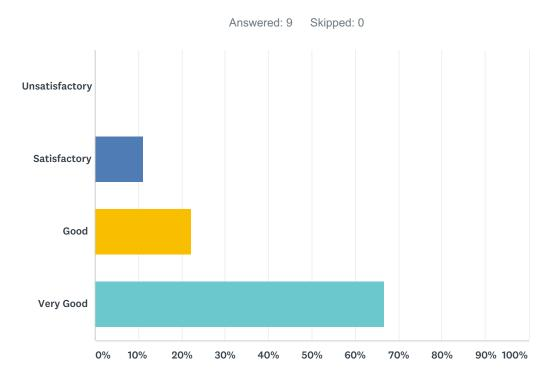
ANSWER CHOICES	RESPONSES	
Unsatisfactory	0.00%	0
Satisfactory	11.11%	1
Good	44.44%	4
Very Good	44.44%	4
TOTAL		9

Q6 What was the Relevance of the course in the context of overall program content



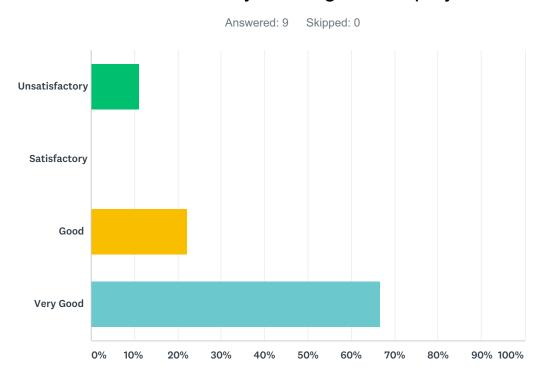
ANSWER CHOICES	RESPONSES	
Unsatisfactory	0.00%	0
Satisfactory	11.11%	1
Good	44.44%	4
Very Good	44.44%	4
TOTAL		9

Q7 What was the Relevance of the course to real life situations?



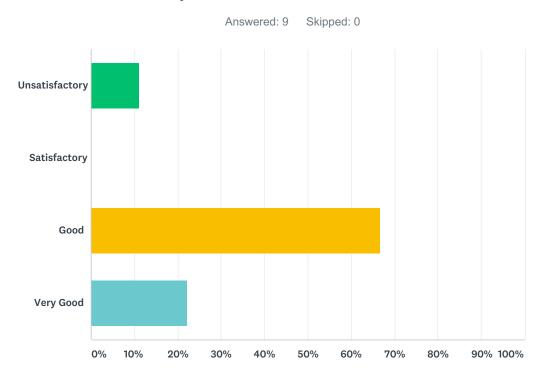
ANSWER CHOICES	RESPONSES	
Unsatisfactory	0.00%	0
Satisfactory	11.11%	1
Good	22.22%	2
Very Good	66.67%	6
TOTAL		9

Q8 What was the Quality of assignments/projects/tests?



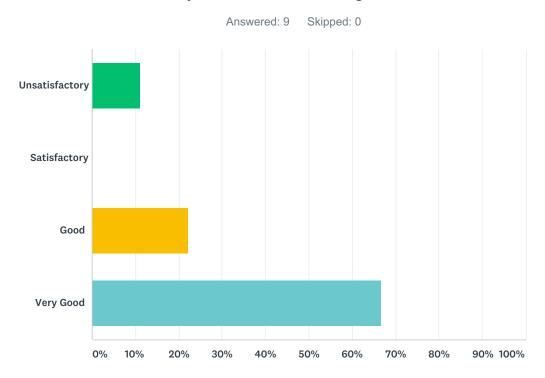
ANSWER CHOICES	RESPONSES	
Unsatisfactory	11.11%	1
Satisfactory	0.00%	0
Good	22.22%	2
Very Good	66.67%	6
TOTAL		9

Q9 How would you state the Fairness of evaluation?



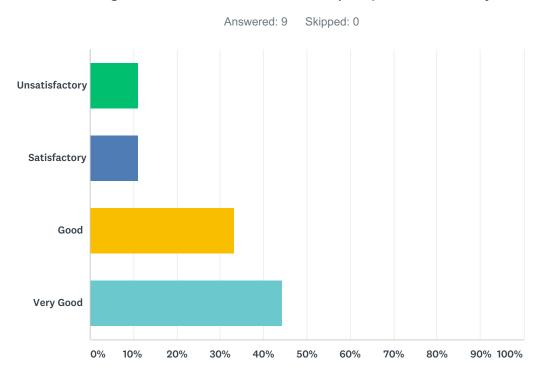
ANSWER CHOICES	RESPONSES	
Unsatisfactory	11.11%	1
Satisfactory	0.00%	0
Good	66.67%	6
Very Good	22.22%	2
TOTAL		9

Q10 What is your Overall rating of the course?



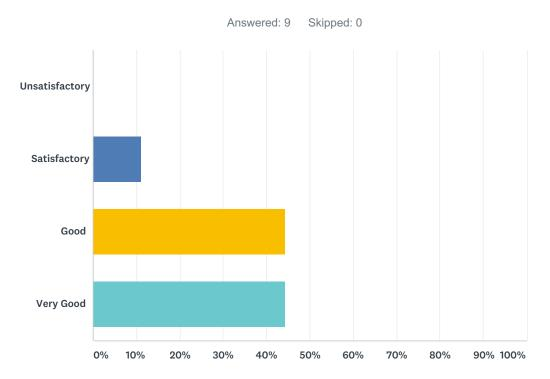
ANSWER CHOICES	RESPONSES	
Unsatisfactory	11.11%	1
Satisfactory	0.00%	0
Good	22.22%	2
Very Good	66.67%	6
TOTAL		9

Q11 The Knowledge-base of the teacher (as perceived by the student) is



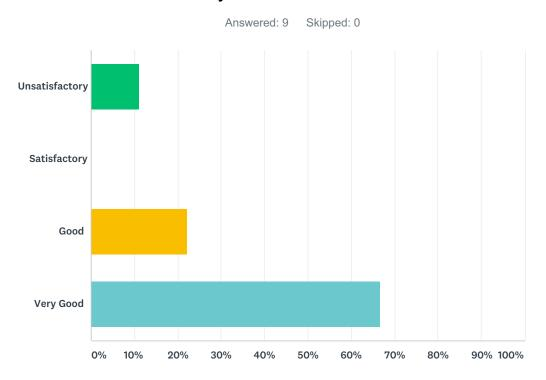
ANSWER CHOICES	RESPONSES	
Unsatisfactory	11.11%	1
Satisfactory	11.11%	1
Good	33.33%	3
Very Good	44.44%	4
TOTAL		9

Q12 The Communication skills of the teacher is



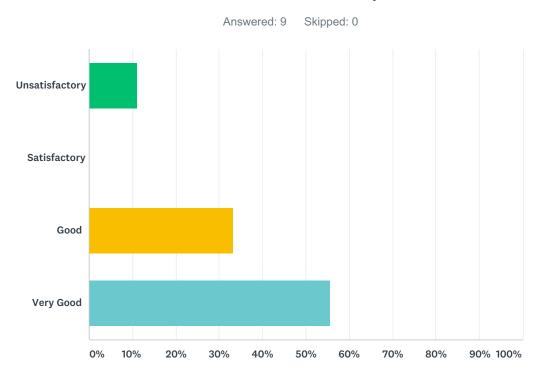
ANSWER CHOICES	RESPONSES	
Unsatisfactory	0.00%	0
Satisfactory	11.11%	1
Good	44.44%	4
Very Good	44.44%	4
TOTAL		9

Q13 The Sincerity/Commitment of the teacher is



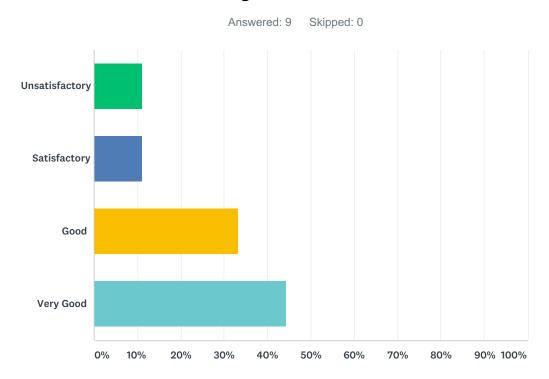
ANSWER CHOICES	RESPONSES	
Unsatisfactory	11.11%	1
Satisfactory	0.00%	0
Good	22.22%	2
Very Good	66.67%	6
TOTAL		9

Q14 The Interest Generated by Teacher is



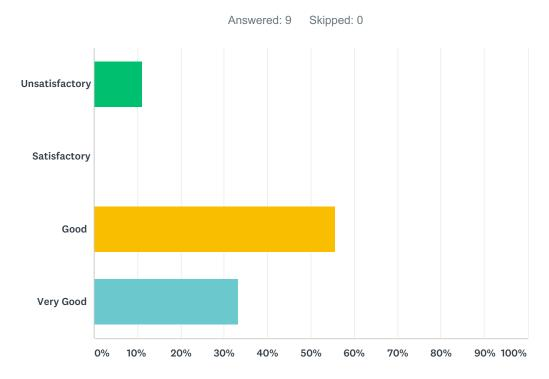
ANSWER CHOICES	RESPONSES	
Unsatisfactory	11.11%	1
Satisfactory	0.00%	0
Good	33.33%	3
Very Good	55.56%	5
TOTAL		9

Q15 The Encouragement by the teacher for participation by students during the classes is



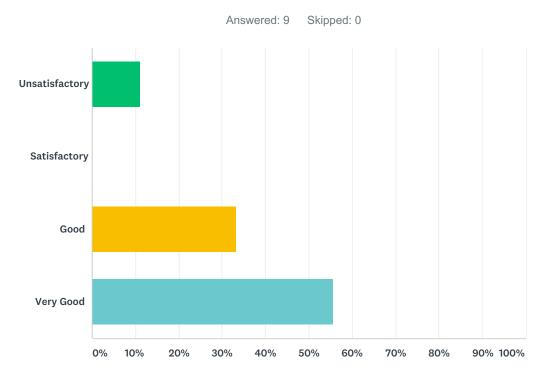
ANSWER CHOICES	RESPONSES	
Unsatisfactory	11.11%	1
Satisfactory	11.11%	1
Good	33.33%	3
Very Good	44.44%	4
TOTAL		9

Q16 The Ability to integrate course material with other courses in the programme is



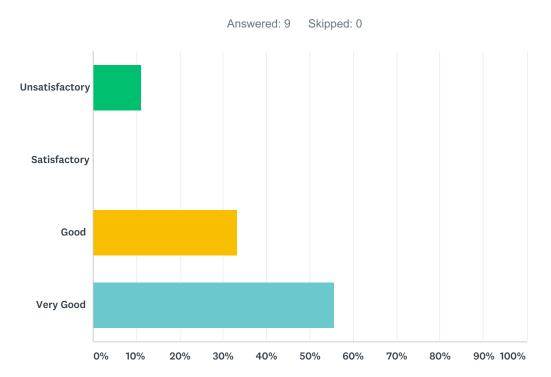
ANSWER CHOICES	RESPONSES	
Unsatisfactory	11.11%	1
Satisfactory	0.00%	0
Good	55.56%	5
Very Good	33.33%	3
TOTAL		9

Q17 The Ability to design tests/assignments/examinations, etc. to evaluate students' understanding of the course is



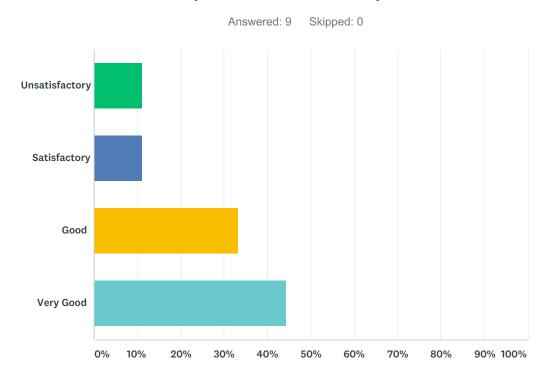
ANSWER CHOICES	RESPONSES	
Unsatisfactory	11.11%	1
Satisfactory	0.00%	0
Good	33.33%	3
Very Good	55.56%	5
TOTAL		9

Q18 The General behaviour and attitude is



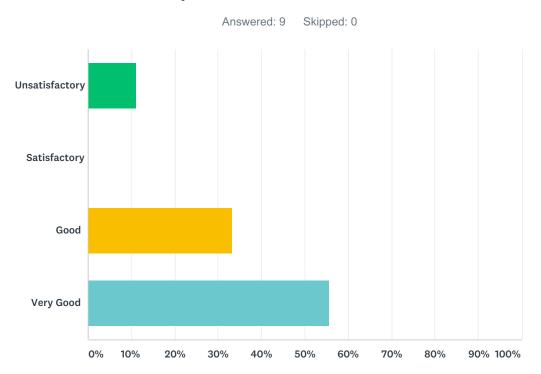
ANSWER CHOICES	RESPONSES	
Unsatisfactory	11.11%	1
Satisfactory	0.00%	0
Good	33.33%	3
Very Good	55.56%	5
TOTAL		9

Q19 The Accessibility of the teacher beyond the class hour is



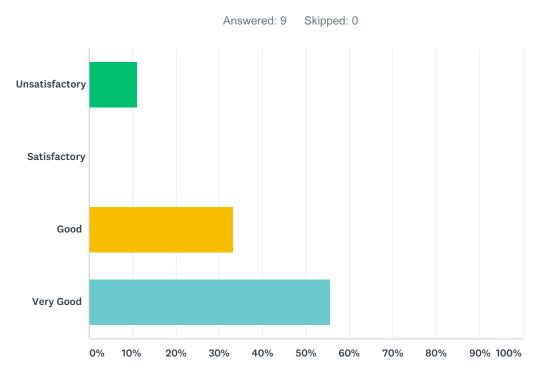
ANSWER CHOICES	RESPONSES	
Unsatisfactory	11.11%	1
Satisfactory	11.11%	1
Good	33.33%	3
Very Good	44.44%	4
TOTAL		9

Q20 The Ability to act as an advisor and mentor is



ANSWER CHOICES	RESPONSES	
Unsatisfactory	11.11%	1
Satisfactory	0.00%	0
Good	33.33%	3
Very Good	55.56%	5
TOTAL		9

Q21 The Overall rating is



ANSWER CHOICES	RESPONSES	
Unsatisfactory	11.11%	1
Satisfactory	0.00%	0
Good	33.33%	3
Very Good	55.56%	5
TOTAL		9