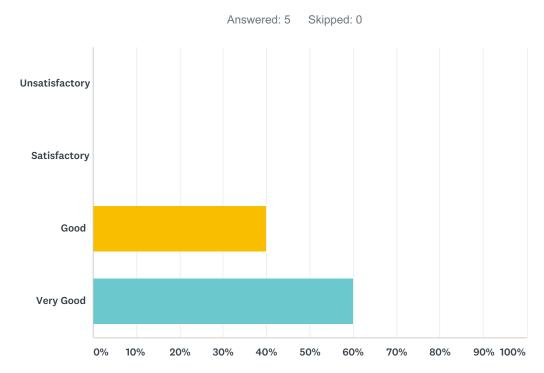
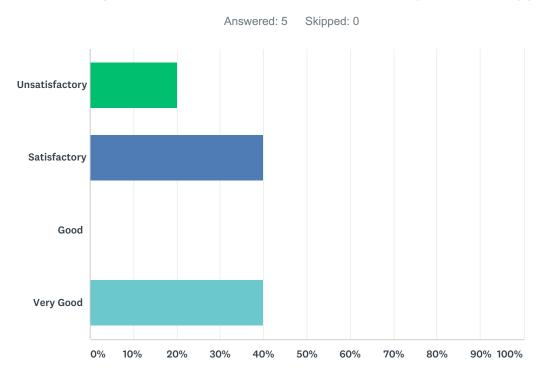
Q1 1. What was Quality of the Academic Content of the course



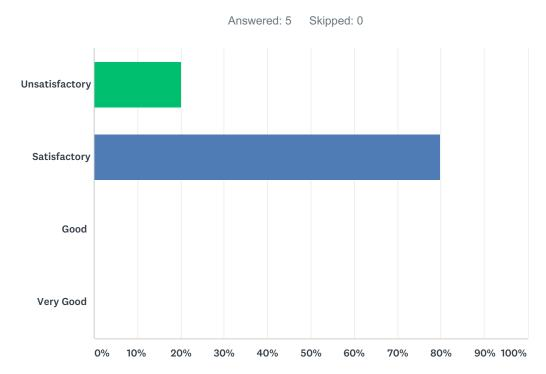
ANSWER CHOICES	RESPONSES	
Unsatisfactory	0.00%	0
Satisfactory	0.00%	0
Good	40.00%	2
Very Good	60.00%	3
TOTAL		5

Q2 What were the Learning Values from this course (in terms of knowledge, concepts, manual skills, analytical ability)?



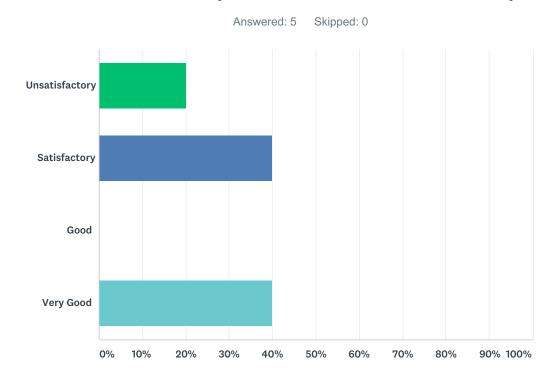
ANSWER CHOICES	RESPONSES	
Unsatisfactory	20.00%	1
Satisfactory	40.00%	2
Good	0.00%	0
Very Good	40.00%	2
TOTAL		5

Q3 What was extent of coverage of the course in the class ?



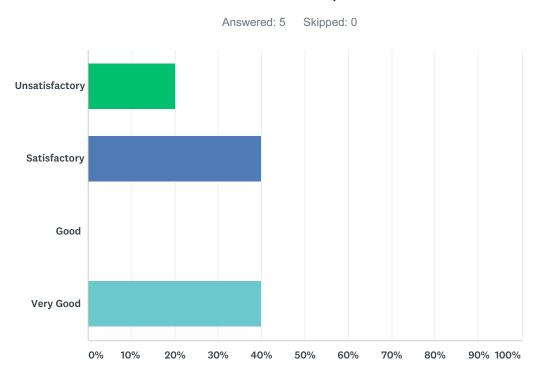
ANSWER CHOICES	RESPONSES	
Unsatisfactory	20.00%	1
Satisfactory	80.00%	4
Good	0.00%	0
Very Good	0.00%	0
TOTAL		5

Q4 What was the Availability and access to relevant library resources ?



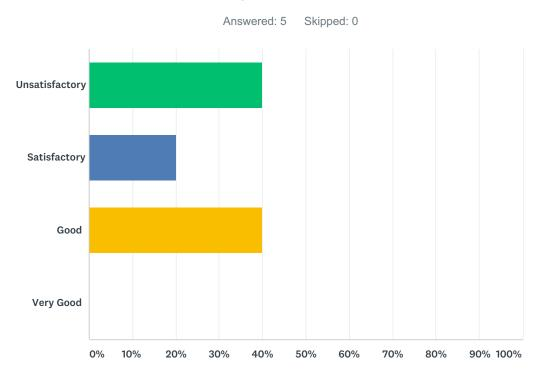
ANSWER CHOICES	RESPONSES	
Unsatisfactory	20.00%	1
Satisfactory	40.00%	2
Good	0.00%	0
Very Good	40.00%	2
TOTAL		5

Q5 What was the Availability and access to IT resources (lab, software, Internet, etc.)?



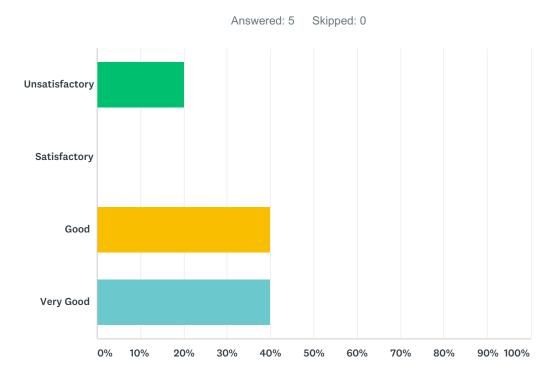
ANSWER CHOICES	RESPONSES	
Unsatisfactory	20.00%	1
Satisfactory	40.00%	2
Good	0.00%	0
Very Good	40.00%	2
TOTAL		5

Q6 What was the Relevance of the course in the context of overall program content



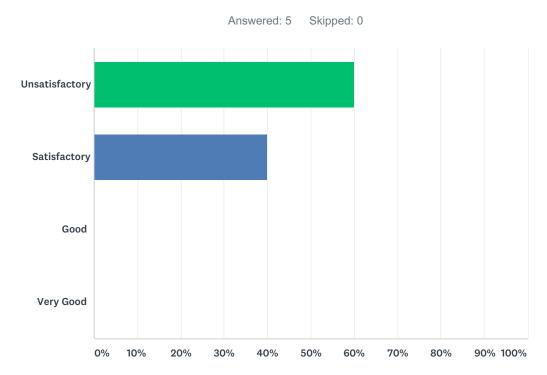
ANSWER CHOICES	RESPONSES	
Unsatisfactory	40.00%	2
Satisfactory	20.00%	1
Good	40.00%	2
Very Good	0.00%	0
TOTAL		5

Q7 What was the Relevance of the course to real life situations ?

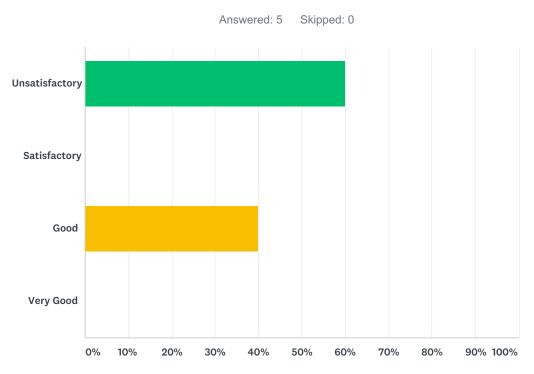


ANSWER CHOICES	RESPONSES	
Unsatisfactory	20.00%	1
Satisfactory	0.00%	0
Good	40.00%	2
Very Good	40.00%	2
TOTAL		5

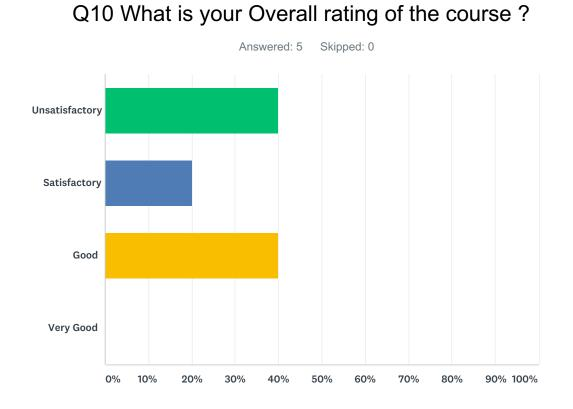
Q8 What was the Quality of assignments/projects/tests ?



ANSWER CHOICES	RESPONSES	
Unsatisfactory	60.00%	3
Satisfactory	40.00%	2
Good	0.00%	0
Very Good	0.00%	0
TOTAL		5

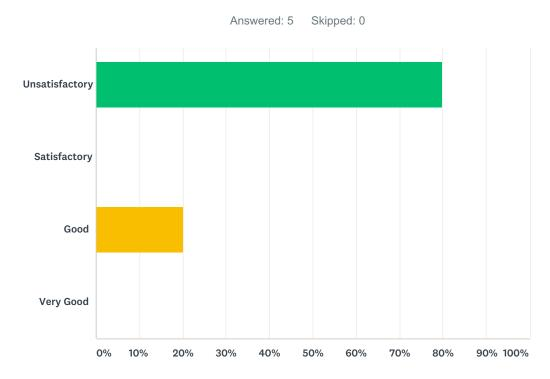


ANSWER CHOICES	RESPONSES	
Unsatisfactory	60.00%	3
Satisfactory	0.00%	0
Good	40.00%	2
Very Good	0.00%	0
TOTAL		5

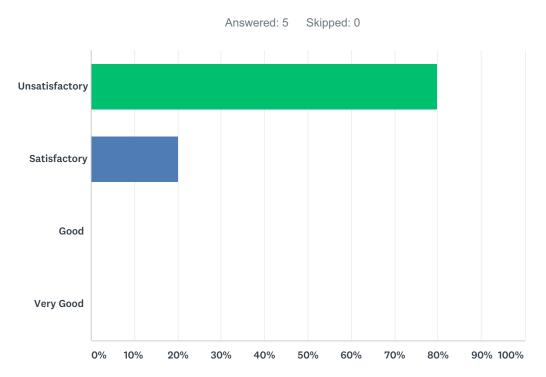


ANSWER CHOICES	RESPONSES	
Unsatisfactory	40.00%	2
Satisfactory	20.00%	1
Good	40.00%	2
Very Good	0.00%	0
TOTAL		5

Q11 The Knowledge-base of the teacher (as perceived by the student) is

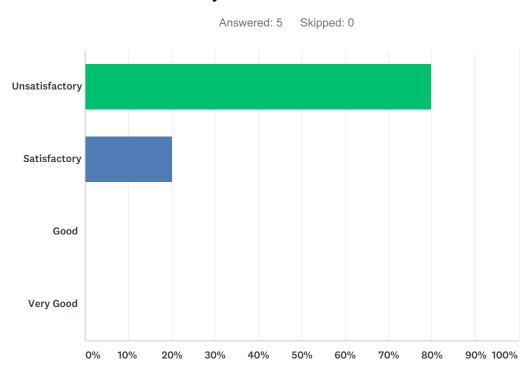


ANSWER CHOICES	RESPONSES	
Unsatisfactory	80.00%	4
Satisfactory	0.00%	0
Good	20.00%	1
Very Good	0.00%	0
TOTAL		5



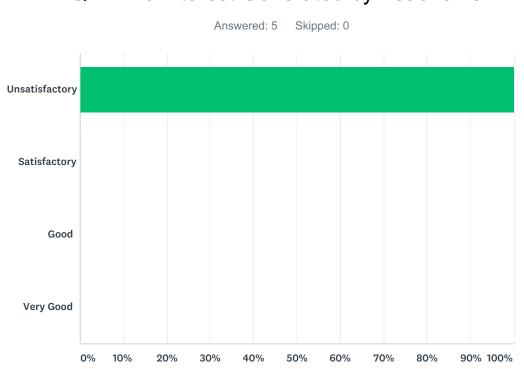
ANSWER CHOICES	RESPONSES	
Unsatisfactory	80.00%	4
Satisfactory	20.00%	1
Good	0.00%	0
Very Good	0.00%	0
TOTAL		5

Q12 The Communication skills of the teacher is



ANSWER CHOICES	RESPONSES	
Unsatisfactory	80.00%	4
Satisfactory	20.00%	1
Good	0.00%	0
Very Good	0.00%	0
TOTAL		5

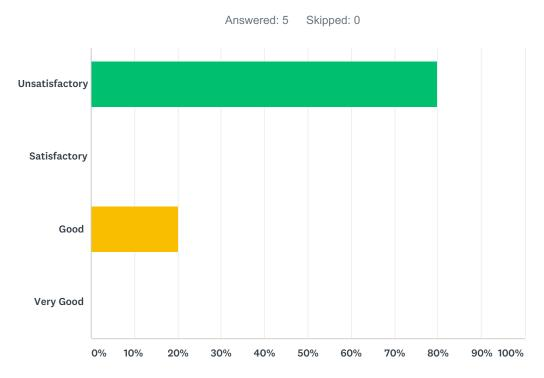
Q13 The Sincerity/Commitment of the teacher is



ANSWER CHOICES	RESPONSES	
Unsatisfactory	100.00%	5
Satisfactory	0.00%	0
Good	0.00%	0
Very Good	0.00%	0
TOTAL		5

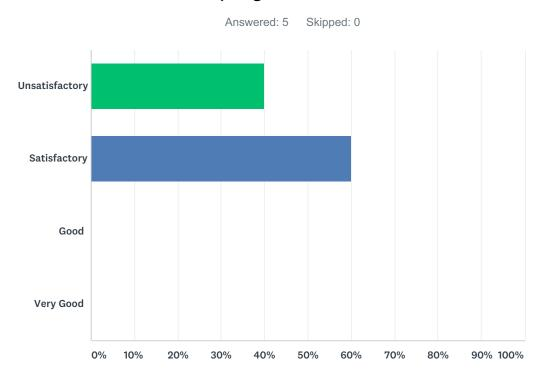
Q14 The Interest Generated by Teacher is

Q15 The Encouragement by the teacher for participation by students during the classes is



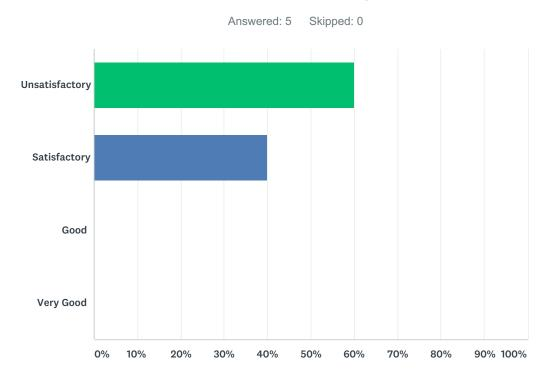
ANSWER CHOICES	RESPONSES	
Unsatisfactory	80.00%	4
Satisfactory	0.00%	0
Good	20.00%	1
Very Good	0.00%	0
TOTAL		5

Q16 The Ability to integrate course material with other courses in the programme is

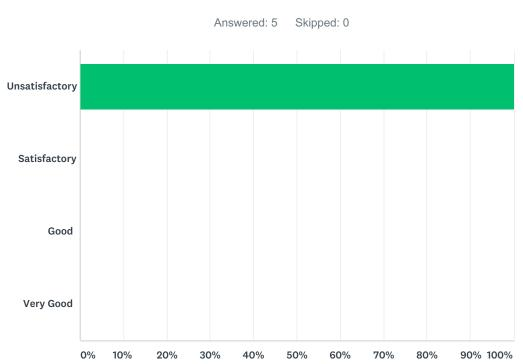


ANSWER CHOICES	RESPONSES	
Unsatisfactory	40.00%	2
Satisfactory	60.00%	3
Good	0.00%	0
Very Good	0.00%	0
TOTAL		5

Q17 The Ability to design tests/assignments/examinations, etc. to evaluate students' understanding of the course is



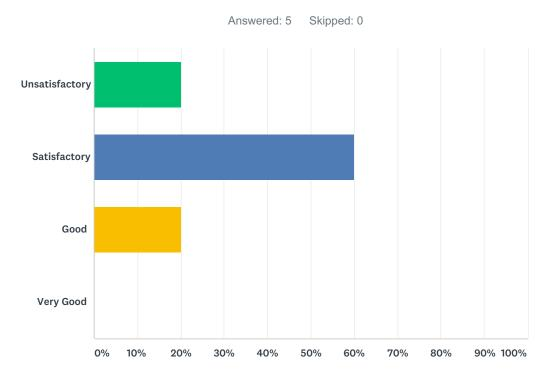
ANSWER CHOICES	RESPONSES	
Unsatisfactory	60.00%	3
Satisfactory	40.00%	2
Good	0.00%	0
Very Good	0.00%	0
TOTAL		5



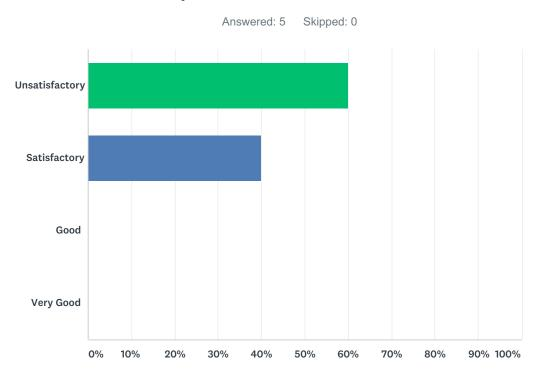
ANSWER CHOICES	RESPONSES	
Unsatisfactory	100.00%	5
Satisfactory	0.00%	0
Good	0.00%	0
Very Good	0.00%	0
TOTAL		5

Q18 The General behaviour and attitude is

Q19 The Accessibility of the teacher beyond the class hour is

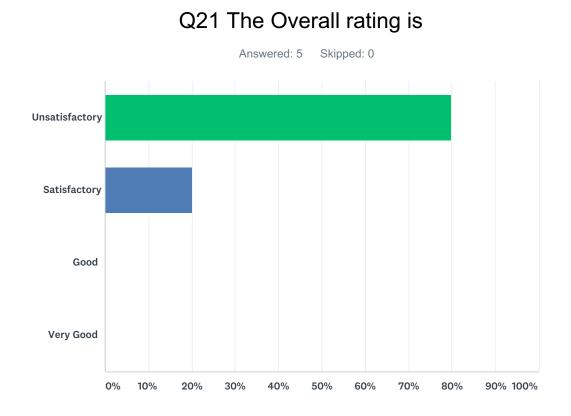


ANSWER CHOICES	RESPONSES	
Unsatisfactory	20.00%	1
Satisfactory	60.00%	3
Good	20.00%	1
Very Good	0.00%	0
TOTAL		5



ANSWER CHOICES	RESPONSES	
Unsatisfactory	60.00%	3
Satisfactory	40.00%	2
Good	0.00%	0
Very Good	0.00%	0
TOTAL		5

Q20 The Ability to act as an advisor and mentor is



ANSWER CHOICES	RESPONSES	
Unsatisfactory	80.00%	4
Satisfactory	20.00%	1
Good	0.00%	0
Very Good	0.00%	0
TOTAL		5