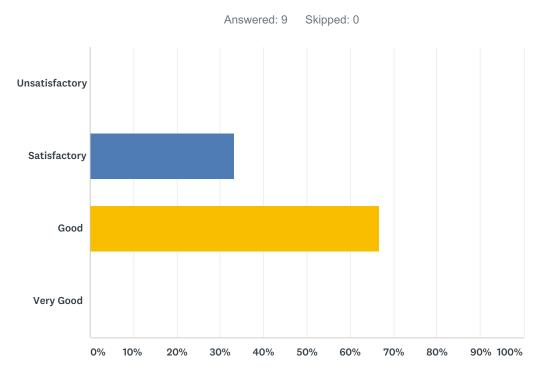
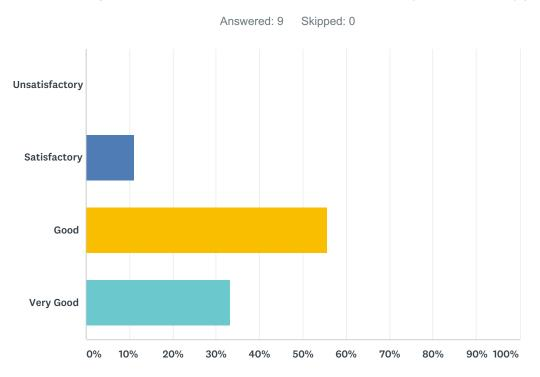
Q1 1. What was Quality of the Academic Content of the course



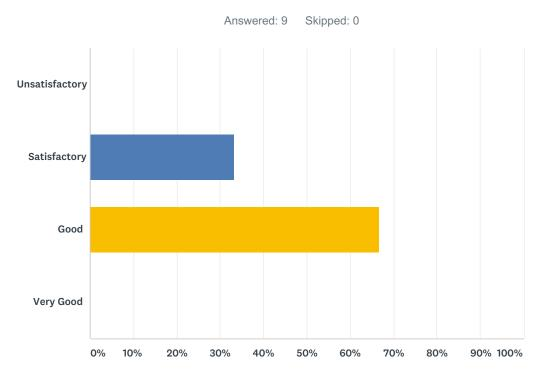
ANSWER CHOICES	RESPONSES	
Unsatisfactory	0.00%	0
Satisfactory	33.33%	3
Good	66.67%	6
Very Good	0.00%	0
TOTAL		9

Q2 What were the Learning Values from this course (in terms of knowledge, concepts, manual skills, analytical ability)?



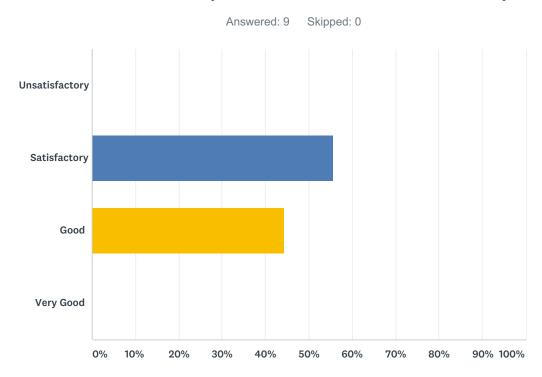
ANSWER CHOICES	RESPONSES	
Unsatisfactory	0.00%	0
Satisfactory	11.11%	1
Good	55.56%	5
Very Good	33.33%	3
TOTAL		9

Q3 What was extent of coverage of the course in the class ?



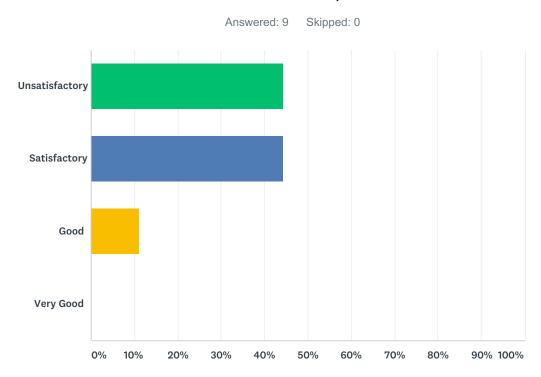
ANSWER CHOICES	RESPONSES	
Unsatisfactory	0.00%	0
Satisfactory	33.33%	3
Good	66.67%	6
Very Good	0.00%	0
TOTAL		9

Q4 What was the Availability and access to relevant library resources ?



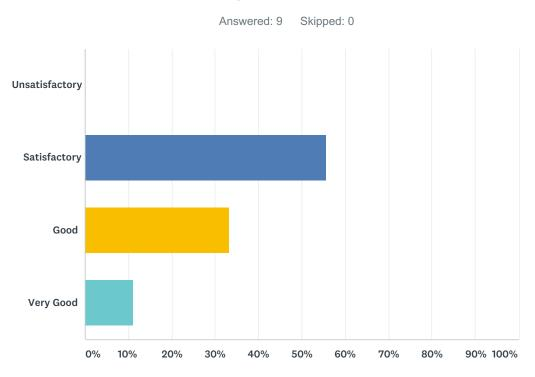
ANSWER CHOICES	RESPONSES	
Unsatisfactory	0.00%	0
Satisfactory	55.56%	5
Good	44.44%	4
Very Good	0.00%	0
TOTAL		9

Q5 What was the Availability and access to IT resources (lab, software, Internet, etc.)?



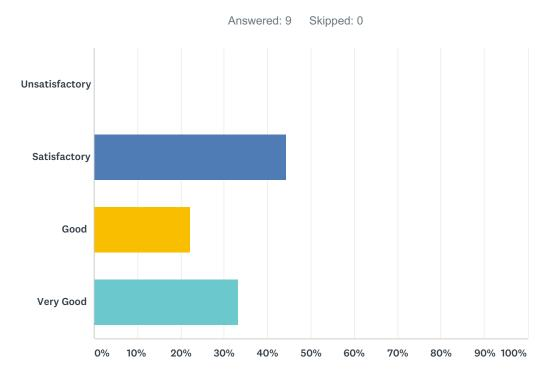
ANSWER CHOICES	RESPONSES	
Unsatisfactory	44.44%	4
Satisfactory	44.44%	4
Good	11.11%	1
Very Good	0.00%	0
TOTAL		9

Q6 What was the Relevance of the course in the context of overall program content



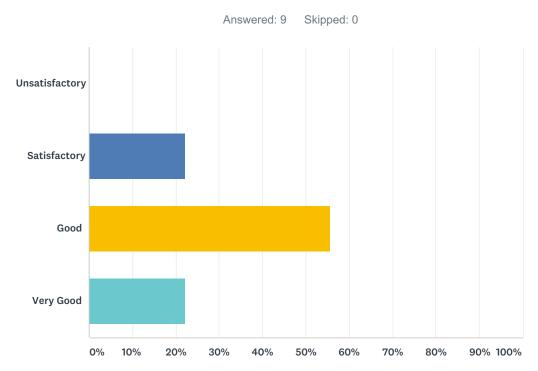
ANSWER CHOICES	RESPONSES	
Unsatisfactory	0.00%	0
Satisfactory	55.56%	5
Good	33.33%	3
Very Good	11.11%	1
TOTAL		9

Q7 What was the Relevance of the course to real life situations ?

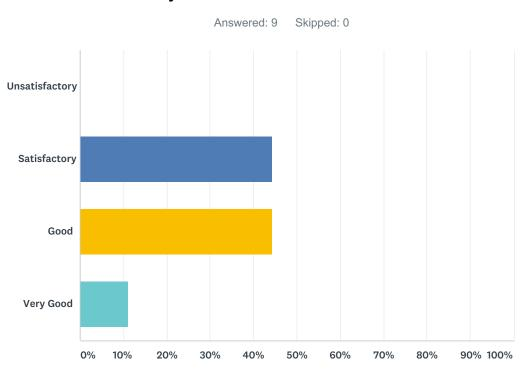


ANSWER CHOICES	RESPONSES	
Unsatisfactory	0.00%	0
Satisfactory	44.44%	4
Good	22.22%	2
Very Good	33.33%	3
TOTAL		9

Q8 What was the Quality of assignments/projects/tests ?

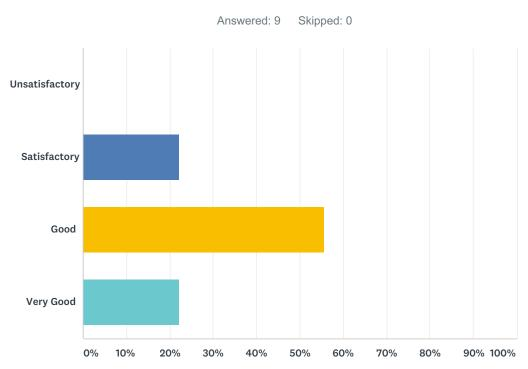


ANSWER CHOICES	RESPONSES	
Unsatisfactory	0.00%	0
Satisfactory	22.22%	2
Good	55.56%	5
Very Good	22.22%	2
TOTAL		9



ANSWER CHOICES	RESPONSES	
Unsatisfactory	0.00%	0
Satisfactory	44.44%	4
Good	44.44%	4
Very Good	11.11%	1
TOTAL		9

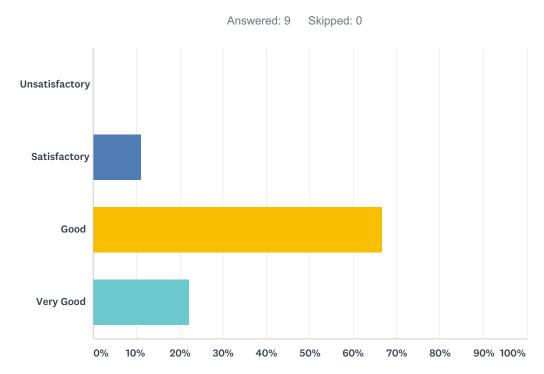
Q9 How would you state the Fairness of evaluation ?



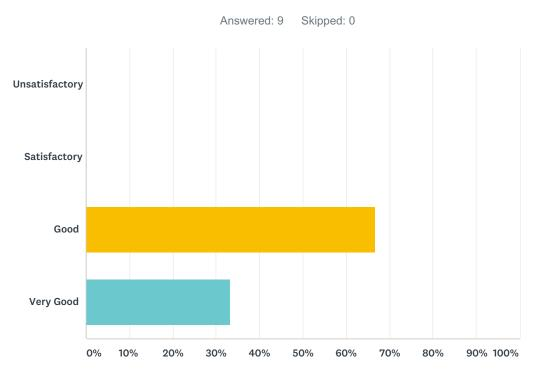
Q10 What is	your Overall rating	of the course ?
-------------	---------------------	-----------------

ANSWER CHOICES	RESPONSES	
Unsatisfactory	0.00%	0
Satisfactory	22.22%	2
Good	55.56%	5
Very Good	22.22%	2
TOTAL		9

Q11 The Knowledge-base of the teacher (as perceived by the student) is

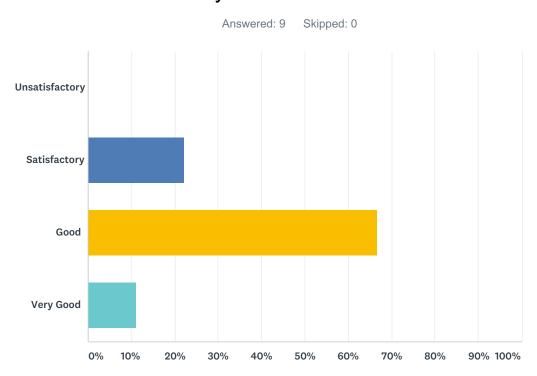


ANSWER CHOICES	RESPONSES	
Unsatisfactory	0.00%	0
Satisfactory	11.11%	1
Good	66.67%	6
Very Good	22.22%	2
TOTAL		9



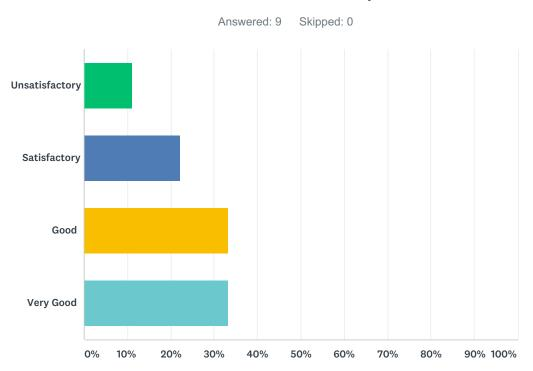
Q12 The Communication skills of the teacher is

ANSWER CHOICES	RESPONSES	
Unsatisfactory	0.00%	0
Satisfactory	0.00%	0
Good	66.67%	6
Very Good	33.33%	3
TOTAL		9



Q13 The Sincerity	//Commitment c	of the teacher is

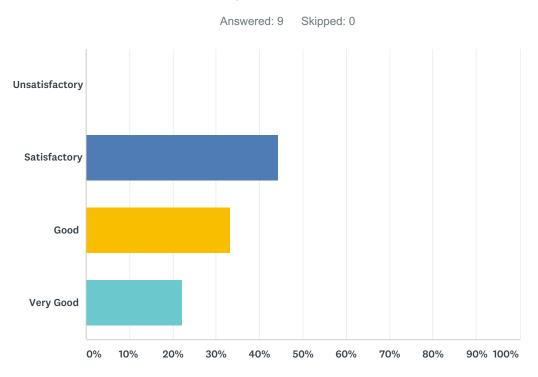
ANSWER CHOICES	RESPONSES	
Unsatisfactory	0.00%	0
Satisfactory	22.22%	2
Good	66.67%	6
Very Good	11.11%	1
TOTAL		9



ANSWER CHOICES RESPONSES 11.11% 1 Unsatisfactory 22.22% 2 Satisfactory 33.33% 3 Good 33.33% 3 Very Good TOTAL 9

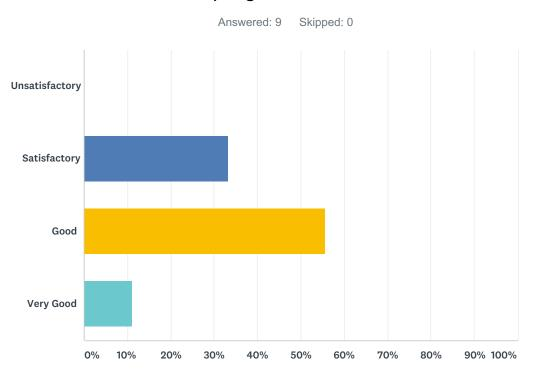
Q14 The Interest Generated by Teacher is

Q15 The Encouragement by the teacher for participation by students during the classes is



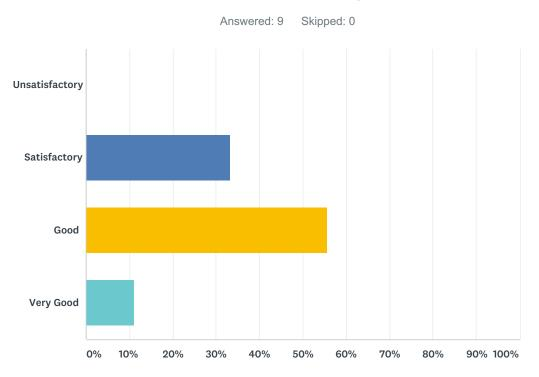
ANSWER CHOICES	RESPONSES	
Unsatisfactory	0.00%	0
Satisfactory	44.44%	4
Good	33.33%	3
Very Good	22.22%	2
TOTAL		9

Q16 The Ability to integrate course material with other courses in the programme is

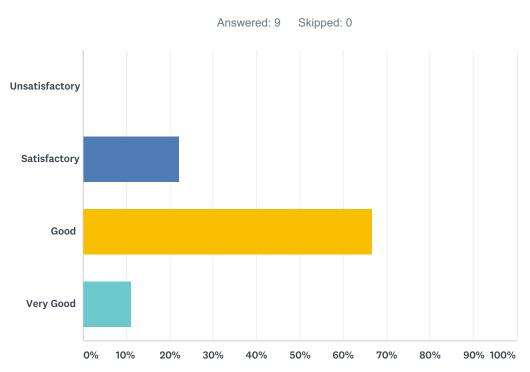


ANSWER CHOICES	RESPONSES	
Unsatisfactory	0.00%	0
Satisfactory	33.33%	3
Good	55.56%	5
Very Good	11.11%	1
TOTAL		9

Q17 The Ability to design tests/assignments/examinations, etc. to evaluate students' understanding of the course is



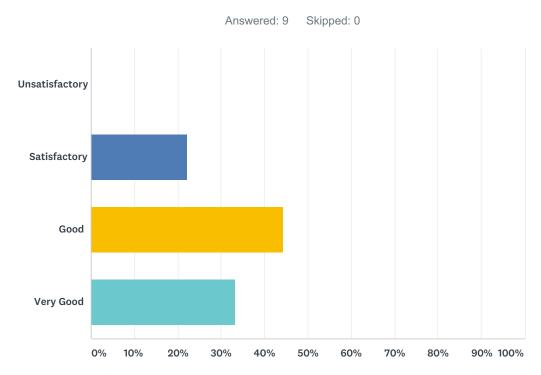
ANSWER CHOICES	RESPONSES	
Unsatisfactory	0.00%	0
Satisfactory	33.33%	3
Good	55.56%	5
Very Good	11.11%	1
TOTAL		9



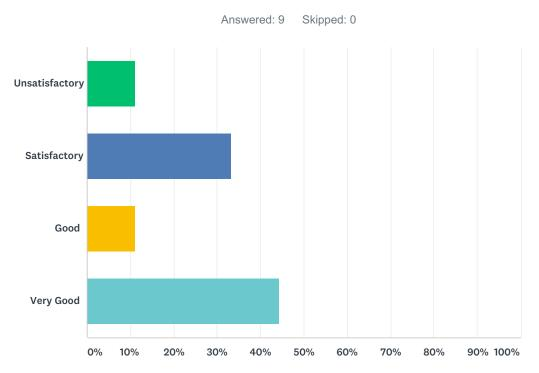
ANSWER CHOICES	RESPONSES	
Unsatisfactory	0.00%	0
Satisfactory	22.22%	2
Good	66.67%	6
Very Good	11.11%	1
TOTAL		9

Q18 The General behaviour and attitude is

Q19 The Accessibility of the teacher beyond the class hour is

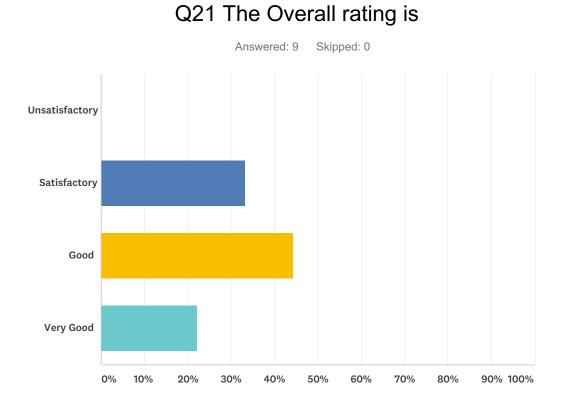


ANSWER CHOICES	RESPONSES	
Unsatisfactory	0.00%	0
Satisfactory	22.22%	2
Good	44.44%	4
Very Good	33.33%	3
TOTAL		9



Q20 The Ability	to act as an	advisor and	mentor is
-----------------	--------------	-------------	-----------

ANSWER CHOICES	RESPONSES	
Unsatisfactory	11.11%	1
Satisfactory	33.33%	3
Good	11.11%	1
Very Good	44.44%	4
TOTAL		9



ANSWER CHOICES	RESPONSES	
Unsatisfactory	0.00%	0
Satisfactory	33.33%	3
Good	44.44%	4
Very Good	22.22%	2
TOTAL		9

21 / 21