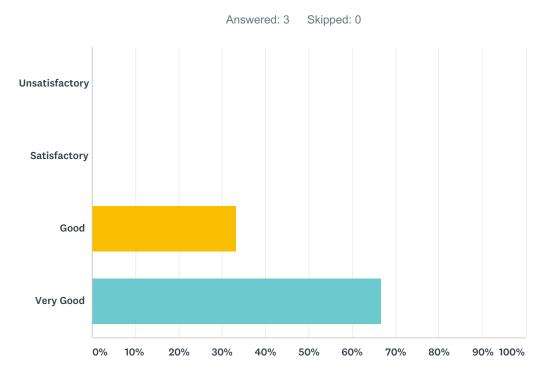
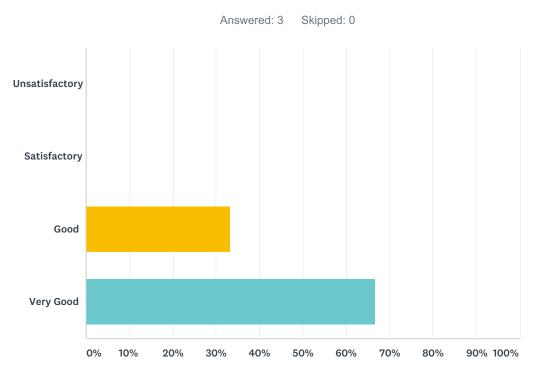
#### Q1 1. What was Quality of the Academic Content of the course



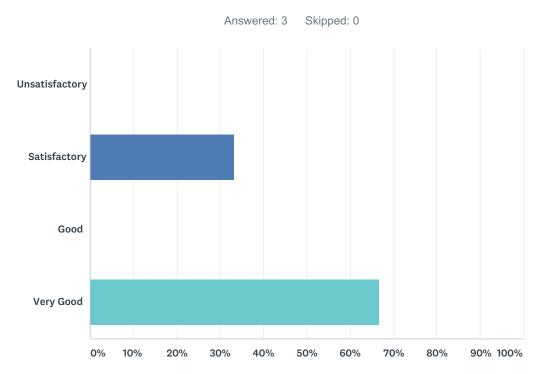
| ANSWER CHOICES | RESPONSES |   |
|----------------|-----------|---|
| Unsatisfactory | 0.00%     | 0 |
| Satisfactory   | 0.00%     | 0 |
| Good           | 33.33%    | 1 |
| Very Good      | 66.67%    | 2 |
| TOTAL          |           | 3 |

### Q2 What were the Learning Values from this course (in terms of knowledge, concepts, manual skills, analytical ability)?



| ANSWER CHOICES | RESPONSES |   |
|----------------|-----------|---|
| Unsatisfactory | 0.00%     | 0 |
| Satisfactory   | 0.00%     | 0 |
| Good           | 33.33%    | 1 |
| Very Good      | 66.67%    | 2 |
| TOTAL          |           | 3 |

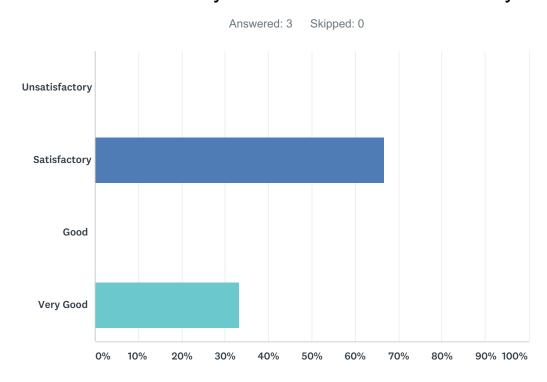
#### Q3 What was extent of coverage of the course in the class ?



| ANSWER CHOICES | RESPONSES |   |
|----------------|-----------|---|
| Unsatisfactory | 0.00%     | 0 |
| Satisfactory   | 33.33%    | 1 |
| Good           | 0.00%     | 0 |
| Very Good      | 66.67%    | 2 |
| TOTAL          |           | 3 |

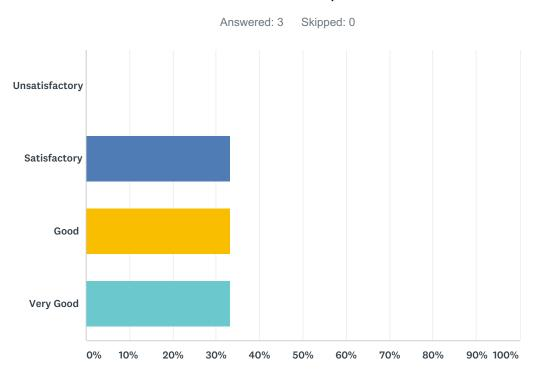
### Q4 What was the Availability and access to relevant library resources ?

Theories in International Relations



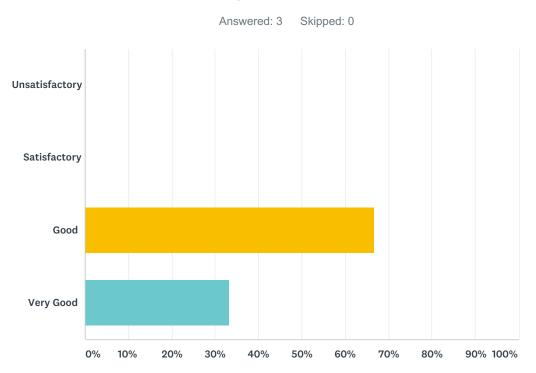
| ANSWER CHOICES | RESPONSES |   |
|----------------|-----------|---|
| Unsatisfactory | 0.00%     | 0 |
| Satisfactory   | 66.67%    | 2 |
| Good           | 0.00%     | 0 |
| Very Good      | 33.33%    | 1 |
| TOTAL          |           | 3 |

### Q5 What was the Availability and access to IT resources (lab, software, Internet, etc.)?



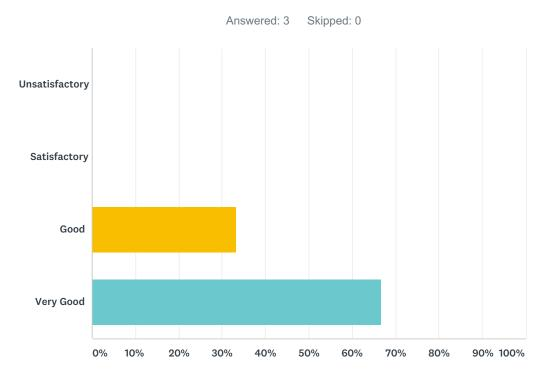
| ANSWER CHOICES | RESPONSES |   |
|----------------|-----------|---|
| Unsatisfactory | 0.00%     | 0 |
| Satisfactory   | 33.33%    | 1 |
| Good           | 33.33%    | 1 |
| Very Good      | 33.33%    | 1 |
| TOTAL          |           | 3 |

# Q6 What was the Relevance of the course in the context of overall program content



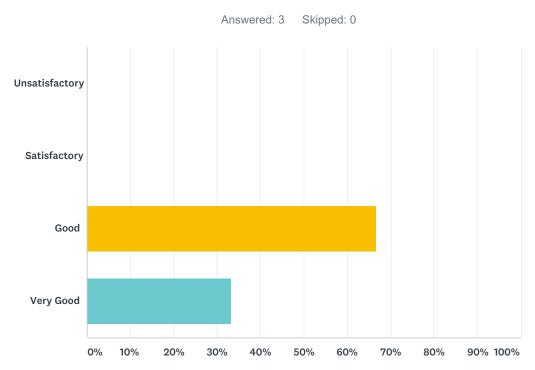
| ANSWER CHOICES | RESPONSES |   |
|----------------|-----------|---|
| Unsatisfactory | 0.00%     | 0 |
| Satisfactory   | 0.00%     | 0 |
| Good           | 66.67%    | 2 |
| Very Good      | 33.33%    | 1 |
| TOTAL          |           | 3 |

#### Q7 What was the Relevance of the course to real life situations ?



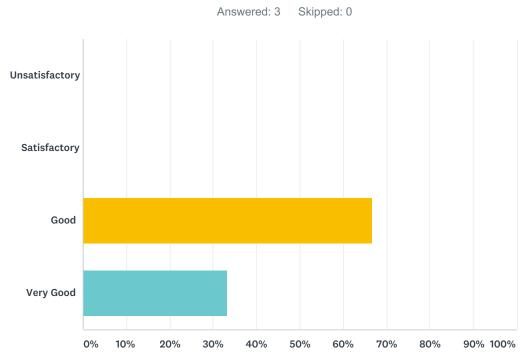
| ANSWER CHOICES | RESPONSES |   |
|----------------|-----------|---|
| Unsatisfactory | 0.00%     | 0 |
| Satisfactory   | 0.00%     | 0 |
| Good           | 33.33%    | 1 |
| Very Good      | 66.67%    | 2 |
| TOTAL          |           | 3 |

#### Q8 What was the Quality of assignments/projects/tests ?

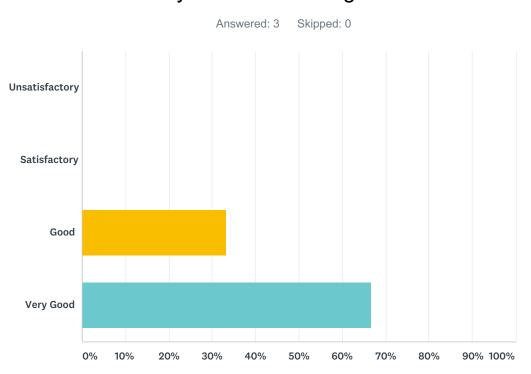


| ANSWER CHOICES | RESPONSES |   |
|----------------|-----------|---|
| Unsatisfactory | 0.00%     | 0 |
| Satisfactory   | 0.00%     | 0 |
| Good           | 66.67%    | 2 |
| Very Good      | 33.33%    | 1 |
| TOTAL          |           | 3 |

### Q9 How would you state the Fairness of evaluation ?



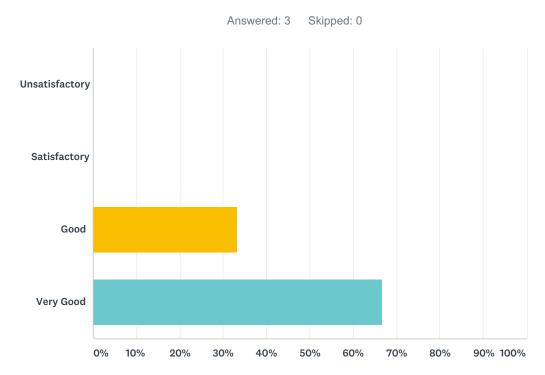
| ANSWER CHOICES | RESPONSES |   |
|----------------|-----------|---|
| Unsatisfactory | 0.00%     | 0 |
| Satisfactory   | 0.00%     | 0 |
| Good           | 66.67%    | 2 |
| Very Good      | 33.33%    | 1 |
| TOTAL          |           | 3 |



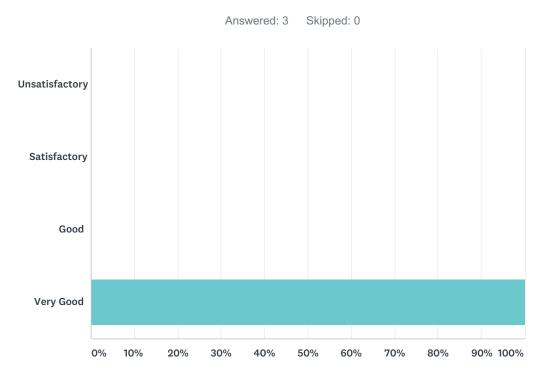
| ANSWER CHOICES | RESPONSES |   |
|----------------|-----------|---|
| Unsatisfactory | 0.00%     | 0 |
| Satisfactory   | 0.00%     | 0 |
| Good           | 33.33%    | 1 |
| Very Good      | 66.67%    | 2 |
| TOTAL          |           | 3 |

#### Q10 What is your Overall rating of the course ?

#### Q11 The Knowledge-base of the teacher (as perceived by the student) is

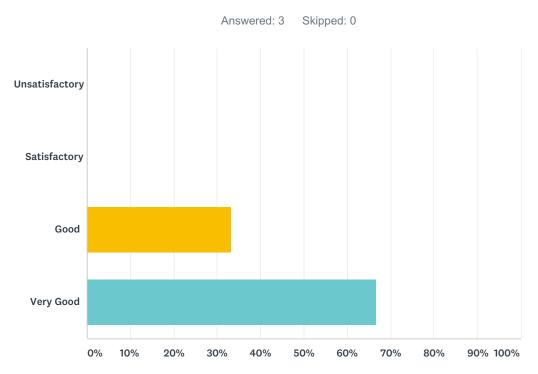


| ANSWER CHOICES | RESPONSES |   |
|----------------|-----------|---|
| Unsatisfactory | 0.00%     | 0 |
| Satisfactory   | 0.00%     | 0 |
| Good           | 33.33%    | 1 |
| Very Good      | 66.67%    | 2 |
| TOTAL          |           | 3 |



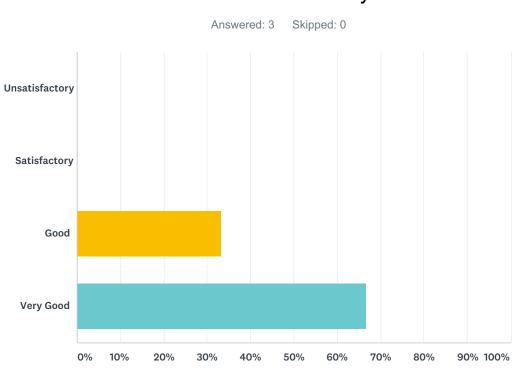
#### Q12 The Communication skills of the teacher is

| ANSWER CHOICES | RESPONSES |   |
|----------------|-----------|---|
| Unsatisfactory | 0.00%     | 0 |
| Satisfactory   | 0.00%     | 0 |
| Good           | 0.00%     | 0 |
| Very Good      | 100.00%   | 3 |
| TOTAL          |           | 3 |



| Q13 The Since | ity/Commitment of | of the teacher is |
|---------------|-------------------|-------------------|
|               |                   |                   |

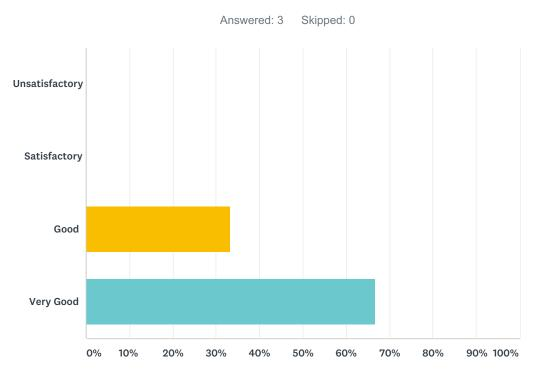
| ANSWER CHOICES | RESPONSES |   |
|----------------|-----------|---|
| Unsatisfactory | 0.00%     | 0 |
| Satisfactory   | 0.00%     | 0 |
| Good           | 33.33%    | 1 |
| Very Good      | 66.67%    | 2 |
| TOTAL          |           | 3 |



| ANSWER CHOICES | RESPONSES |   |
|----------------|-----------|---|
| Unsatisfactory | 0.00%     | 0 |
| Satisfactory   | 0.00%     | 0 |
| Good           | 33.33%    | 1 |
| Very Good      | 66.67%    | 2 |
| TOTAL          |           | 3 |

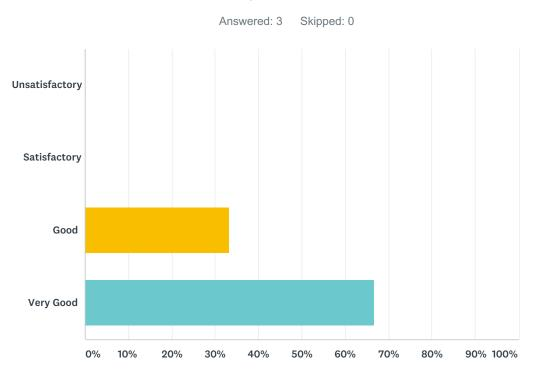
#### Q14 The Interest Generated by Teacher is

# Q15 The Encouragement by the teacher for participation by students during the classes is



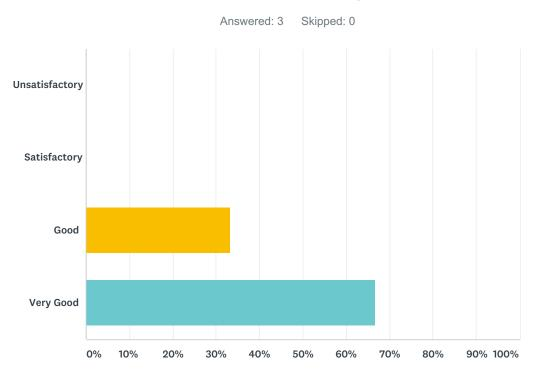
| ANSWER CHOICES | RESPONSES |   |
|----------------|-----------|---|
| Unsatisfactory | 0.00%     | 0 |
| Satisfactory   | 0.00%     | 0 |
| Good           | 33.33%    | 1 |
| Very Good      | 66.67%    | 2 |
| TOTAL          |           | 3 |

### Q16 The Ability to integrate course material with other courses in the programme is

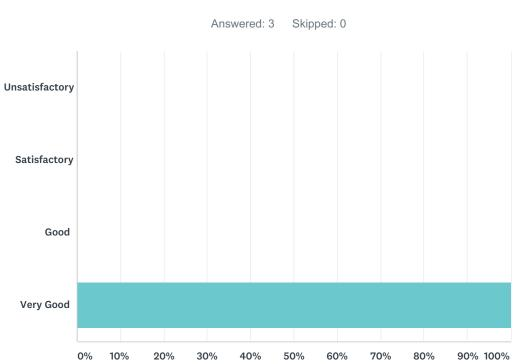


| ANSWER CHOICES | RESPONSES |   |
|----------------|-----------|---|
| Unsatisfactory | 0.00%     | 0 |
| Satisfactory   | 0.00%     | 0 |
| Good           | 33.33%    | 1 |
| Very Good      | 66.67%    | 2 |
| TOTAL          |           | 3 |

### Q17 The Ability to design tests/assignments/examinations, etc. to evaluate students' understanding of the course is



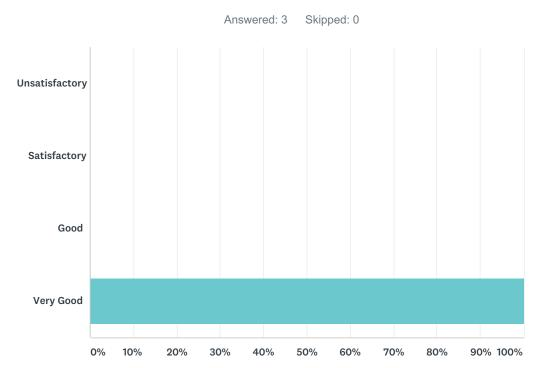
| ANSWER CHOICES | RESPONSES |   |
|----------------|-----------|---|
| Unsatisfactory | 0.00%     | 0 |
| Satisfactory   | 0.00%     | 0 |
| Good           | 33.33%    | 1 |
| Very Good      | 66.67%    | 2 |
| TOTAL          |           | 3 |



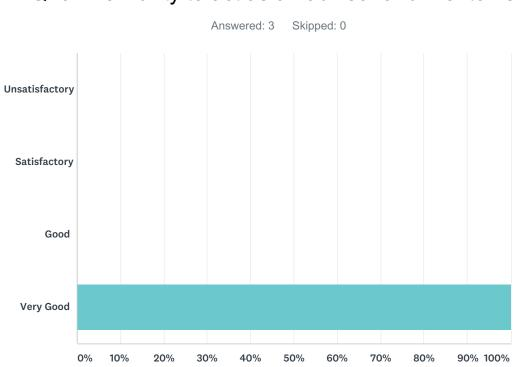
| ANSWER CHOICES | RESPONSES |   |
|----------------|-----------|---|
| Unsatisfactory | 0.00%     | 0 |
| Satisfactory   | 0.00%     | 0 |
| Good           | 0.00%     | 0 |
| Very Good      | 100.00%   | 3 |
| TOTAL          |           | 3 |

#### Q18 The General behaviour and attitude is

#### Q19 The Accessibility of the teacher beyond the class hour is

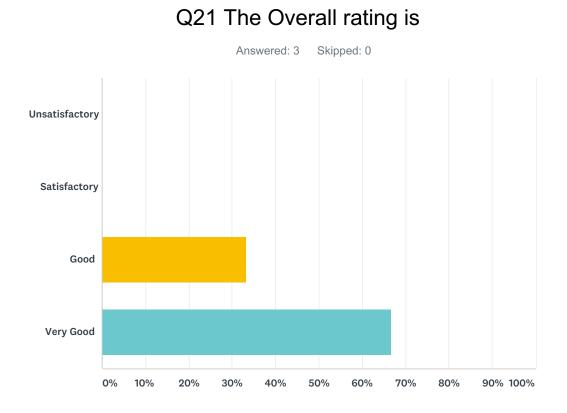


| ANSWER CHOICES | RESPONSES |   |
|----------------|-----------|---|
| Unsatisfactory | 0.00%     | 0 |
| Satisfactory   | 0.00%     | 0 |
| Good           | 0.00%     | 0 |
| Very Good      | 100.00%   | 3 |
| TOTAL          |           | 3 |



| ANSWER CHOICES | RESPONSES |   |
|----------------|-----------|---|
| Unsatisfactory | 0.00%     | 0 |
| Satisfactory   | 0.00%     | 0 |
| Good           | 0.00%     | 0 |
| Very Good      | 100.00%   | 3 |
| TOTAL          |           | 3 |

#### Q20 The Ability to act as an advisor and mentor is



| ANSWER CHOICES | RESPONSES |   |
|----------------|-----------|---|
| Unsatisfactory | 0.00%     | 0 |
| Satisfactory   | 0.00%     | 0 |
| Good           | 33.33%    | 1 |
| Very Good      | 66.67%    | 2 |
| TOTAL          |           | 3 |