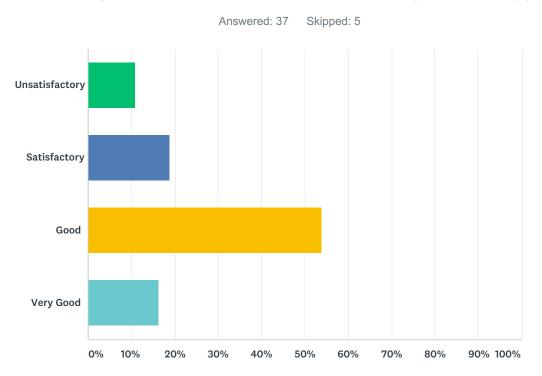


ANSWER CHOICES	RESPONSES	
Unsatisfactory	16.22%	6
Satisfactory	24.32%	9
Good	51.35%	19
Very Good	8.11%	3
TOTAL		37

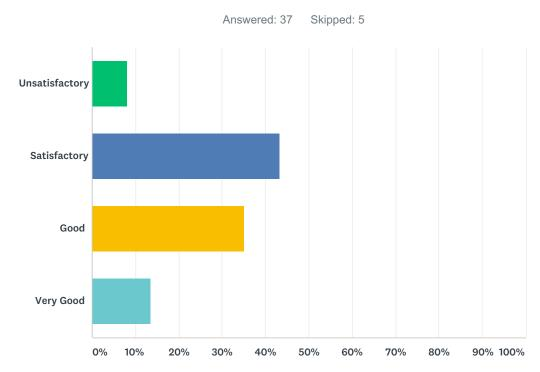
1/21

Q2 What were the Learning Values from this course (in terms of knowledge, concepts, manual skills, analytical ability)?



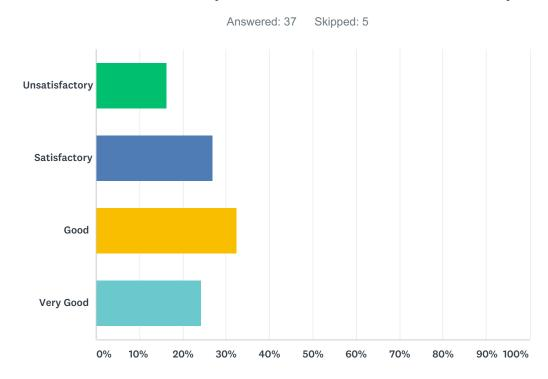
ANSWER CHOICES	RESPONSES	
Unsatisfactory	10.81%	4
Satisfactory	18.92%	7
Good	54.05%	20
Very Good	16.22%	6
TOTAL		37

Q3 What was extent of coverage of the course in the class ?



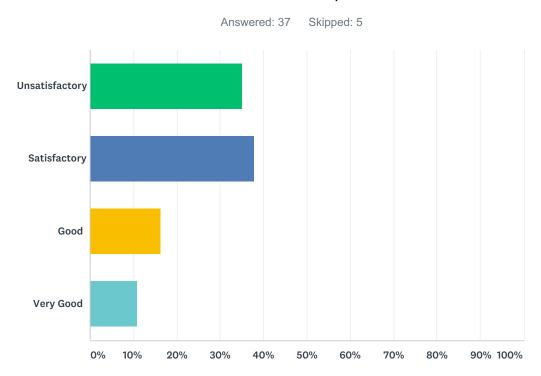
ANSWER CHOICES	RESPONSES	
Unsatisfactory	8.11%	3
Satisfactory	43.24%	16
Good	35.14%	13
Very Good	13.51%	5
TOTAL		37

Q4 What was the Availability and access to relevant library resources ?



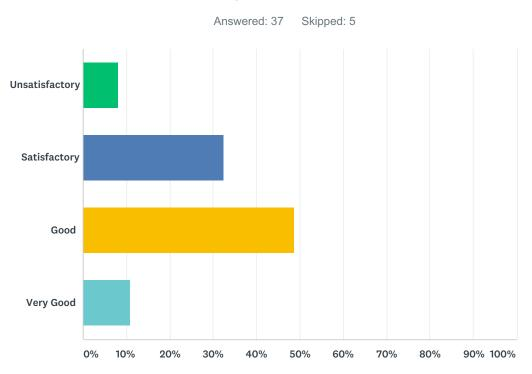
ANSWER CHOICES	RESPONSES	
Unsatisfactory	16.22%	6
Satisfactory	27.03%	10
Good	32.43%	12
Very Good	24.32%	9
TOTAL		37

Q5 What was the Availability and access to IT resources (lab, software, Internet, etc.)?



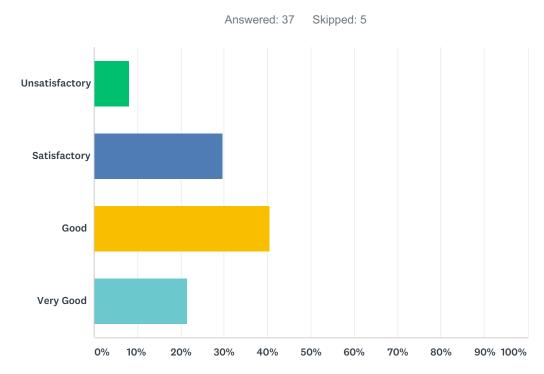
ANSWER CHOICES	RESPONSES	
Unsatisfactory	35.14%	13
Satisfactory	37.84%	14
Good	16.22%	6
Very Good	10.81%	4
TOTAL		37

Q6 What was the Relevance of the course in the context of overall program content

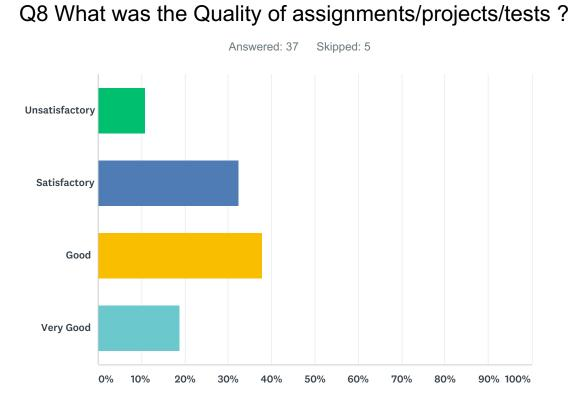


ANSWER CHOICES	RESPONSES	
Unsatisfactory	8.11%	3
Satisfactory	32.43%	12
Good	48.65%	18
Very Good	10.81%	4
TOTAL		37

Q7 What was the Relevance of the course to real life situations ?

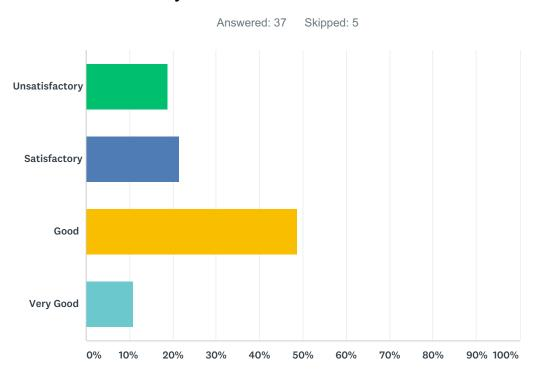


ANSWER CHOICES	RESPONSES	
Unsatisfactory	8.11%	3
Satisfactory	29.73%	11
Good	40.54%	15
Very Good	21.62%	8
TOTAL		37



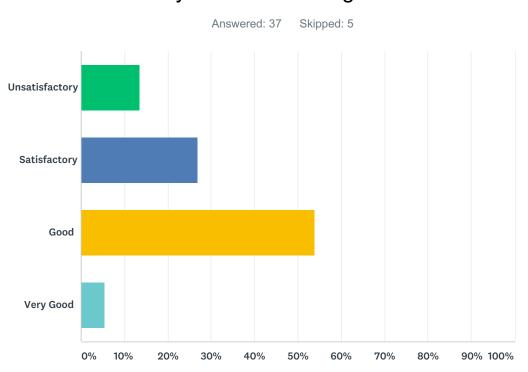
ANSWER CHOICES	RESPONSES	
Unsatisfactory	10.81%	4
Satisfactory	32.43%	12
Good	37.84%	14
Very Good	18.92%	7
TOTAL		37

8/21



ANSWER CHOICES	RESPONSES	
Unsatisfactory	18.92%	7
Satisfactory	21.62%	8
Good	48.65%	18
Very Good	10.81%	4
TOTAL		37

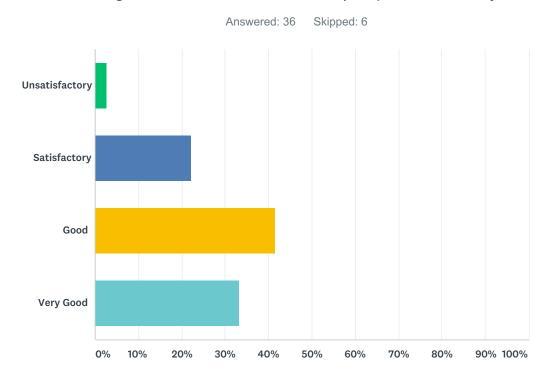
Q9 How would you state the Fairness of evaluation ?



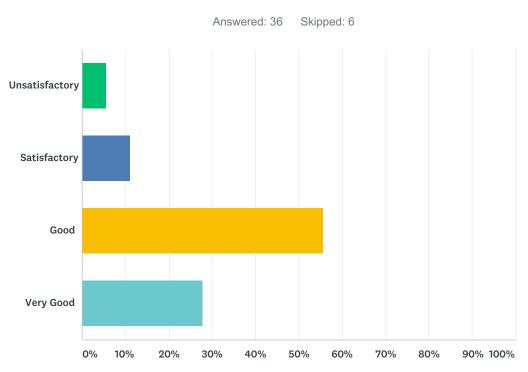
ANSWER CHOICES	RESPONSES	
Unsatisfactory	13.51%	5
Satisfactory	27.03%	10
Good	54.05%	20
Very Good	5.41%	2
TOTAL		37

Q10 What is your Overall rating of the course ?

Q11 The Knowledge-base of the teacher (as perceived by the student) is

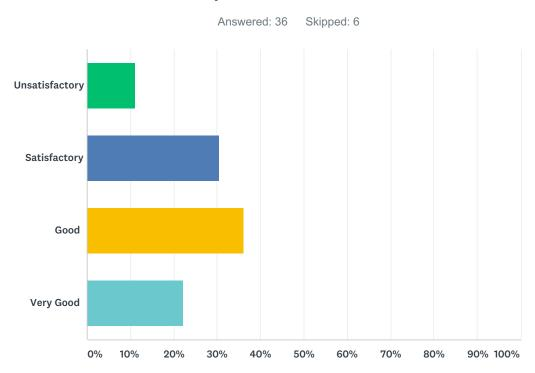


ANSWER CHOICES	RESPONSES	
Unsatisfactory	2.78%	1
Satisfactory	22.22%	8
Good	41.67%	15
Very Good	33.33%	12
TOTAL		36



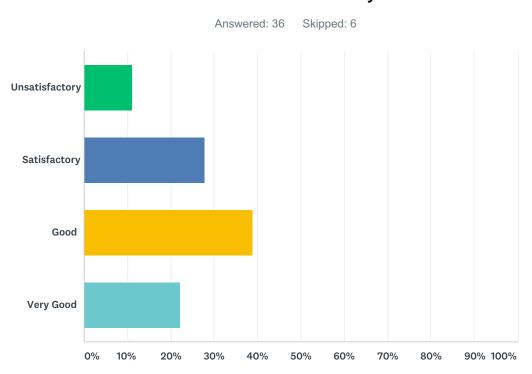
ANSWER CHOICES	RESPONSES	
Unsatisfactory	5.56%	2
Satisfactory	11.11%	4
Good	55.56%	20
Very Good	27.78%	10
TOTAL		36

Q12 The Communication skills of the teacher is



ANSWER CHOICES RESPONSES 11.11% 4 Unsatisfactory 30.56% 11 Satisfactory 36.11% 13 Good 22.22% 8 Very Good TOTAL 36

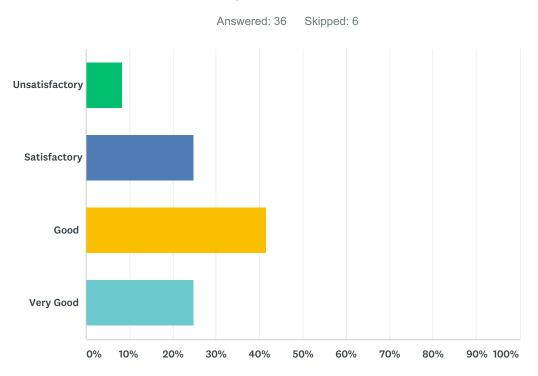
Q13 The Sincerity/Commitment of the teacher is



ANSWER CHOICES	RESPONSES	
Unsatisfactory	11.11%	4
Satisfactory	27.78%	10
Good	38.89%	14
Very Good	22.22%	8
TOTAL		36

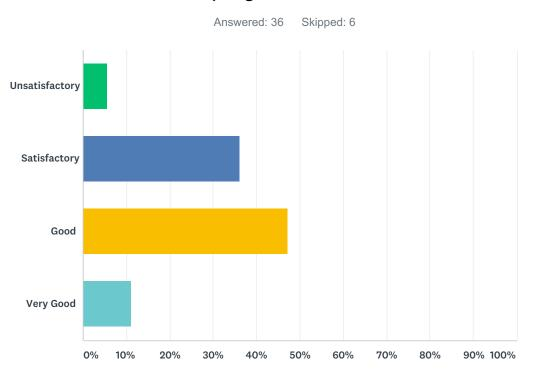
Q14 The Interest Generated by Teacher is

Q15 The Encouragement by the teacher for participation by students during the classes is



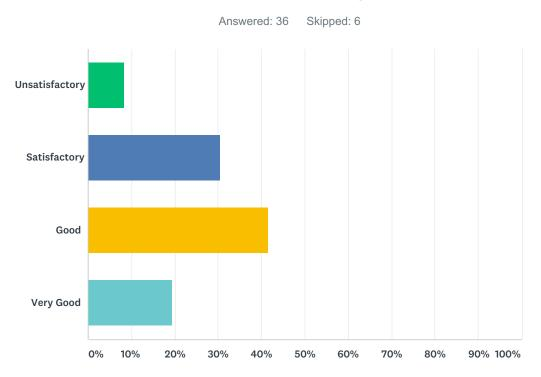
ANSWER CHOICES	RESPONSES	
Unsatisfactory	8.33%	3
Satisfactory	25.00%	9
Good	41.67%	15
Very Good	25.00%	9
TOTAL		36

Q16 The Ability to integrate course material with other courses in the programme is

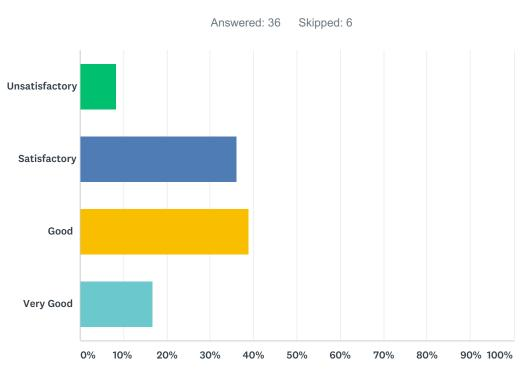


ANSWER CHOICES	RESPONSES	
Unsatisfactory	5.56%	2
Satisfactory	36.11%	13
Good	47.22%	17
Very Good	11.11%	4
TOTAL		36

Q17 The Ability to design tests/assignments/examinations, etc. to evaluate students' understanding of the course is

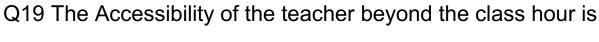


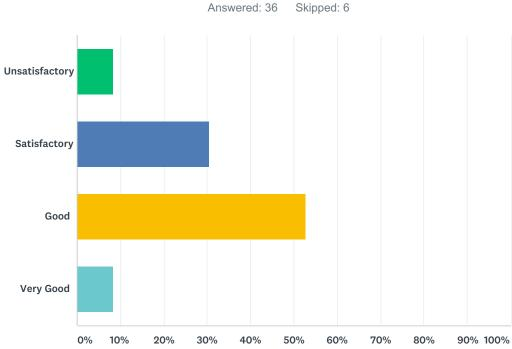
ANSWER CHOICES	RESPONSES	
Unsatisfactory	8.33%	3
Satisfactory	30.56%	11
Good	41.67%	15
Very Good	19.44%	7
TOTAL		36



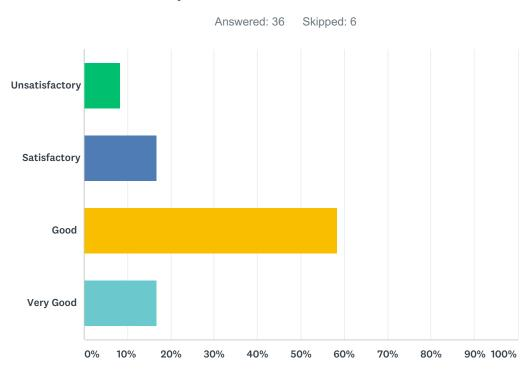
ANSWER CHOICES	RESPONSES	
Unsatisfactory	8.33%	3
Satisfactory	36.11%	13
Good	38.89%	14
Very Good	16.67%	6
TOTAL		36

Q18 The General behaviour and attitude is



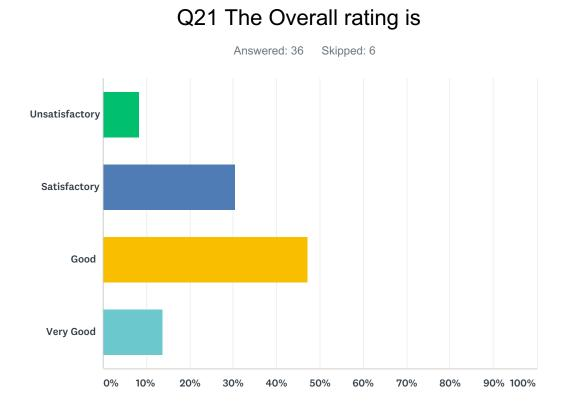


ANSWER CHOICES	RESPONSES	
Unsatisfactory	8.33%	3
Satisfactory	30.56%	11
Good	52.78%	19
Very Good	8.33%	3
TOTAL		36



ANSWER CHOICES	RESPONSES	
Unsatisfactory	8.33%	3
Satisfactory	16.67%	6
Good	58.33% 2	21
Very Good	16.67%	6
TOTAL	3	36

Q20 The Ability to act as an advisor and mentor is



ANSWER CHOICES	RESPONSES	
Unsatisfactory	8.33%	3
Satisfactory	30.56%	11
Good	47.22%	17
Very Good	13.89%	5
TOTAL		36

21 / 21