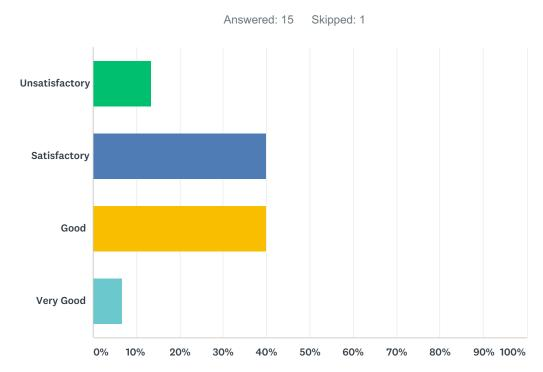
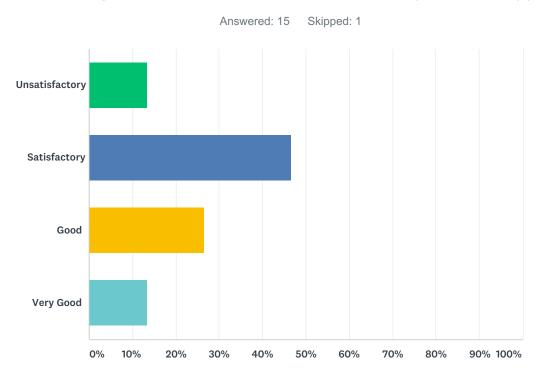
Q1 1. What was Quality of the Academic Content of the course



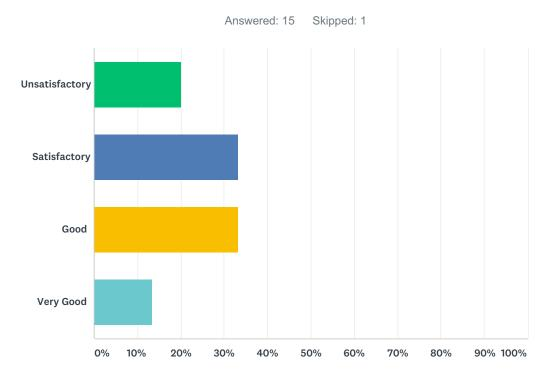
ANSWER CHOICES	RESPONSES	
Unsatisfactory	13.33%	2
Satisfactory	40.00%	6
Good	40.00%	6
Very Good	6.67%	1
TOTAL		15

Q2 What were the Learning Values from this course (in terms of knowledge, concepts, manual skills, analytical ability)?



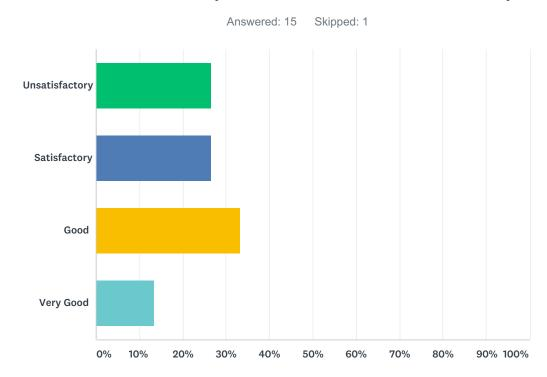
ANSWER CHOICES	RESPONSES	
Unsatisfactory	13.33%	2
Satisfactory	46.67%	7
Good	26.67%	4
Very Good	13.33%	2
TOTAL		15

Q3 What was extent of coverage of the course in the class ?



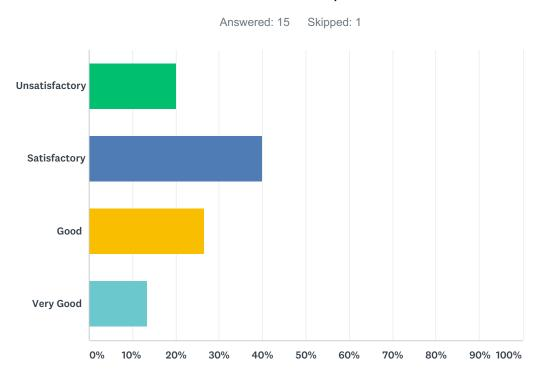
ANSWER CHOICES	RESPONSES	
Unsatisfactory	20.00%	3
Satisfactory	33.33%	5
Good	33.33%	5
Very Good	13.33%	2
TOTAL		15

Q4 What was the Availability and access to relevant library resources ?



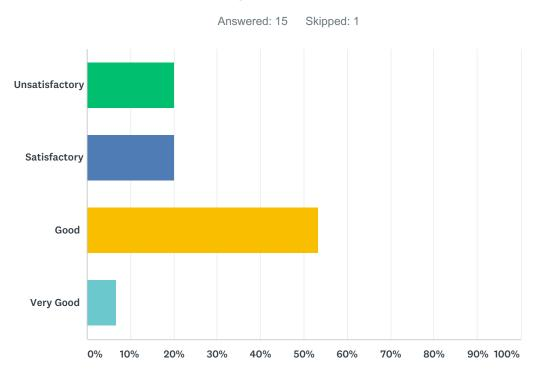
ANSWER CHOICES	RESPONSES	
Unsatisfactory	26.67%	4
Satisfactory	26.67%	4
Good	33.33%	5
Very Good	13.33%	2
TOTAL		15

Q5 What was the Availability and access to IT resources (lab, software, Internet, etc.)?



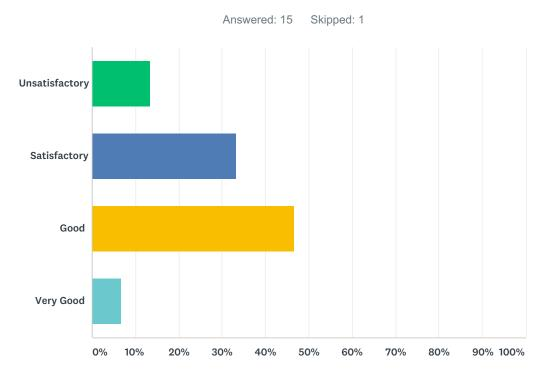
ANSWER CHOICES	RESPONSES	
Unsatisfactory	20.00%	3
Satisfactory	40.00%	6
Good	26.67%	4
Very Good	13.33%	2
TOTAL		15

Q6 What was the Relevance of the course in the context of overall program content



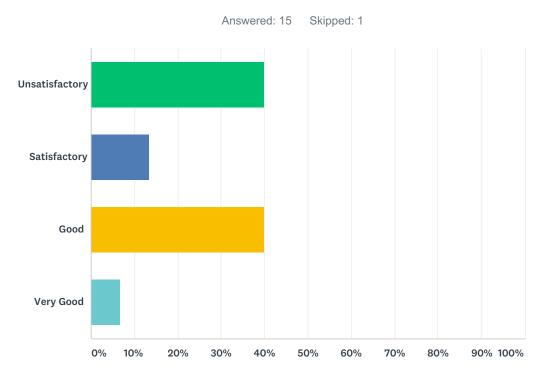
ANSWER CHOICES	RESPONSES	
Unsatisfactory	20.00%	3
Satisfactory	20.00%	3
Good	53.33%	8
Very Good	6.67%	1
TOTAL		15

Q7 What was the Relevance of the course to real life situations ?

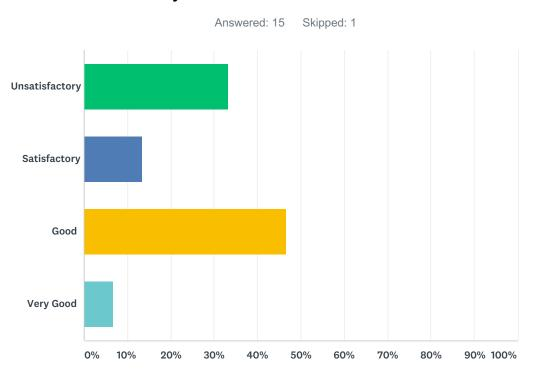


ANSWER CHOICES	RESPONSES	
Unsatisfactory	13.33%	2
Satisfactory	33.33%	5
Good	46.67%	7
Very Good	6.67%	1
TOTAL		15

Q8 What was the Quality of assignments/projects/tests ?

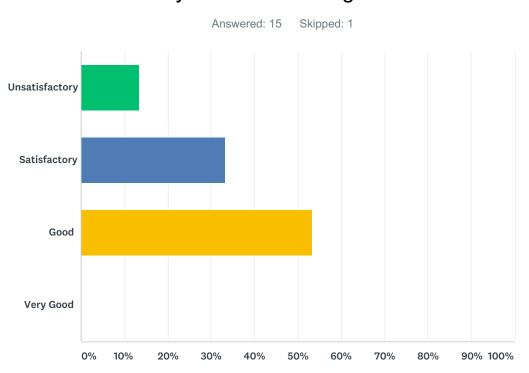


ANSWER CHOICES	RESPONSES	
Unsatisfactory	40.00%	6
Satisfactory	13.33%	2
Good	40.00%	6
Very Good	6.67%	1
TOTAL		15



ANSWER CHOICES	RESPONSES	
Unsatisfactory	33.33%	5
Satisfactory	13.33%	2
Good	46.67%	7
Very Good	6.67%	1
TOTAL		15

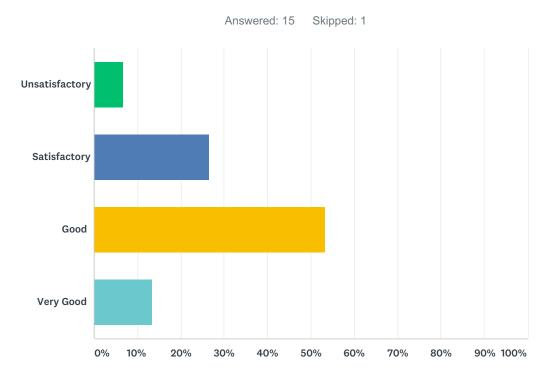
Q9 How would you state the Fairness of evaluation ?



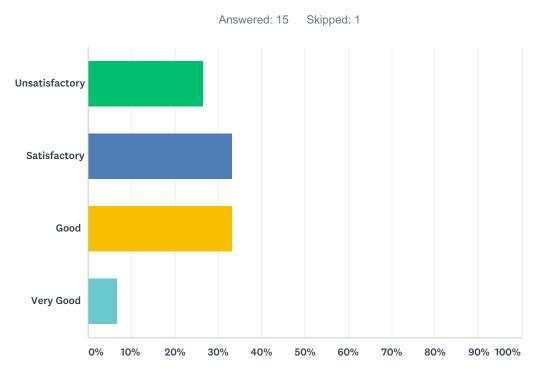
ANSWER CHOICES	RESPONSES	
Unsatisfactory	13.33%	2
Satisfactory	33.33%	5
Good	53.33%	8
Very Good	0.00%	0
TOTAL	1	5

Q10 What is your Overall rating of the course ?

Q11 The Knowledge-base of the teacher (as perceived by the student) is

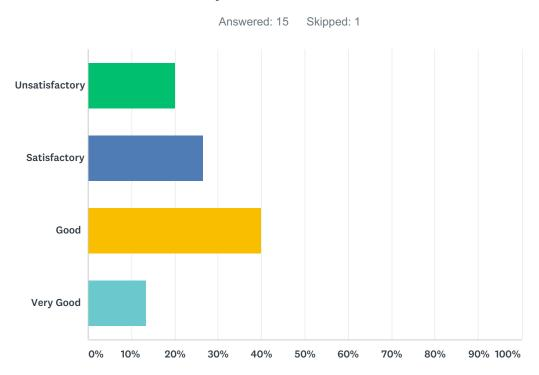


ANSWER CHOICES	RESPONSES	
Unsatisfactory	6.67%	1
Satisfactory	26.67%	4
Good	53.33%	8
Very Good	13.33%	2
TOTAL		15

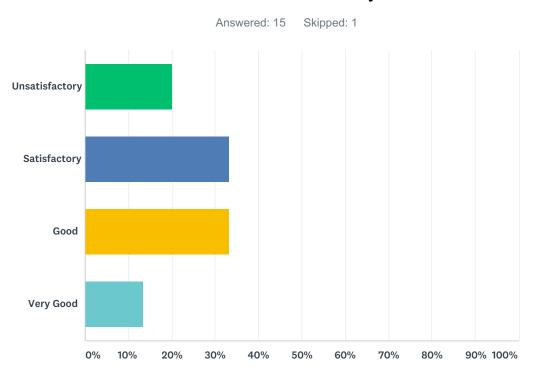


Q12 The Communication skills of the teacher is

ANSWER CHOICES	RESPONSES	
Unsatisfactory	26.67%	4
Satisfactory	33.33%	5
Good	33.33%	5
Very Good	6.67%	1
TOTAL		15



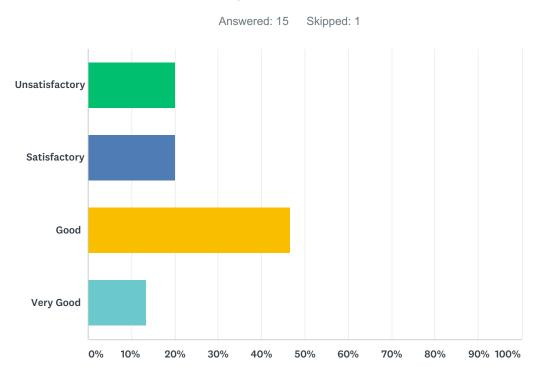
ANSWER CHOICES	RESPONSES	
Unsatisfactory	20.00%	3
Satisfactory	26.67%	4
Good	40.00%	6
Very Good	13.33%	2
TOTAL		15



ANSWER CHOICES RESPONSES 20.00% 3 Unsatisfactory 33.33% 5 Satisfactory 33.33% 5 Good 2 13.33% Very Good TOTAL 15

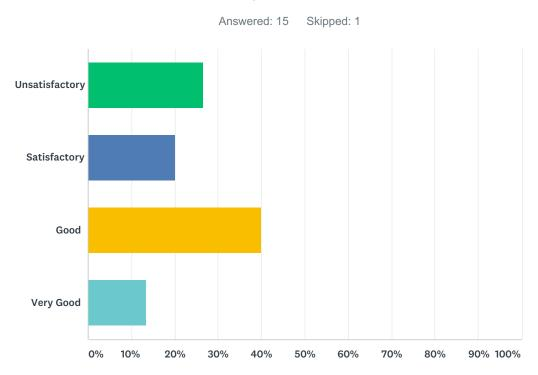
Q14 The Interest Generated by Teacher is

Q15 The Encouragement by the teacher for participation by students during the classes is



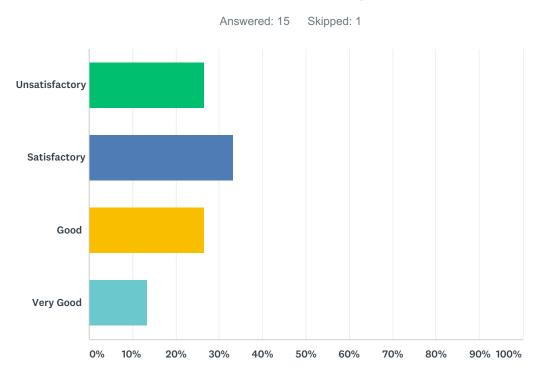
ANSWER CHOICES	RESPONSES	
Unsatisfactory	20.00%	3
Satisfactory	20.00%	3
Good	46.67%	7
Very Good	13.33%	2
TOTAL		15

Q16 The Ability to integrate course material with other courses in the programme is

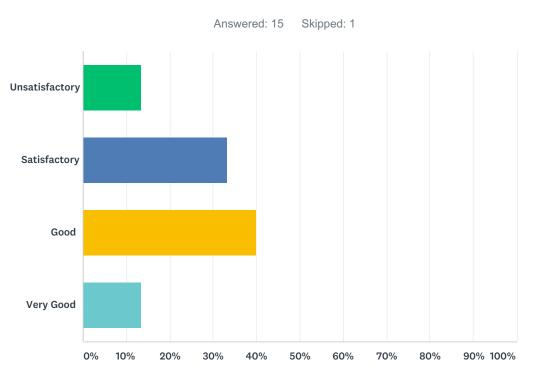


ANSWER CHOICES	RESPONSES	
Unsatisfactory	26.67%	4
Satisfactory	20.00%	3
Good	40.00%	6
Very Good	13.33%	2
TOTAL		15

Q17 The Ability to design tests/assignments/examinations, etc. to evaluate students' understanding of the course is



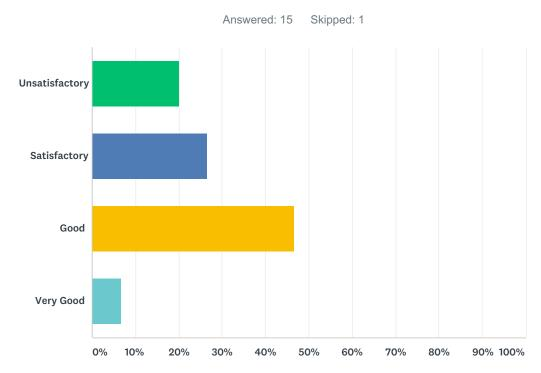
ANSWER CHOICES	RESPONSES	
Unsatisfactory	26.67%	4
Satisfactory	33.33%	5
Good	26.67%	4
Very Good	13.33%	2
TOTAL		15



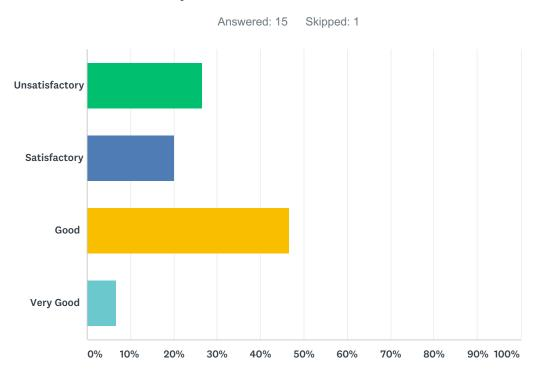
ANSWER CHOICES	RESPONSES	
Unsatisfactory	13.33%	2
Satisfactory	33.33%	5
Good	40.00%	6
Very Good	13.33%	2
TOTAL		15

Q18 The General behaviour and attitude is

Q19 The Accessibility of the teacher beyond the class hour is

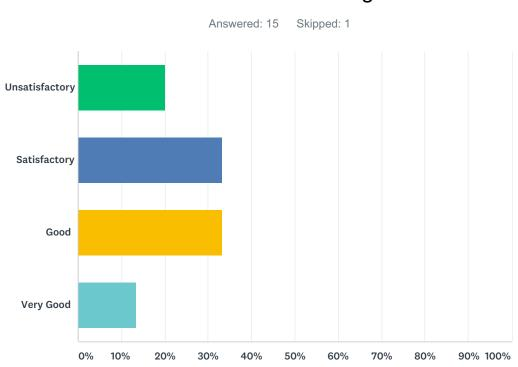


ANSWER CHOICES	RESPONSES	
Unsatisfactory	20.00%	3
Satisfactory	26.67%	4
Good	46.67%	7
Very Good	6.67%	1
TOTAL		15



ANSWER CHOICES RESPONSES 26.67% 4 Unsatisfactory 20.00% 3 Satisfactory 7 46.67% Good 6.67% 1 Very Good TOTAL 15

Q20 The Ability to act as an advisor and mentor is



ANSWER CHOICES	RESPONSES	
Unsatisfactory	20.00%	3
Satisfactory	33.33%	5
Good	33.33%	5
Very Good	13.33% 2	2
TOTAL	15	5

Q21 The Overall rating is