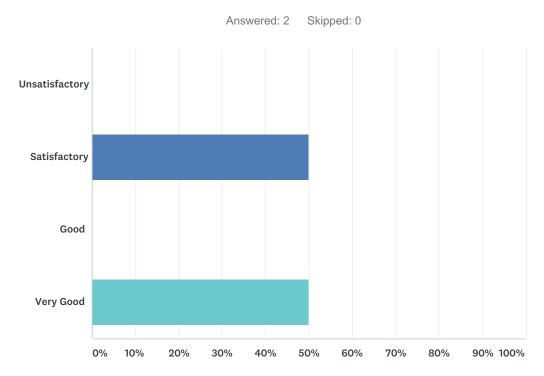
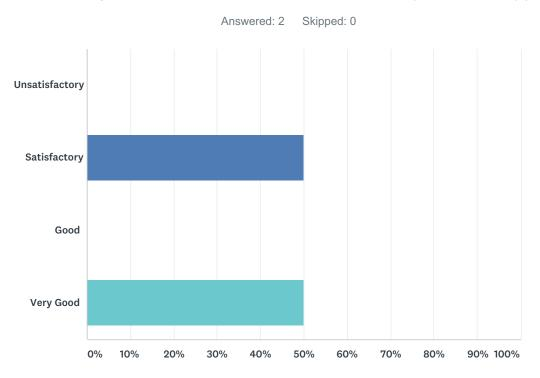
### Q1 1. What was Quality of the Academic Content of the course



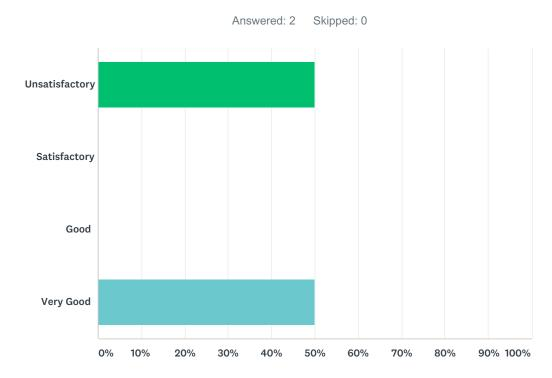
| ANSWER CHOICES | RESPONSES |   |
|----------------|-----------|---|
| Unsatisfactory | 0.00%     | 0 |
| Satisfactory   | 50.00%    | 1 |
| Good           | 0.00%     | 0 |
| Very Good      | 50.00%    | 1 |
| TOTAL          |           | 2 |

## Q2 What were the Learning Values from this course (in terms of knowledge, concepts, manual skills, analytical ability)?



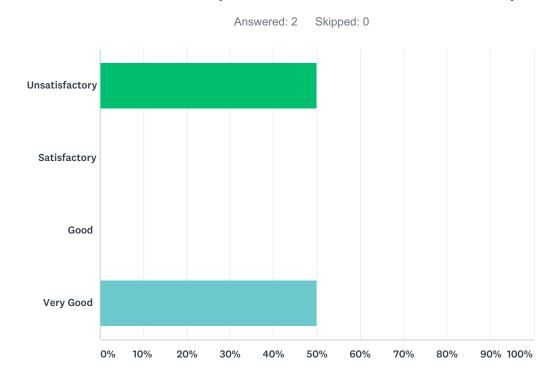
| ANSWER CHOICES | RESPONSES |   |
|----------------|-----------|---|
| Unsatisfactory | 0.00%     | 0 |
| Satisfactory   | 50.00%    | 1 |
| Good           | 0.00%     | 0 |
| Very Good      | 50.00%    | 1 |
| TOTAL          |           | 2 |

#### Q3 What was extent of coverage of the course in the class ?



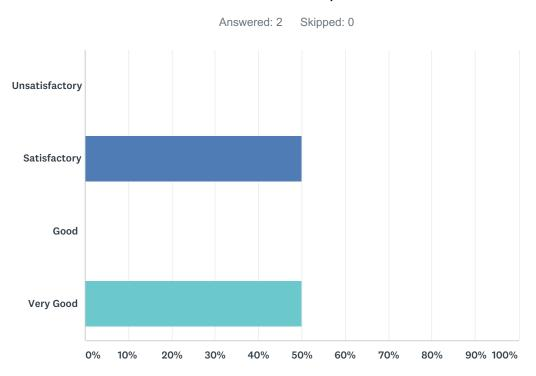
| ANSWER CHOICES | RESPONSES |   |
|----------------|-----------|---|
| Unsatisfactory | 50.00%    | 1 |
| Satisfactory   | 0.00%     | 0 |
| Good           | 0.00%     | 0 |
| Very Good      | 50.00%    | 1 |
| TOTAL          |           | 2 |

### Q4 What was the Availability and access to relevant library resources ?



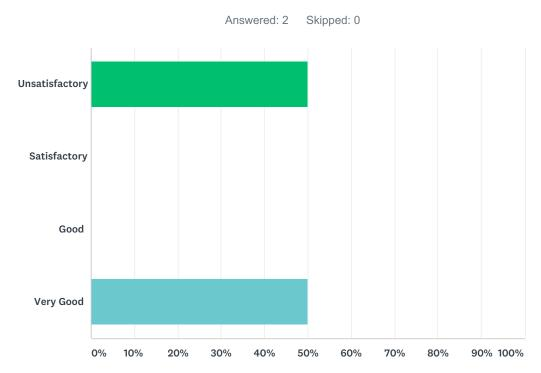
| ANSWER CHOICES | RESPONSES |   |
|----------------|-----------|---|
| Unsatisfactory | 50.00%    | 1 |
| Satisfactory   | 0.00%     | 0 |
| Good           | 0.00%     | 0 |
| Very Good      | 50.00%    | 1 |
| TOTAL          |           | 2 |

## Q5 What was the Availability and access to IT resources (lab, software, Internet, etc.)?



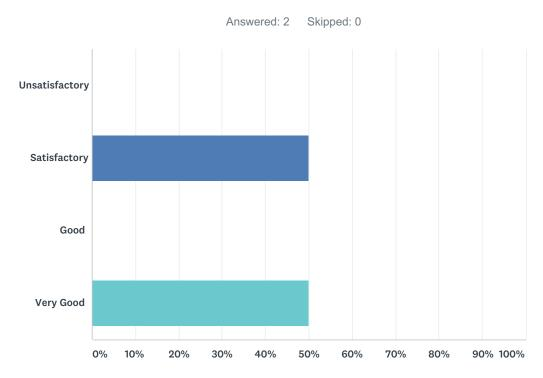
| ANSWER CHOICES | RESPONSES |   |
|----------------|-----------|---|
| Unsatisfactory | 0.00%     | 0 |
| Satisfactory   | 50.00%    | 1 |
| Good           | 0.00%     | 0 |
| Very Good      | 50.00%    | 1 |
| TOTAL          |           | 2 |

# Q6 What was the Relevance of the course in the context of overall program content



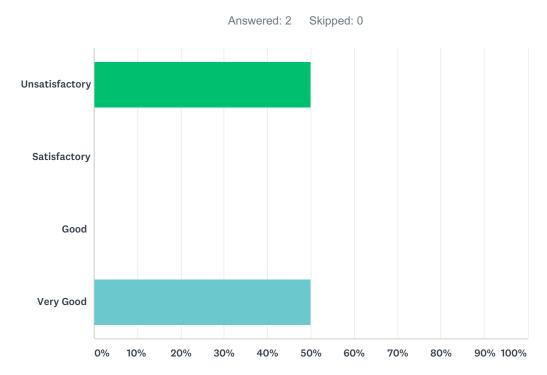
| ANSWER CHOICES | RESPONSES |   |
|----------------|-----------|---|
| Unsatisfactory | 50.00%    | 1 |
| Satisfactory   | 0.00%     | 0 |
| Good           | 0.00%     | 0 |
| Very Good      | 50.00%    | 1 |
| TOTAL          |           | 2 |

### Q7 What was the Relevance of the course to real life situations ?

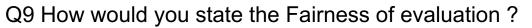


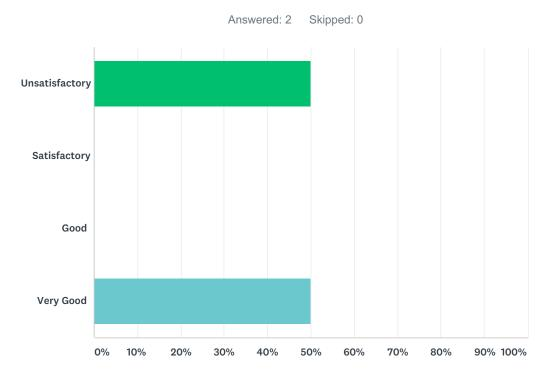
| ANSWER CHOICES | RESPONSES |   |
|----------------|-----------|---|
| Unsatisfactory | 0.00%     | 0 |
| Satisfactory   | 50.00%    | 1 |
| Good           | 0.00%     | 0 |
| Very Good      | 50.00%    | 1 |
| TOTAL          |           | 2 |

### Q8 What was the Quality of assignments/projects/tests ?

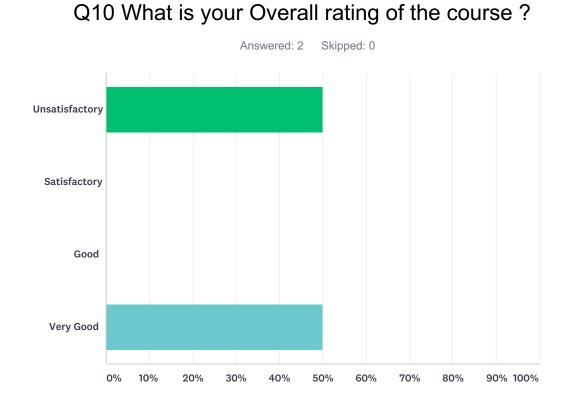


| ANSWER CHOICES | RESPONSES |   |
|----------------|-----------|---|
| Unsatisfactory | 50.00%    | 1 |
| Satisfactory   | 0.00%     | 0 |
| Good           | 0.00%     | 0 |
| Very Good      | 50.00%    | 1 |
| TOTAL          |           | 2 |





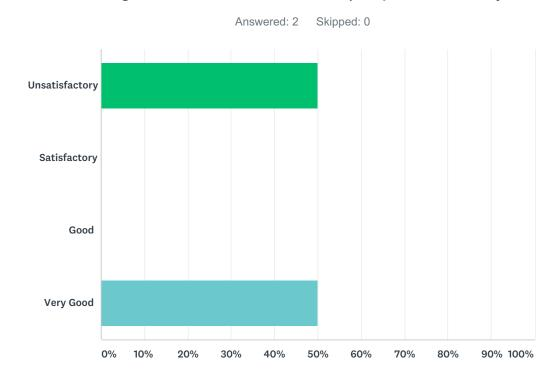
| ANSWER CHOICES | RESPONSES |   |
|----------------|-----------|---|
| Unsatisfactory | 50.00%    | 1 |
| Satisfactory   | 0.00%     | 0 |
| Good           | 0.00%     | 0 |
| Very Good      | 50.00%    | 1 |
| TOTAL          |           | 2 |



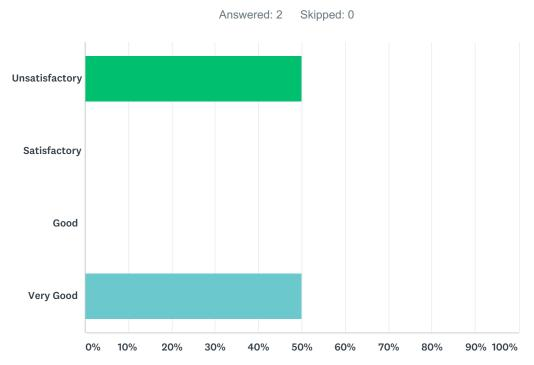
| ANSWER CHOICES | RESPONSES |   |
|----------------|-----------|---|
| Unsatisfactory | 50.00%    | 1 |
| Satisfactory   | 0.00%     | 0 |
| Good           | 0.00%     | 0 |
| Very Good      | 50.00%    | 1 |
| TOTAL          |           | 2 |

#### 10 / 21

### Q11 The Knowledge-base of the teacher (as perceived by the student) is

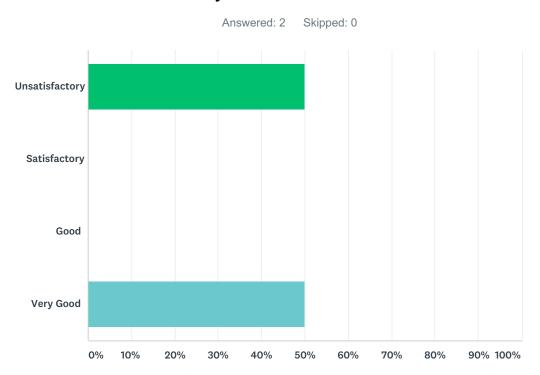


| ANSWER CHOICES | RESPONSES |   |
|----------------|-----------|---|
| Unsatisfactory | 50.00%    | 1 |
| Satisfactory   | 0.00%     | 0 |
| Good           | 0.00%     | 0 |
| Very Good      | 50.00%    | 1 |
| TOTAL          |           | 2 |



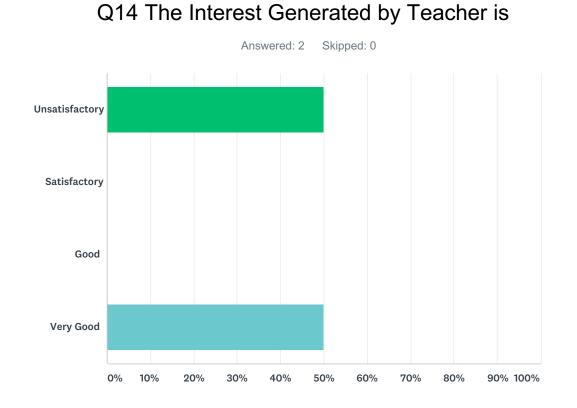
| ANSWER CHOICES | RESPONSES |   |
|----------------|-----------|---|
| Unsatisfactory | 50.00%    | 1 |
| Satisfactory   | 0.00%     | 0 |
| Good           | 0.00%     | 0 |
| Very Good      | 50.00%    | 1 |
| TOTAL          |           | 2 |

#### Q12 The Communication skills of the teacher is



| ANSWER CHOICES | RESPONSES |   |
|----------------|-----------|---|
| Unsatisfactory | 50.00%    | 1 |
| Satisfactory   | 0.00%     | 0 |
| Good           | 0.00%     | 0 |
| Very Good      | 50.00%    | 1 |
| TOTAL          |           | 2 |

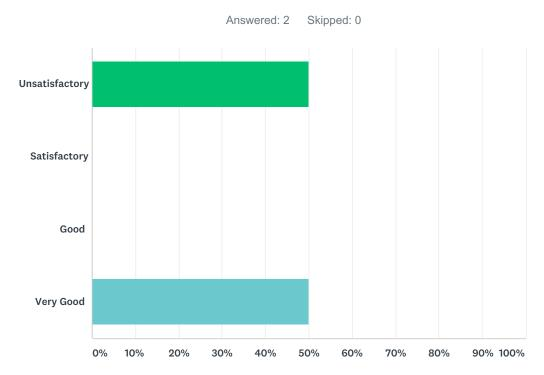
### Q13 The Sincerity/Commitment of the teacher is



| ANSWER CHOICES | RESPONSES |   |
|----------------|-----------|---|
| Unsatisfactory | 50.00%    | 1 |
| Satisfactory   | 0.00%     | 0 |
| Good           | 0.00%     | 0 |
| Very Good      | 50.00%    | 1 |
| TOTAL          |           | 2 |

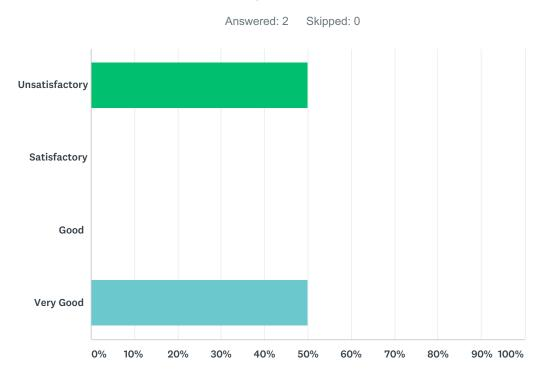
#### 14 / 21

# Q15 The Encouragement by the teacher for participation by students during the classes is



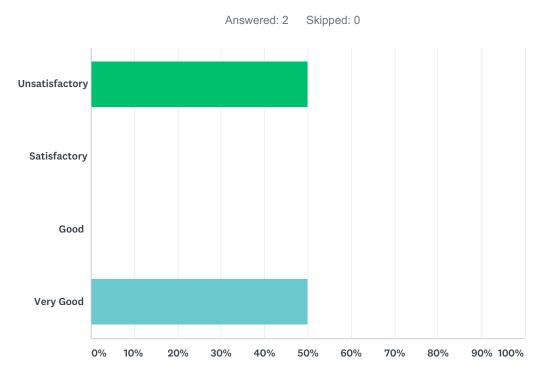
| ANSWER CHOICES | RESPONSES |   |
|----------------|-----------|---|
| Unsatisfactory | 50.00%    | 1 |
| Satisfactory   | 0.00%     | 0 |
| Good           | 0.00%     | 0 |
| Very Good      | 50.00%    | 1 |
| TOTAL          |           | 2 |

# Q16 The Ability to integrate course material with other courses in the programme is

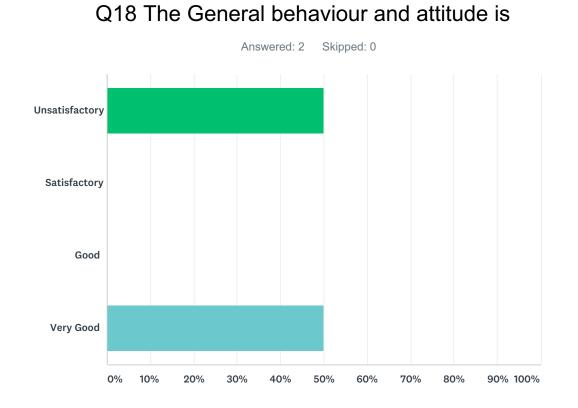


| ANSWER CHOICES | RESPONSES |   |
|----------------|-----------|---|
| Unsatisfactory | 50.00%    | 1 |
| Satisfactory   | 0.00%     | 0 |
| Good           | 0.00%     | 0 |
| Very Good      | 50.00%    | 1 |
| TOTAL          |           | 2 |

# Q17 The Ability to design tests/assignments/examinations, etc. to evaluate students' understanding of the course is

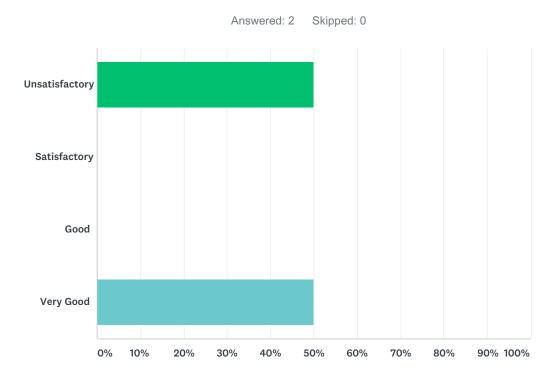


| ANSWER CHOICES | RESPONSES |   |
|----------------|-----------|---|
| Unsatisfactory | 50.00%    | 1 |
| Satisfactory   | 0.00%     | 0 |
| Good           | 0.00%     | 0 |
| Very Good      | 50.00%    | 1 |
| TOTAL          |           | 2 |

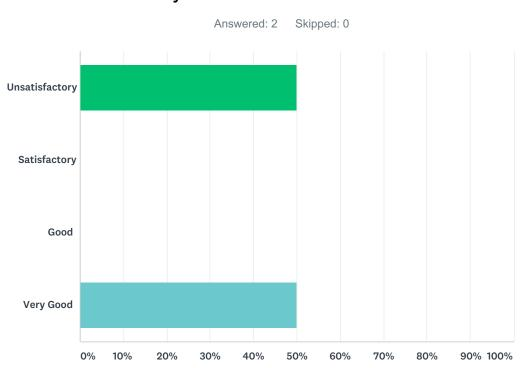


| ANSWER CHOICES | RESPONSES |   |
|----------------|-----------|---|
| Unsatisfactory | 50.00%    | 1 |
| Satisfactory   | 0.00%     | 0 |
| Good           | 0.00%     | 0 |
| Very Good      | 50.00%    | 1 |
| TOTAL          |           | 2 |

### Q19 The Accessibility of the teacher beyond the class hour is

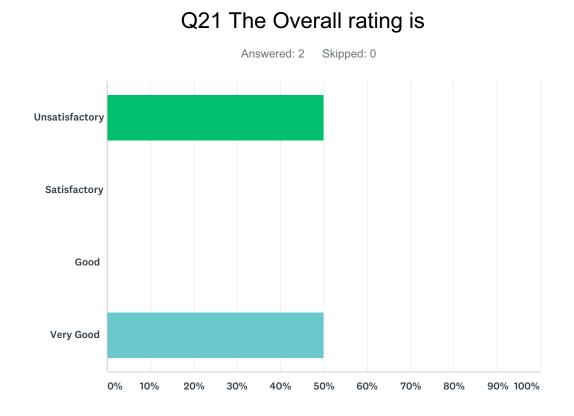


| ANSWER CHOICES | RESPONSES |   |
|----------------|-----------|---|
| Unsatisfactory | 50.00%    | 1 |
| Satisfactory   | 0.00%     | 0 |
| Good           | 0.00%     | 0 |
| Very Good      | 50.00%    | 1 |
| TOTAL          |           | 2 |



| ANSWER CHOICES | RESPONSES |   |
|----------------|-----------|---|
| Unsatisfactory | 50.00%    | 1 |
| Satisfactory   | 0.00%     | 0 |
| Good           | 0.00%     | 0 |
| Very Good      | 50.00%    | 1 |
| TOTAL          |           | 2 |

## Q20 The Ability to act as an advisor and mentor is



| ANSWER CHOICES | RESPONSES |   |
|----------------|-----------|---|
| Unsatisfactory | 50.00%    | 1 |
| Satisfactory   | 0.00%     | 0 |
| Good           | 0.00%     | 0 |
| Very Good      | 50.00%    | 1 |
| TOTAL          |           | 2 |

#### 21/21