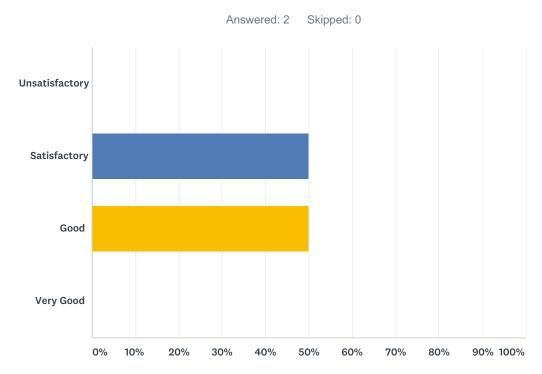
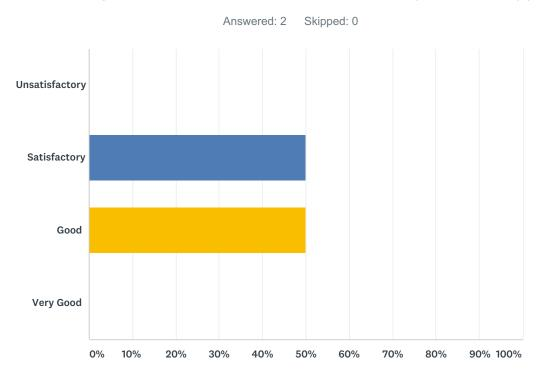
#### Q1 1. What was Quality of the Academic Content of the course



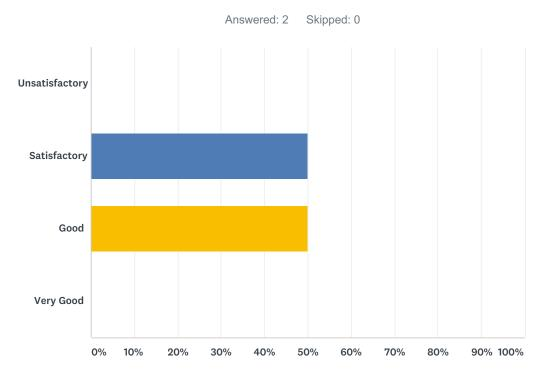
ANSWER CHOICES	RESPONSES	
Unsatisfactory	0.00%	0
Satisfactory	50.00%	1
Good	50.00%	1
Very Good	0.00%	0
TOTAL		2

## Q2 What were the Learning Values from this course (in terms of knowledge, concepts, manual skills, analytical ability)?



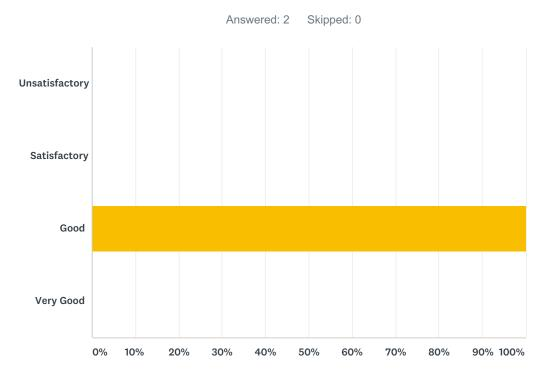
ANSWER CHOICES	RESPONSES	
Unsatisfactory	0.00%	0
Satisfactory	50.00%	1
Good	50.00%	1
Very Good	0.00%	0
TOTAL		2

#### Q3 What was extent of coverage of the course in the class ?



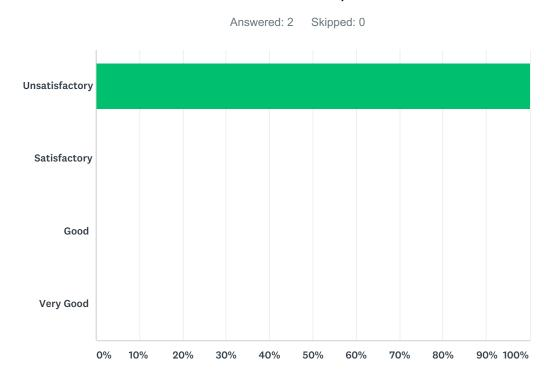
ANSWER CHOICES	RESPONSES	
Unsatisfactory	0.00%	0
Satisfactory	50.00%	1
Good	50.00%	1
Very Good	0.00%	0
TOTAL		2

### Q4 What was the Availability and access to relevant library resources ?



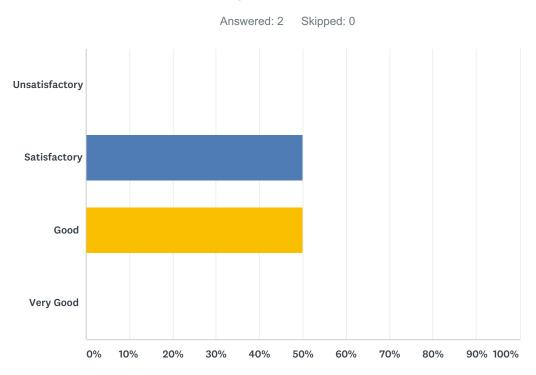
ANSWER CHOICES	RESPONSES	
Unsatisfactory	0.00%	0
Satisfactory	0.00%	0
Good	100.00%	2
Very Good	0.00%	0
TOTAL		2

## Q5 What was the Availability and access to IT resources (lab, software, Internet, etc.)?



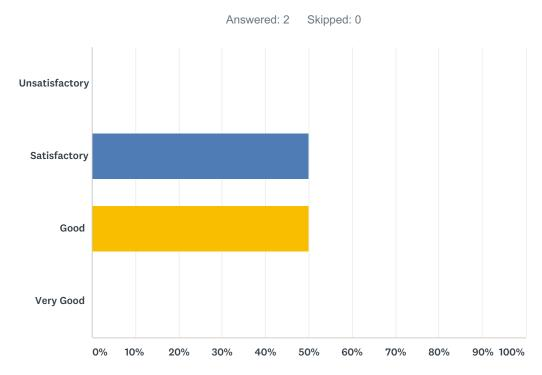
ANSWER CHOICES	RESPONSES	
Unsatisfactory	100.00%	2
Satisfactory	0.00%	0
Good	0.00%	0
Very Good	0.00%	0
TOTAL		2

# Q6 What was the Relevance of the course in the context of overall program content



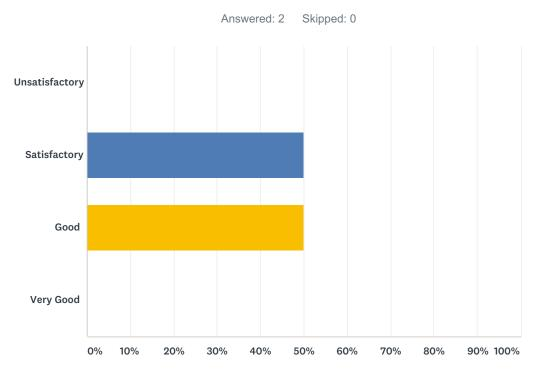
ANSWER CHOICES	RESPONSES	
Unsatisfactory	0.00%	0
Satisfactory	50.00%	1
Good	50.00%	1
Very Good	0.00%	0
TOTAL		2

#### Q7 What was the Relevance of the course to real life situations ?

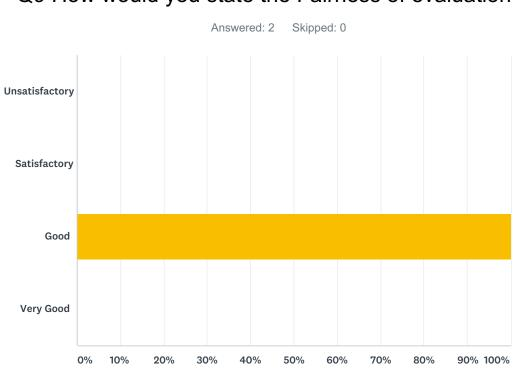


ANSWER CHOICES	RESPONSES	
Unsatisfactory	0.00%	0
Satisfactory	50.00%	1
Good	50.00%	1
Very Good	0.00%	0
TOTAL		2

### Q8 What was the Quality of assignments/projects/tests ?

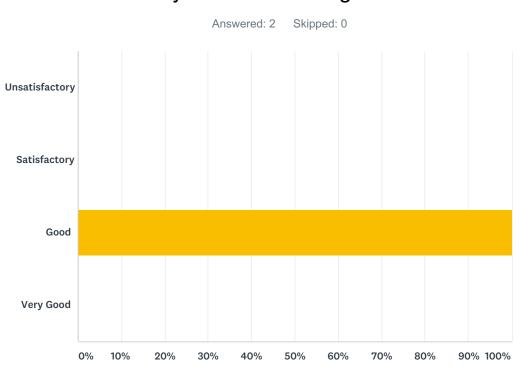


ANSWER CHOICES	RESPONSES	
Unsatisfactory	0.00%	0
Satisfactory	50.00%	1
Good	50.00%	1
Very Good	0.00%	0
TOTAL		2



ANSWER CHOICES	RESPONSES	
Unsatisfactory	0.00%	0
Satisfactory	0.00%	0
Good	100.00%	2
Very Good	0.00%	0
TOTAL		2

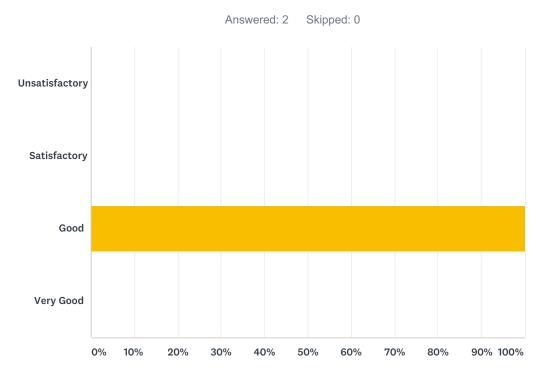
#### Q9 How would you state the Fairness of evaluation ?



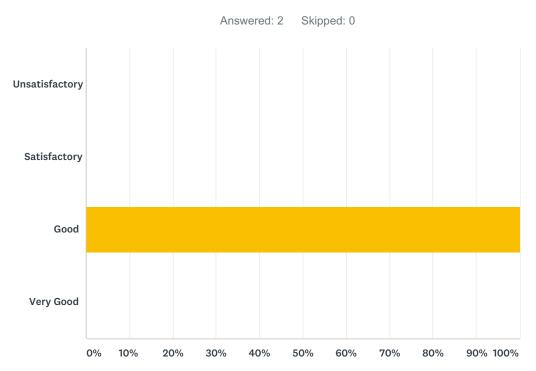
ANSWER CHOICES	RESPONSES	
Unsatisfactory	0.00%	0
Satisfactory	0.00%	0
Good	100.00%	2
Very Good	0.00%	0
TOTAL		2

#### Q10 What is your Overall rating of the course ?

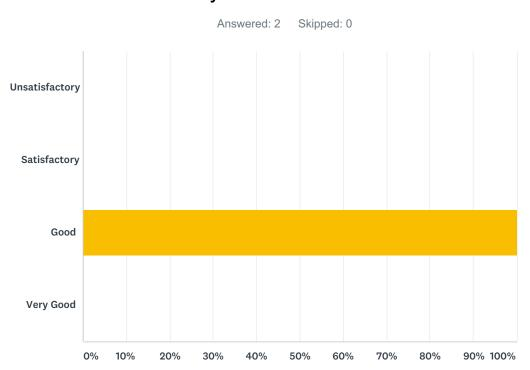
## Q11 The Knowledge-base of the teacher (as perceived by the student) is



ANSWER CHOICES	RESPONSES	
Unsatisfactory	0.00%	0
Satisfactory	0.00%	0
Good	100.00%	2
Very Good	0.00%	0
TOTAL		2

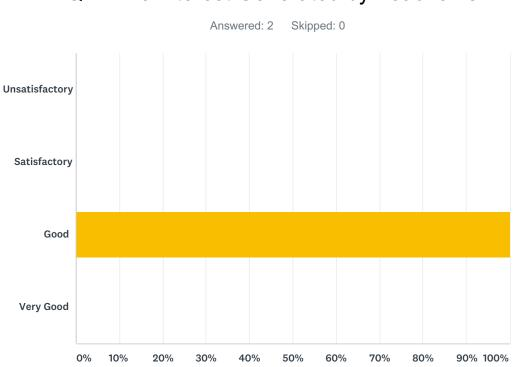


ANSWER CHOICES	RESPONSES	
Unsatisfactory	0.00%	0
Satisfactory	0.00%	0
Good	100.00%	2
Very Good	0.00%	0
TOTAL		2



ANSWER CHOICES	RESPONSES	
Unsatisfactory	0.00%	0
Satisfactory	0.00%	0
Good	100.00%	2
Very Good	0.00%	0
TOTAL		2

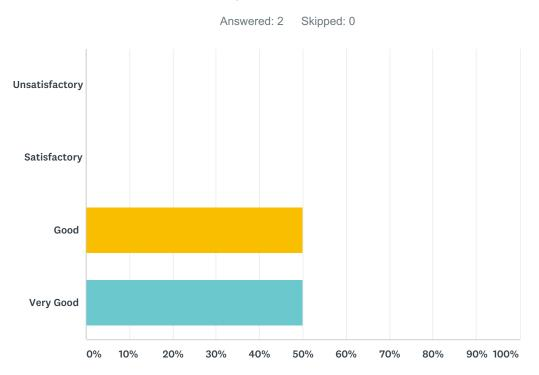
### Q13 The Sincerity/Commitment of the teacher is



ANSWER CHOICES	RESPONSES	
Unsatisfactory	0.00%	0
Satisfactory	0.00%	0
Good	100.00%	2
Very Good	0.00%	0
TOTAL		2

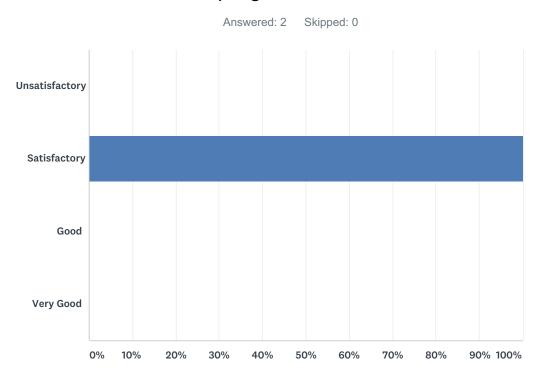
#### Q14 The Interest Generated by Teacher is

# Q15 The Encouragement by the teacher for participation by students during the classes is



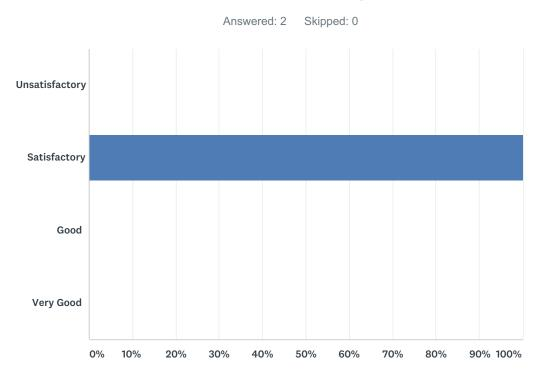
ANSWER CHOICES	RESPONSES	
Unsatisfactory	0.00%	0
Satisfactory	0.00%	0
Good	50.00%	1
Very Good	50.00%	1
TOTAL		2

## Q16 The Ability to integrate course material with other courses in the programme is

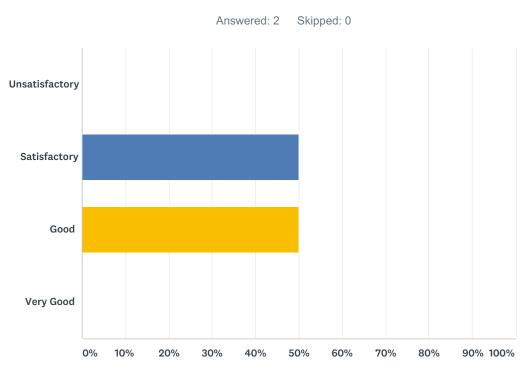


ANSWER CHOICES	RESPONSES	
Unsatisfactory	0.00%	0
Satisfactory	100.00%	2
Good	0.00%	0
Very Good	0.00%	0
TOTAL		2

## Q17 The Ability to design tests/assignments/examinations, etc. to evaluate students' understanding of the course is



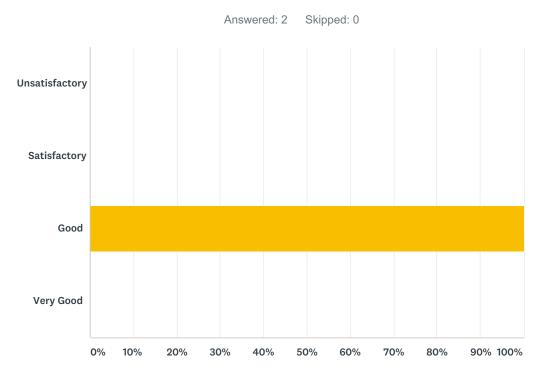
ANSWER CHOICES	RESPONSES	
Unsatisfactory	0.00%	0
Satisfactory	100.00%	2
Good	0.00%	0
Very Good	0.00%	0
TOTAL		2



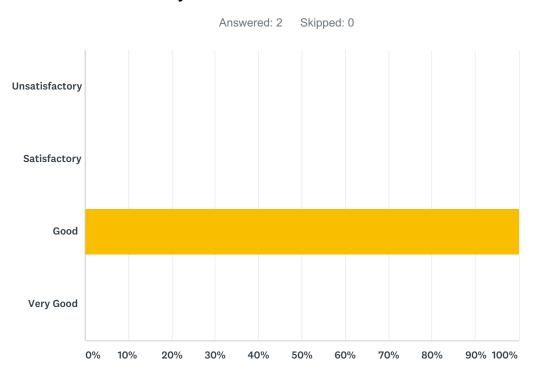
Q18 The General bel	naviour and attitude is
---------------------	-------------------------

ANSWER CHOICES	RESPONSES	
Unsatisfactory	0.00%	0
Satisfactory	50.00%	1
Good	50.00%	1
Very Good	0.00%	0
TOTAL		2

### Q19 The Accessibility of the teacher beyond the class hour is

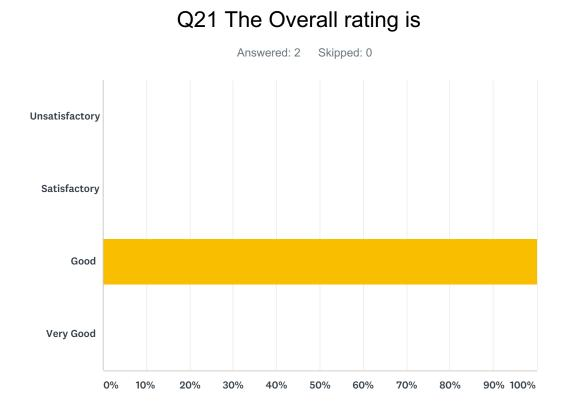


ANSWER CHOICES	RESPONSES	
Unsatisfactory	0.00%	0
Satisfactory	0.00%	0
Good	100.00%	2
Very Good	0.00%	0
TOTAL		2



ANSWER CHOICES	RESPONSES	
Unsatisfactory	0.00%	0
Satisfactory	0.00%	0
Good	100.00%	2
Very Good	0.00%	0
TOTAL		2

#### Q20 The Ability to act as an advisor and mentor is



ANSWER CHOICES	RESPONSES	
Unsatisfactory	0.00%	0
Satisfactory	0.00%	0
Good	100.00%	2
Very Good	0.00%	0
TOTAL		2