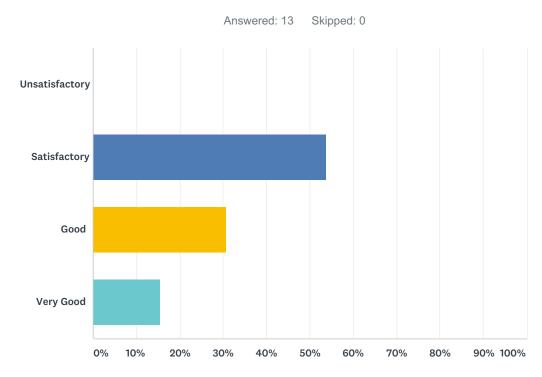
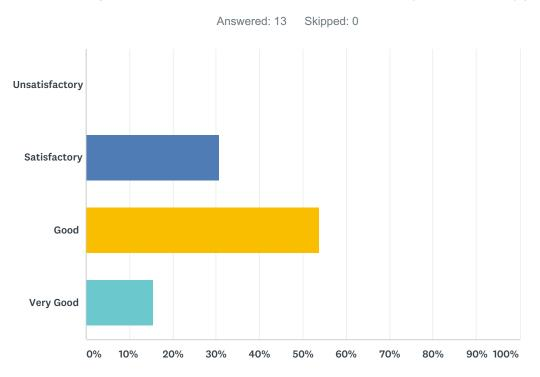
Q1 1. What was Quality of the Academic Content of the course



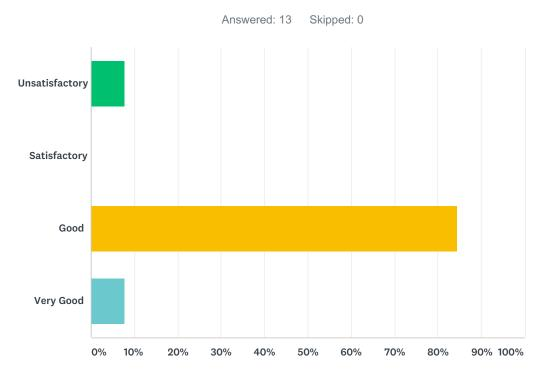
ANSWER CHOICES	RESPONSES	
Unsatisfactory	0.00%	0
Satisfactory	53.85%	7
Good	30.77%	4
Very Good	15.38%	2
TOTAL		13

Q2 What were the Learning Values from this course (in terms of knowledge, concepts, manual skills, analytical ability)?



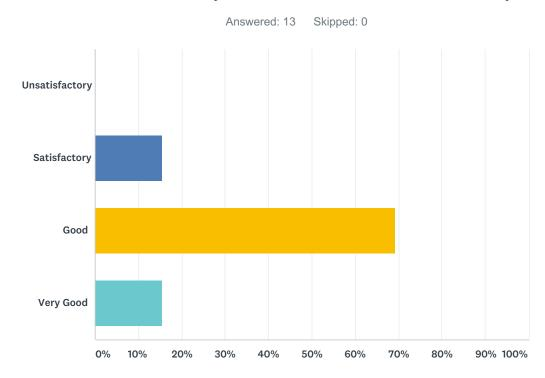
ANSWER CHOICES	RESPONSES	
Unsatisfactory	0.00%	0
Satisfactory	30.77%	4
Good	53.85%	7
Very Good	15.38%	2
TOTAL		13

Q3 What was extent of coverage of the course in the class ?



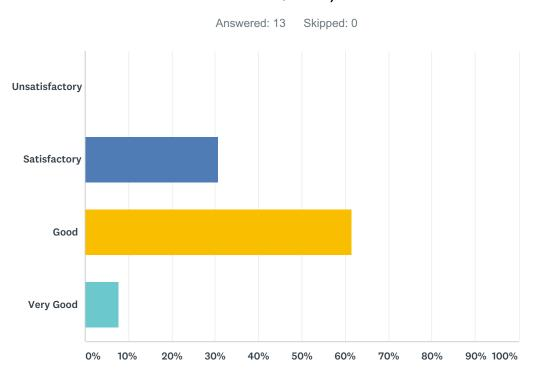
ANSWER CHOICES	RESPONSES	
Unsatisfactory	7.69%	1
Satisfactory	0.00%	0
Good	84.62%	11
Very Good	7.69%	1
TOTAL		13

Q4 What was the Availability and access to relevant library resources ?



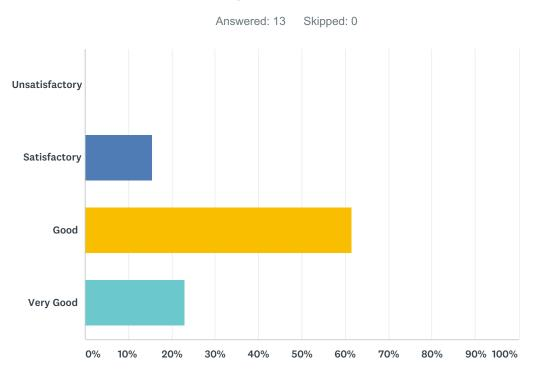
ANSWER CHOICES	RESPONSES	
Unsatisfactory	0.00%	0
Satisfactory	15.38%	2
Good	69.23%	9
Very Good	15.38%	2
TOTAL		13

Q5 What was the Availability and access to IT resources (lab, software, Internet, etc.)?



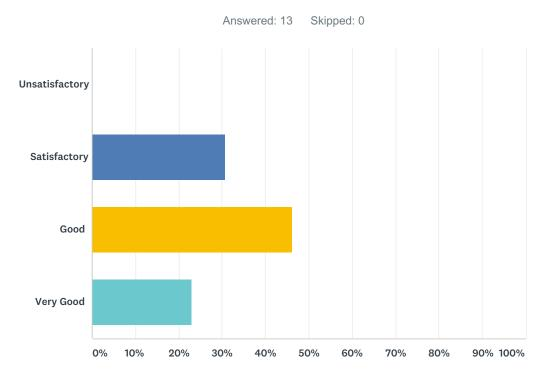
ANSWER CHOICES	RESPONSES	
Unsatisfactory	0.00%	0
Satisfactory	30.77%	4
Good	61.54%	8
Very Good	7.69%	1
TOTAL		13

Q6 What was the Relevance of the course in the context of overall program content



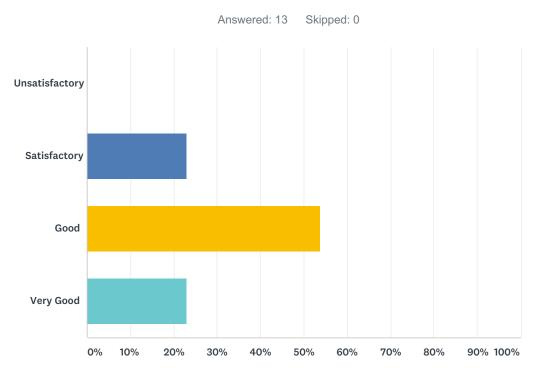
ANSWER CHOICES	RESPONSES	
Unsatisfactory	0.00%	0
Satisfactory	15.38%	2
Good	61.54%	8
Very Good	23.08%	3
TOTAL		13

Q7 What was the Relevance of the course to real life situations ?

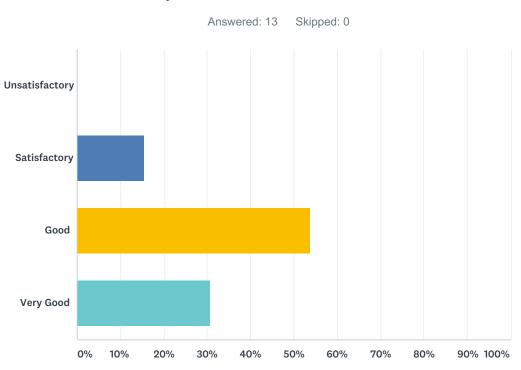


ANSWER CHOICES	RESPONSES	
Unsatisfactory	0.00%	0
Satisfactory	30.77%	4
Good	46.15%	6
Very Good	23.08%	3
TOTAL	1	13

Q8 What was the Quality of assignments/projects/tests ?

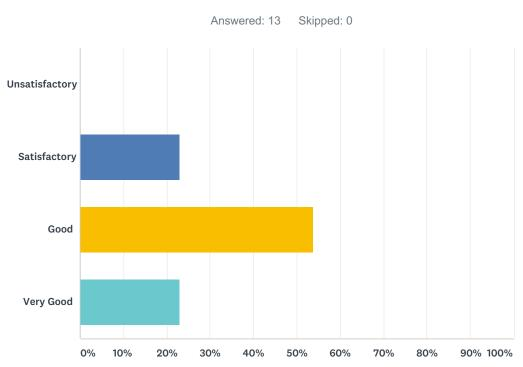


ANSWER CHOICES	RESPONSES	
Unsatisfactory	0.00%	0
Satisfactory	23.08%	3
Good	53.85%	7
Very Good	23.08%	3
TOTAL		13



ANSWER CHOICES	RESPONSES	
Unsatisfactory	0.00%	0
Satisfactory	15.38%	2
Good	53.85%	7
Very Good	30.77%	4
TOTAL		13

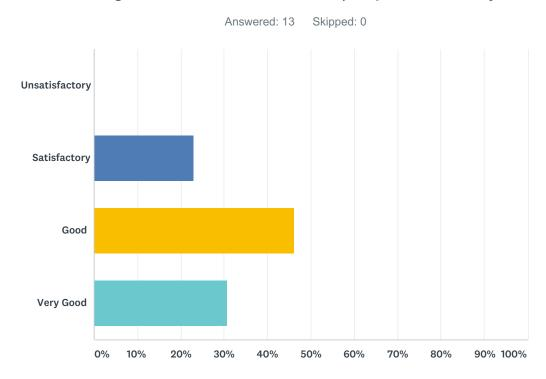
Q9 How would you state the Fairness of evaluation ?



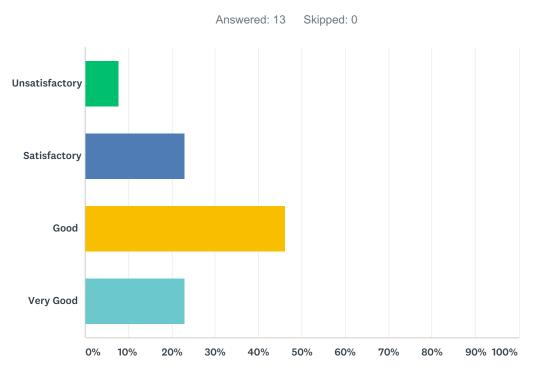
ANSWER CHOICES	RESPONSES	
Unsatisfactory	0.00%	0
Satisfactory	23.08%	3
Good	53.85%	7
Very Good	23.08%	3
TOTAL	1	13

Q10 What is your Overall rating of the course ?

Q11 The Knowledge-base of the teacher (as perceived by the student) is

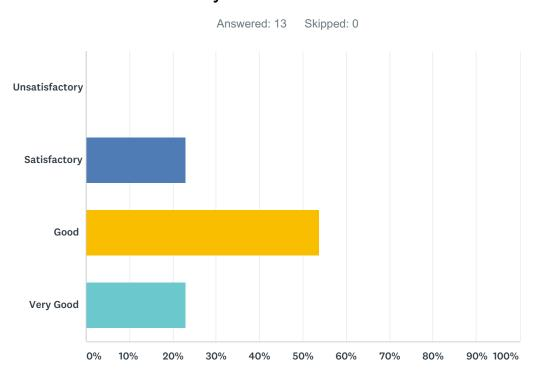


ANSWER CHOICES	RESPONSES	
Unsatisfactory	0.00%	0
Satisfactory	23.08%	3
Good	46.15%	6
Very Good	30.77%	4
TOTAL		13

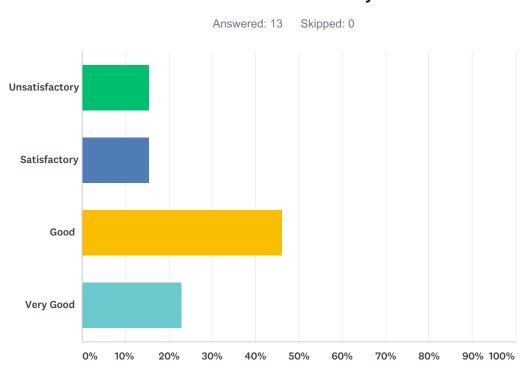


Q12 The Communication skills of the teacher is
--

ANSWER CHOICES	RESPONSES	
Unsatisfactory	7.69%	1
Satisfactory	23.08%	3
Good	46.15%	6
Very Good	23.08%	3
TOTAL		13



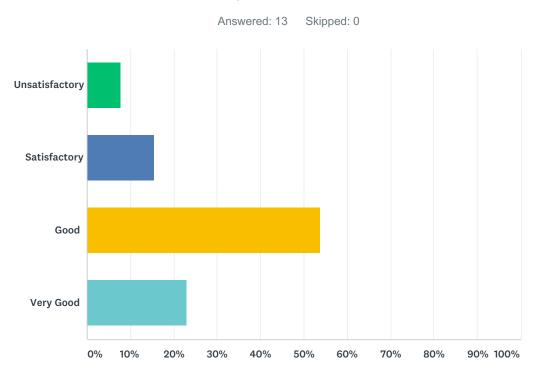
ANSWER CHOICES	RESPONSES	
Unsatisfactory	0.00%	0
Satisfactory	23.08%	3
Good	53.85%	7
Very Good	23.08%	3
TOTAL		13



ANSWER CHOICES	RESPONSES	
Unsatisfactory	15.38%	2
Satisfactory	15.38%	2
Good	46.15%	6
Very Good	23.08%	3
TOTAL		13

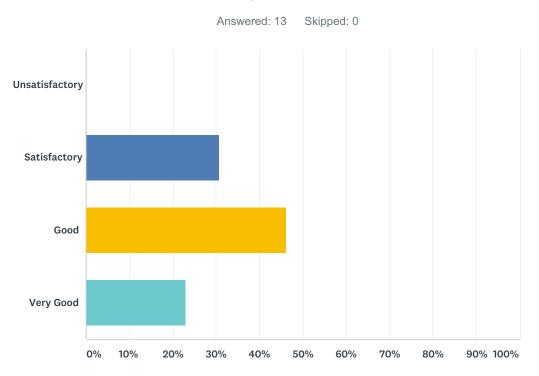
Q14 The Interest Generated by Teacher is

Q15 The Encouragement by the teacher for participation by students during the classes is



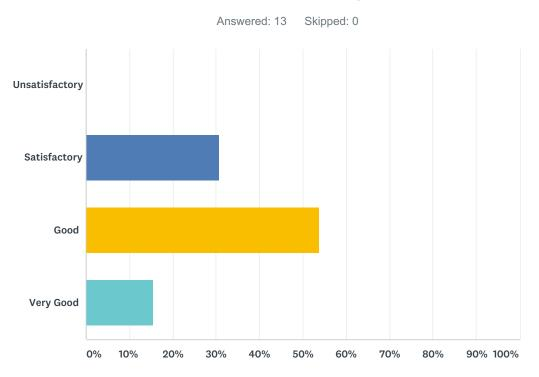
ANSWER CHOICES	RESPONSES	
Unsatisfactory	7.69%	1
Satisfactory	15.38%	2
Good	53.85%	7
Very Good	23.08%	3
TOTAL		13

Q16 The Ability to integrate course material with other courses in the programme is

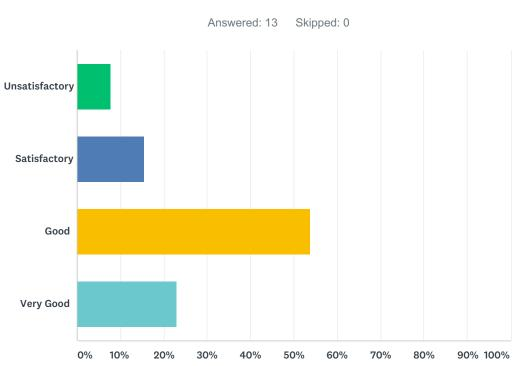


ANSWER CHOICES	RESPONSES	
Unsatisfactory	0.00%	0
Satisfactory	30.77%	4
Good	46.15%	6
Very Good	23.08%	3
TOTAL		13

Q17 The Ability to design tests/assignments/examinations, etc. to evaluate students' understanding of the course is



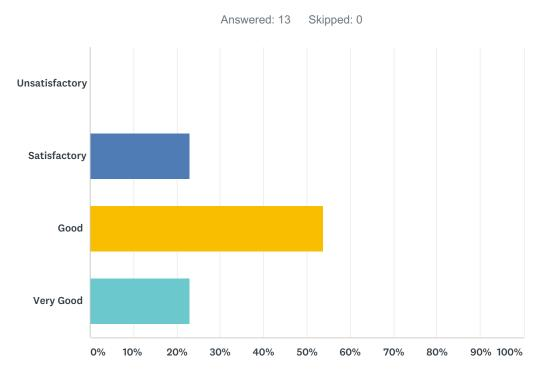
ANSWER CHOICES	RESPONSES	
Unsatisfactory	0.00%	0
Satisfactory	30.77%	4
Good	53.85%	7
Very Good	15.38%	2
TOTAL		13



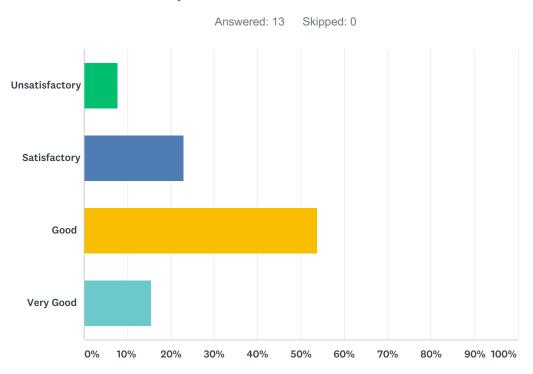
ANSWER CHOICES	RESPONSES	
Unsatisfactory	7.69%	1
Satisfactory	15.38%	2
Good	53.85%	7
Very Good	23.08%	3
TOTAL		13

Q18 The General behaviour and attitude is

Q19 The Accessibility of the teacher beyond the class hour is

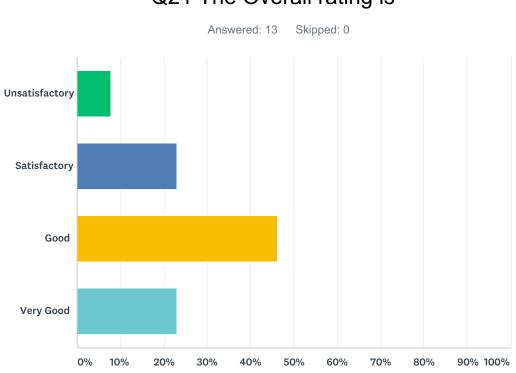


ANSWER CHOICES	RESPONSES	
Unsatisfactory	0.00%	0
Satisfactory	23.08%	3
Good	53.85%	7
Very Good	23.08%	3
TOTAL		13



ANSWER CHOICES	RESPONSES	
Unsatisfactory	7.69%	1
Satisfactory	23.08%	3
Good	53.85%	7
Very Good	15.38%	2
TOTAL		13

Q20 The Ability to act as an advisor and mentor is



ANSWER CHOICES	RESPONSES	
Unsatisfactory	7.69%	1
Satisfactory	23.08%	3
Good	46.15%	6
Very Good	23.08%	3
TOTAL		13

Q21 The Overall rating is