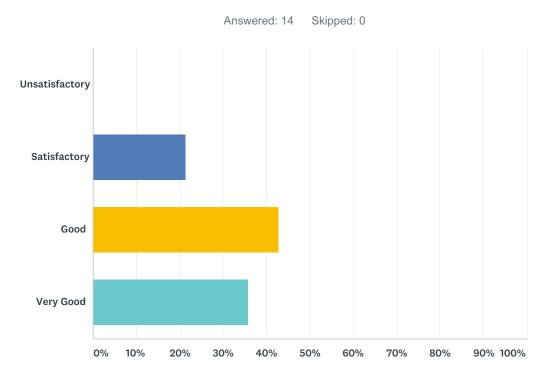
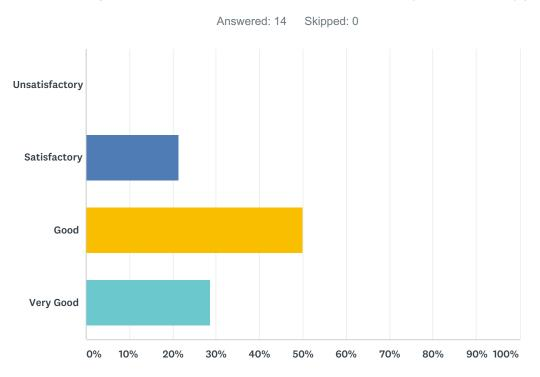
Q1 1. What was Quality of the Academic Content of the course



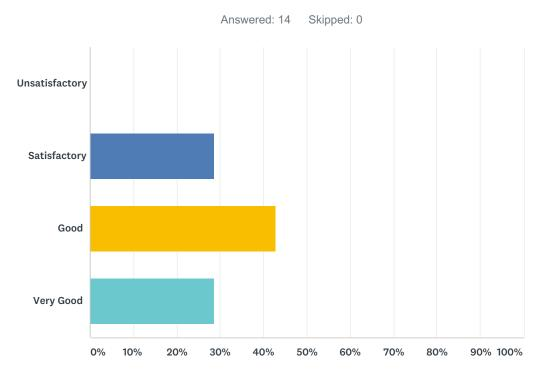
ANSWER CHOICES	RESPONSES	
Unsatisfactory	0.00%	0
Satisfactory	21.43%	3
Good	42.86%	6
Very Good	35.71%	5
TOTAL		14

Q2 What were the Learning Values from this course (in terms of knowledge, concepts, manual skills, analytical ability)?



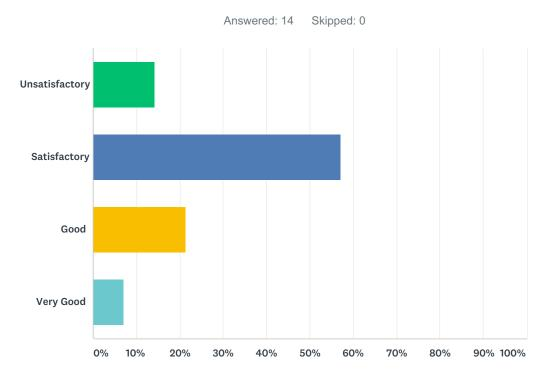
ANSWER CHOICES	RESPONSES	
Unsatisfactory	0.00%	0
Satisfactory	21.43%	3
Good	50.00%	7
Very Good	28.57%	4
TOTAL		14

Q3 What was extent of coverage of the course in the class ?



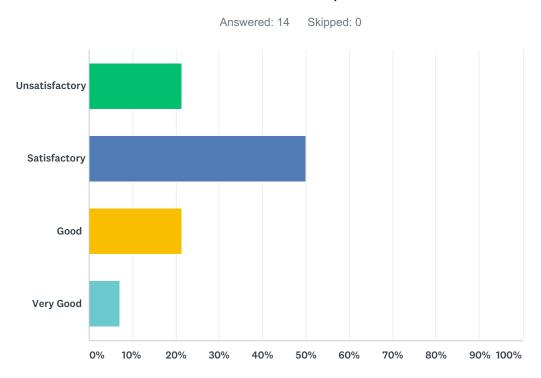
ANSWER CHOICES	RESPONSES	
Unsatisfactory	0.00%	0
Satisfactory	28.57%	4
Good	42.86%	6
Very Good	28.57%	4
TOTAL		14

Q4 What was the Availability and access to relevant library resources ?



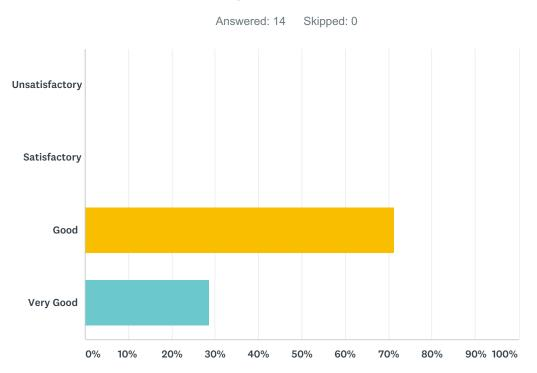
ANSWER CHOICES	RESPONSES	
Unsatisfactory	14.29%	2
Satisfactory	57.14%	8
Good	21.43%	3
Very Good	7.14%	1
TOTAL		14

Q5 What was the Availability and access to IT resources (lab, software, Internet, etc.)?



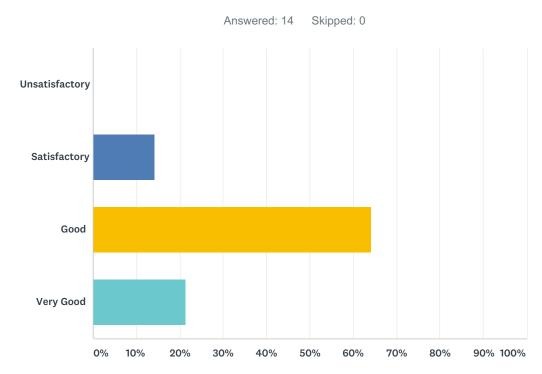
ANSWER CHOICES	RESPONSES	
Unsatisfactory	21.43%	3
Satisfactory	50.00%	7
Good	21.43%	3
Very Good	7.14%	1
TOTAL		14

Q6 What was the Relevance of the course in the context of overall program content



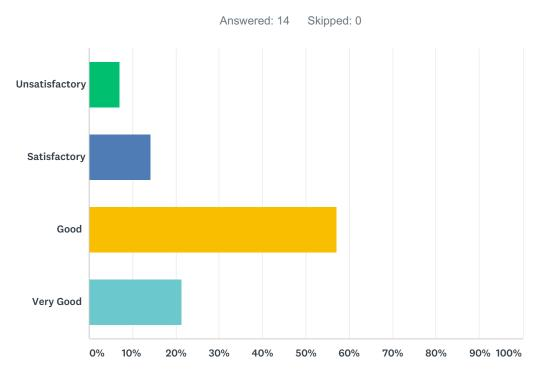
ANSWER CHOICES	RESPONSES	
Unsatisfactory	0.00%	0
Satisfactory	0.00%	0
Good	71.43%	10
Very Good	28.57%	4
TOTAL		14

Q7 What was the Relevance of the course to real life situations ?

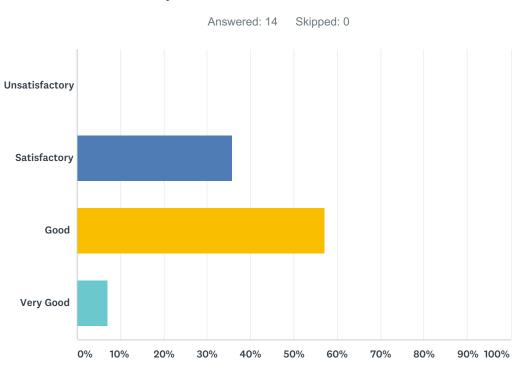


ANSWER CHOICES	RESPONSES	
Unsatisfactory	0.00%	0
Satisfactory	14.29%	2
Good	64.29%	9
Very Good	21.43%	3
TOTAL		14

Q8 What was the Quality of assignments/projects/tests ?

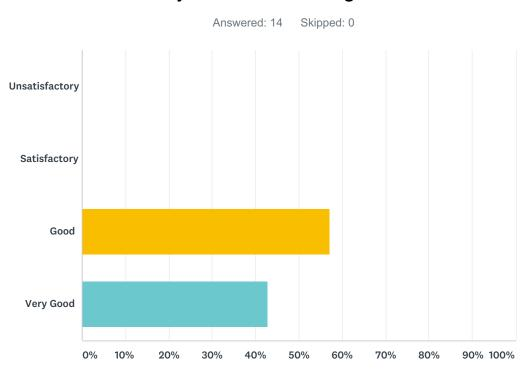


ANSWER CHOICES	RESPONSES	
Unsatisfactory	7.14%	1
Satisfactory	14.29%	2
Good	57.14%	8
Very Good	21.43%	3
TOTAL		14



ANSWER CHOICES	RESPONSES
Unsatisfactory	0.00% 0
Satisfactory	35.71% 5
Good	57.14% 8
Very Good	7.14% 1
TOTAL	14

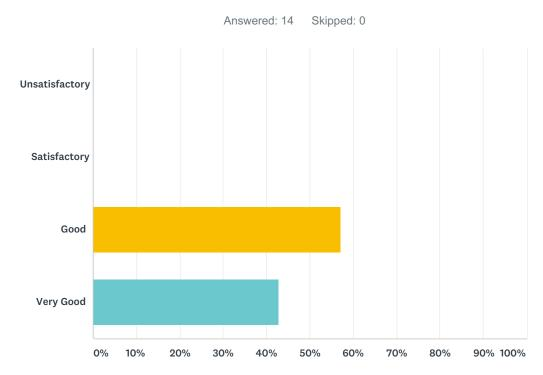
Q9 How would you state the Fairness of evaluation ?



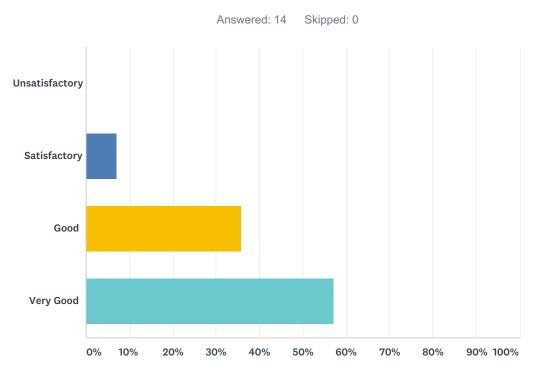
ANSWER CHOICES	RESPONSES	
Unsatisfactory	0.00% 0	
Satisfactory	0.00% 0	
Good	57.14% 8	,
Very Good	42.86% 6	
TOTAL	14	

Q10 What is your Overall rating of the course ?

Q11 The Knowledge-base of the teacher (as perceived by the student) is

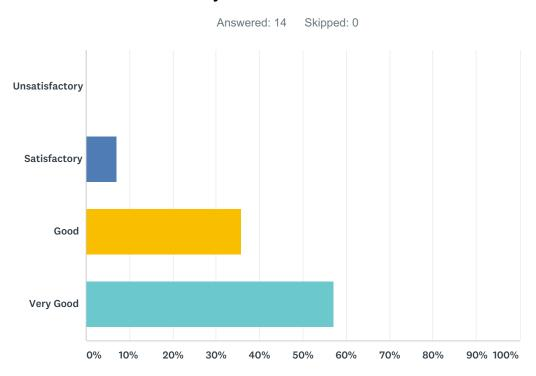


ANSWER CHOICES	RESPONSES	
Unsatisfactory	0.00%	0
Satisfactory	0.00%	0
Good	57.14% 8	8
Very Good	42.86%	6
TOTAL	14	4



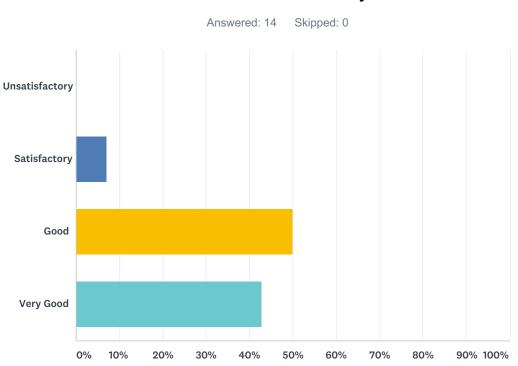
Q12 The Comn	nunication	skills of t	he teacher is

ANSWER CHOICES	RESPONSES	
Unsatisfactory	0.00%	0
Satisfactory	7.14%	1
Good	35.71%	5
Very Good	57.14%	8
TOTAL		14



ANSWER CHOICES	RESPONSES	
Unsatisfactory	0.00%	0
Satisfactory	7.14%	1
Good	35.71%	5
Very Good	57.14%	8
TOTAL		14

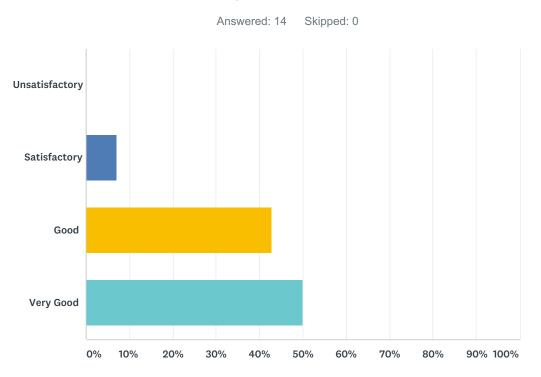
Q13 The Sincerity/Commitment of the teacher is



ANSWER CHOICES	RESPONSES	
Unsatisfactory	0.00%	0
Satisfactory	7.14%	1
Good	50.00%	7
Very Good	42.86%	6
TOTAL		14

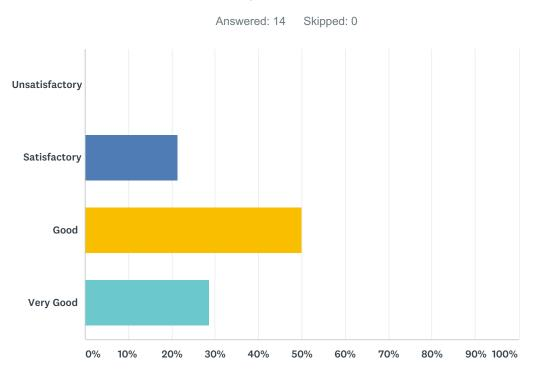
Q14 The Interest Generated by Teacher is

Q15 The Encouragement by the teacher for participation by students during the classes is



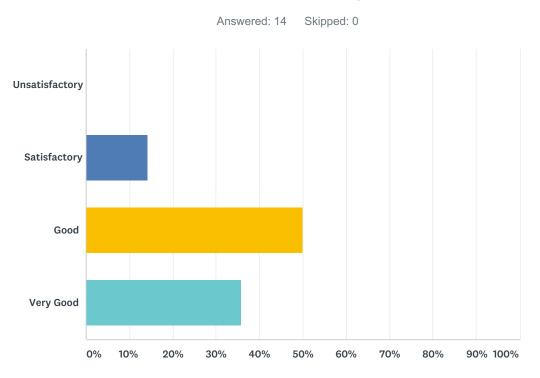
ANSWER CHOICES	RESPONSES	
Unsatisfactory	0.00%	0
Satisfactory	7.14%	1
Good	42.86%	6
Very Good	50.00%	7
TOTAL		14

Q16 The Ability to integrate course material with other courses in the programme is

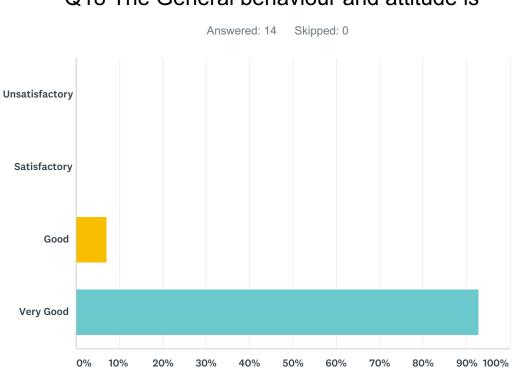


ANSWER CHOICES	RESPONSES	
Unsatisfactory	0.00%	0
Satisfactory	21.43%	3
Good	50.00%	7
Very Good	28.57%	4
TOTAL		14

Q17 The Ability to design tests/assignments/examinations, etc. to evaluate students' understanding of the course is



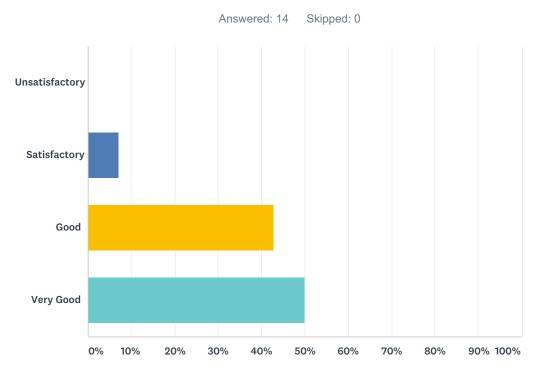
ANSWER CHOICES	RESPONSES	
Unsatisfactory	0.00%	0
Satisfactory	14.29%	2
Good	50.00%	7
Very Good	35.71%	5
TOTAL		14



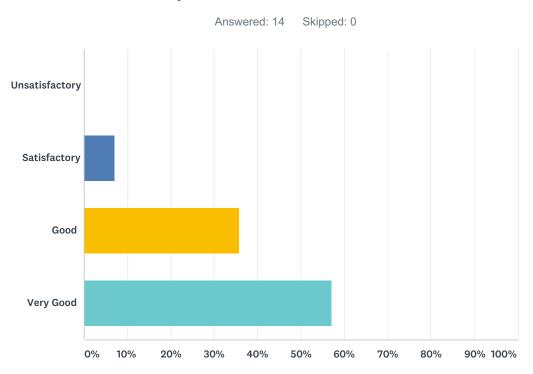
ANSWER CHOICES	RESPONSES	
Unsatisfactory	0.00%)
Satisfactory	0.00%)
Good	7.14%	1
Very Good	92.86% 13	3
TOTAL	14	4

Q18 The General behaviour and attitude is

Q19 The Accessibility of the teacher beyond the class hour is

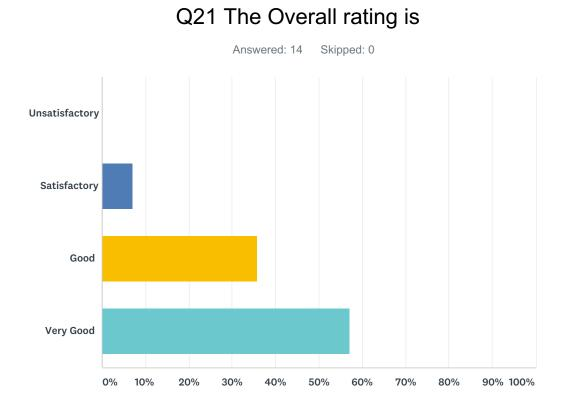


ANSWER CHOICES	RESPONSES	
Unsatisfactory	0.00%	0
Satisfactory	7.14%	1
Good	42.86%	6
Very Good	50.00%	7
TOTAL		14



ANSWER CHOICES	RESPONSES
Unsatisfactory	0.00% 0
Satisfactory	7.14% 1
Good	35.71% 5
Very Good	57.14% 8
TOTAL	14

Q20 The Ability to act as an advisor and mentor is



ANSWER CHOICES	RESPONSES	
Unsatisfactory	0.00%	0
Satisfactory	7.14%	1
Good	35.71%	5
Very Good	57.14%	8
TOTAL		14

21 / 21