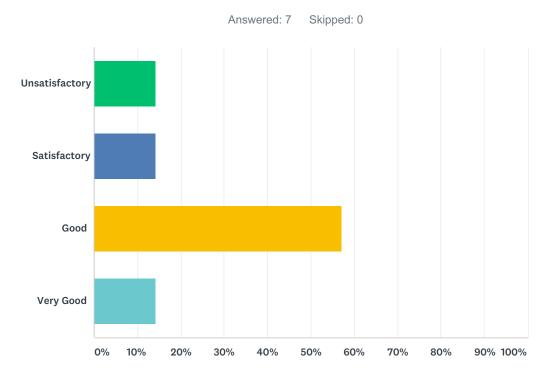
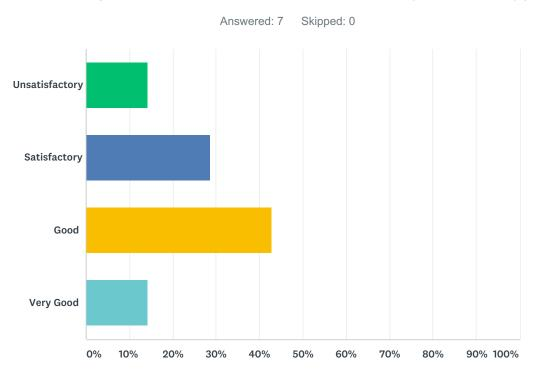
#### Q1 1. What was Quality of the Academic Content of the course



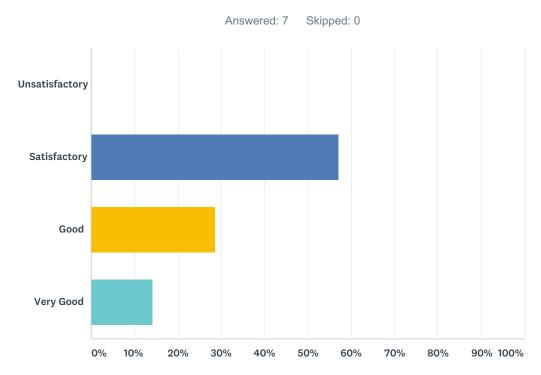
ANSWER CHOICES	RESPONSES	
Unsatisfactory	14.29%	1
Satisfactory	14.29%	1
Good	57.14%	4
Very Good	14.29%	1
TOTAL		7

### Q2 What were the Learning Values from this course (in terms of knowledge, concepts, manual skills, analytical ability)?



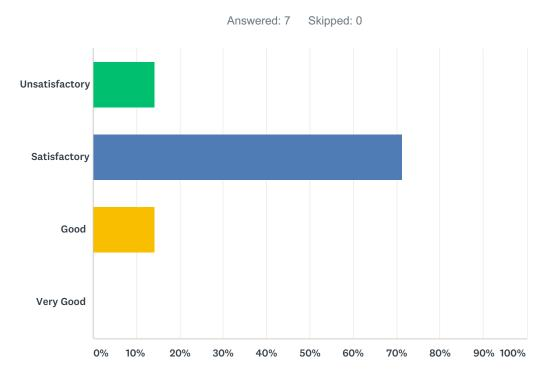
ANSWER CHOICES	RESPONSES	
Unsatisfactory	14.29%	1
Satisfactory	28.57%	2
Good	42.86%	3
Very Good	14.29%	1
TOTAL		7

#### Q3 What was extent of coverage of the course in the class ?



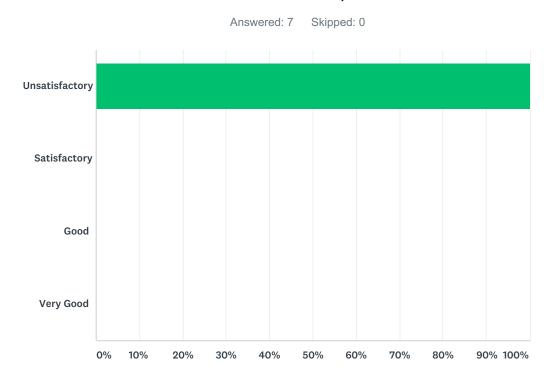
ANSWER CHOICES	RESPONSES	
Unsatisfactory	0.00%	0
Satisfactory	57.14%	4
Good	28.57%	2
Very Good	14.29%	1
TOTAL		7

#### Q4 What was the Availability and access to relevant library resources ?



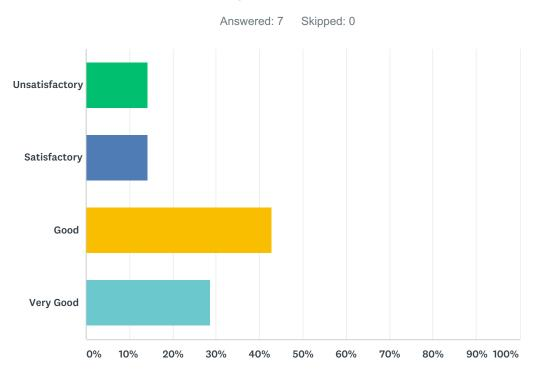
ANSWER CHOICES	RESPONSES	
Unsatisfactory	14.29%	1
Satisfactory	71.43%	5
Good	14.29%	1
Very Good	0.00%	0
TOTAL		7

### Q5 What was the Availability and access to IT resources (lab, software, Internet, etc.)?



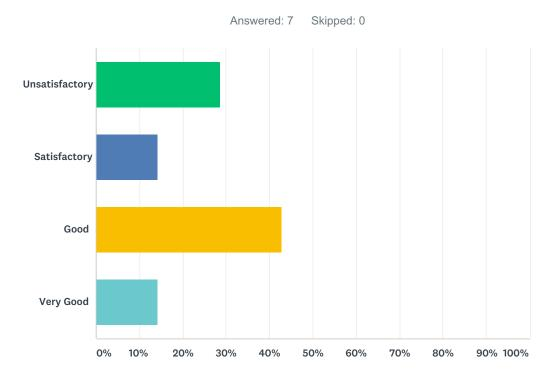
ANSWER CHOICES	RESPONSES	
Unsatisfactory	100.00%	7
Satisfactory	0.00%	0
Good	0.00%	0
Very Good	0.00%	0
TOTAL		7

# Q6 What was the Relevance of the course in the context of overall program content



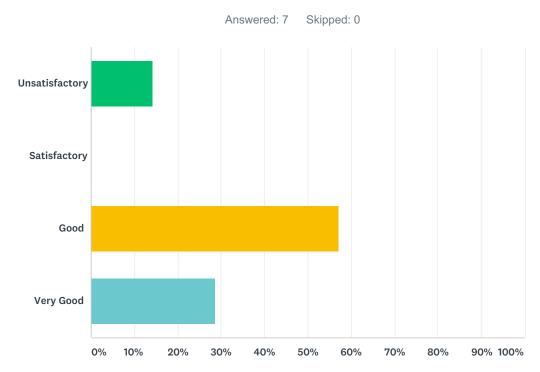
ANSWER CHOICES	RESPONSES	
Unsatisfactory	14.29%	1
Satisfactory	14.29%	1
Good	42.86%	3
Very Good	28.57%	2
TOTAL		7

#### Q7 What was the Relevance of the course to real life situations ?



ANSWER CHOICES	RESPONSES	
Unsatisfactory	28.57%	2
Satisfactory	14.29%	1
Good	42.86%	3
Very Good	14.29%	1
TOTAL		7

#### Q8 What was the Quality of assignments/projects/tests ?

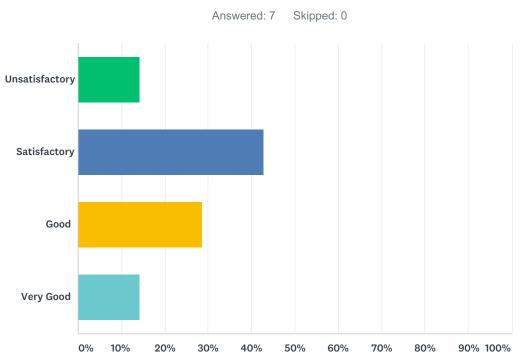


ANSWER CHOICES	RESPONSES	
Unsatisfactory	14.29%	1
Satisfactory	0.00%	0
Good	57.14%	4
Very Good	28.57%	2
TOTAL		7

#### Answered: 7 Skipped: 0 Unsatisfactory Satisfactory Good Very Good 0% 10% 20% 30% 40% 50% 60% 70% 80% 90% 100%

ANSWER CHOICES	RESPONSES	
Unsatisfactory	42.86%	3
Satisfactory	0.00%	0
Good	28.57%	2
Very Good	28.57%	2
TOTAL		7

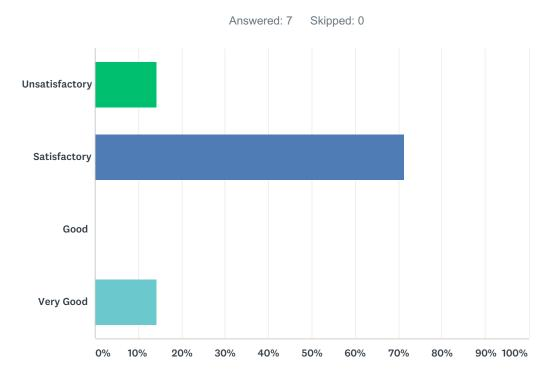
#### Q9 How would you state the Fairness of evaluation ?



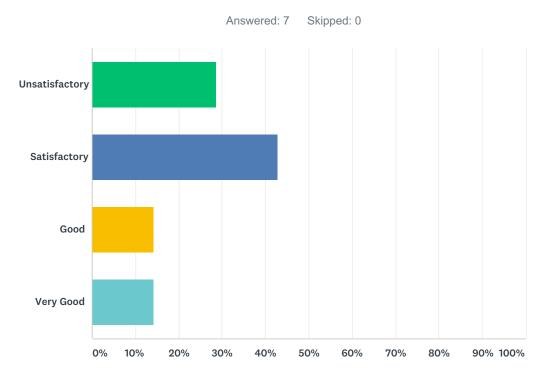
#### **ANSWER CHOICES** RESPONSES 14.29% 1 Unsatisfactory 42.86% 3 Satisfactory 28.57% 2 Good 14.29% 1 Very Good TOTAL 7

### Q10 What is your Overall rating of the course ?

#### Q11 The Knowledge-base of the teacher (as perceived by the student) is

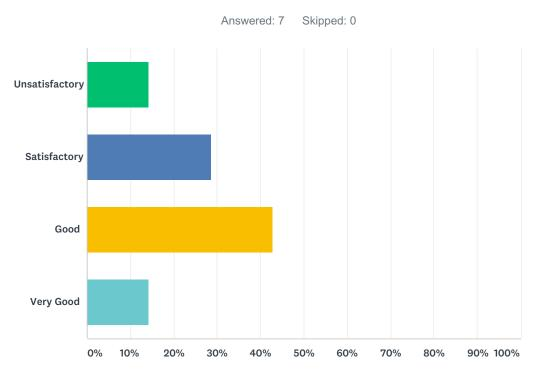


ANSWER CHOICES	RESPONSES	
Unsatisfactory	14.29%	1
Satisfactory	71.43%	5
Good	0.00%	0
Very Good	14.29%	1
TOTAL		7



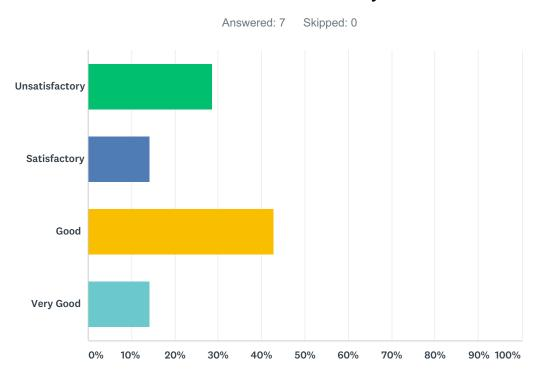
#### Q12 The Communication skills of the teacher is

ANSWER CHOICES	RESPONSES	
Unsatisfactory	28.57%	2
Satisfactory	42.86%	3
Good	14.29%	1
Very Good	14.29%	1
TOTAL		7



#### Q13 The Sincerity/Commitment of the teacher is

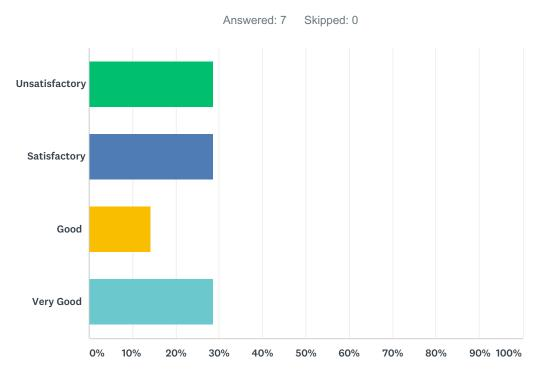
ANSWER CHOICES	RESPONSES	
Unsatisfactory	14.29%	1
Satisfactory	28.57%	2
Good	42.86%	3
Very Good	14.29%	1
TOTAL		7



ANSWER CHOICES	RESPONSES	
Unsatisfactory	28.57%	2
Satisfactory	14.29%	1
Good	42.86%	3
Very Good	14.29%	1
TOTAL		7

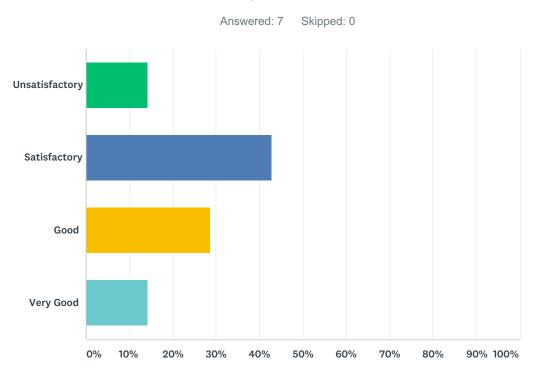
#### Q14 The Interest Generated by Teacher is

# Q15 The Encouragement by the teacher for participation by students during the classes is



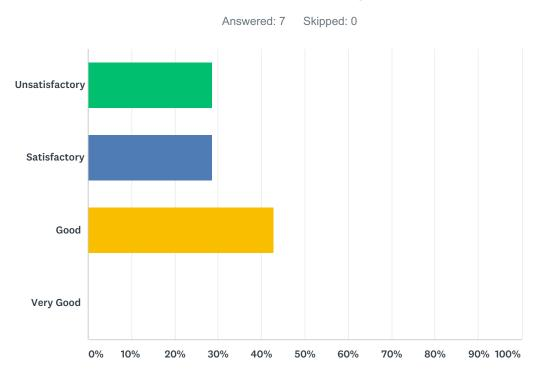
ANSWER CHOICES	RESPONSES	
Unsatisfactory	28.57%	2
Satisfactory	28.57%	2
Good	14.29%	1
Very Good	28.57%	2
TOTAL		7

### Q16 The Ability to integrate course material with other courses in the programme is

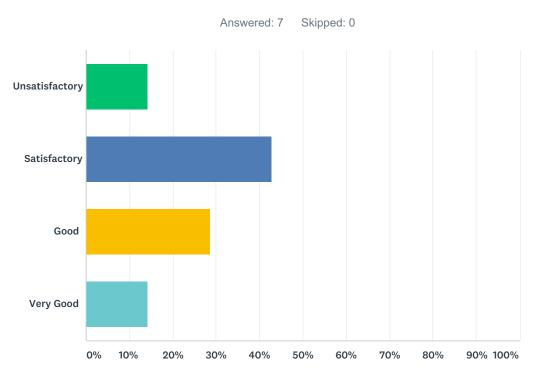


ANSWER CHOICES	RESPONSES	
Unsatisfactory	14.29%	1
Satisfactory	42.86%	3
Good	28.57%	2
Very Good	14.29%	1
TOTAL		7

### Q17 The Ability to design tests/assignments/examinations, etc. to evaluate students' understanding of the course is



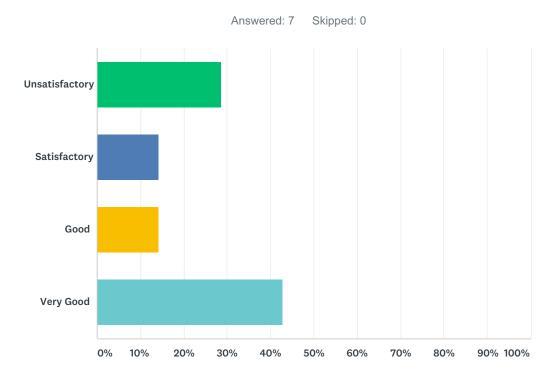
ANSWER CHOICES	RESPONSES	
Unsatisfactory	28.57%	2
Satisfactory	28.57%	2
Good	42.86%	3
Very Good	0.00%	0
TOTAL		7



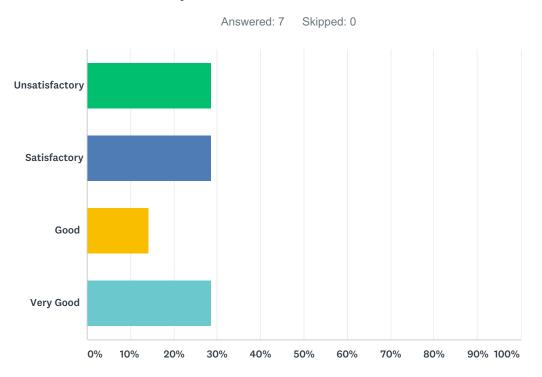
ANSWER CHOICES	RESPONSES	
Unsatisfactory	14.29%	1
Satisfactory	42.86%	3
Good	28.57%	2
Very Good	14.29%	1
TOTAL		7

#### Q18 The General behaviour and attitude is

#### Q19 The Accessibility of the teacher beyond the class hour is

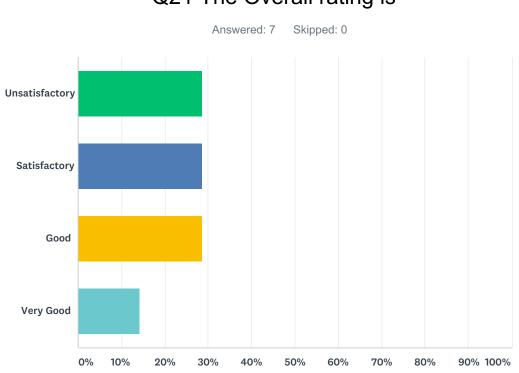


ANSWER CHOICES	RESPONSES	
Unsatisfactory	28.57%	2
Satisfactory	14.29%	1
Good	14.29%	1
Very Good	42.86%	3
TOTAL		7



ANSWER CHOICES	RESPONSES	
Unsatisfactory	28.57%	2
Satisfactory	28.57%	2
Good	14.29%	1
Very Good	28.57%	2
TOTAL		7

#### Q20 The Ability to act as an advisor and mentor is



ANSWER CHOICES	RESPONSES	
Unsatisfactory	28.57%	2
Satisfactory	28.57%	2
Good	28.57%	2
Very Good	14.29%	1
TOTAL		7

### Q21 The Overall rating is