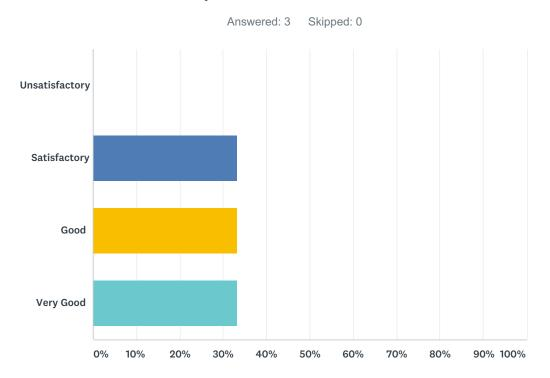
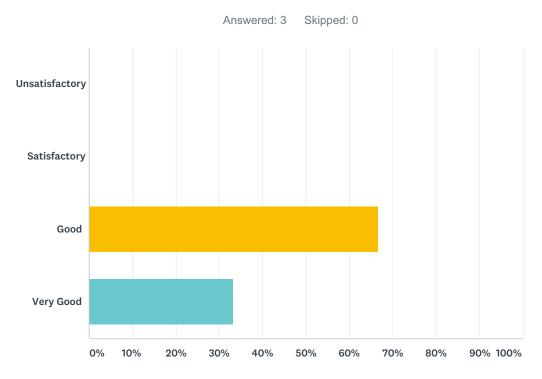
Q1 1. What was Quality of the Academic Content of the course



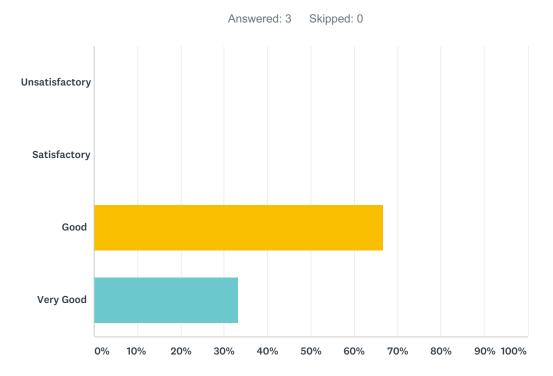
| ANSWER CHOICES | RESPONSES | |
|----------------|-----------|---|
| Unsatisfactory | 0.00% | 0 |
| Satisfactory | 33.33% | 1 |
| Good | 33.33% | 1 |
| Very Good | 33.33% | 1 |
| TOTAL | | 3 |

Q2 What were the Learning Values from this course (in terms of knowledge, concepts, manual skills, analytical ability)?



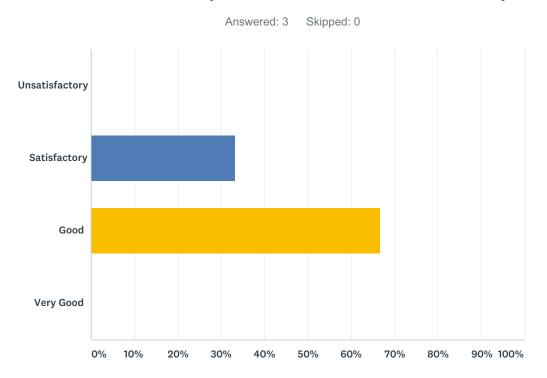
| ANSWER CHOICES | RESPONSES | |
|----------------|-----------|---|
| Unsatisfactory | 0.00% | 0 |
| Satisfactory | 0.00% | 0 |
| Good | 66.67% | 2 |
| Very Good | 33.33% | 1 |
| TOTAL | | 3 |

Q3 What was extent of coverage of the course in the class?



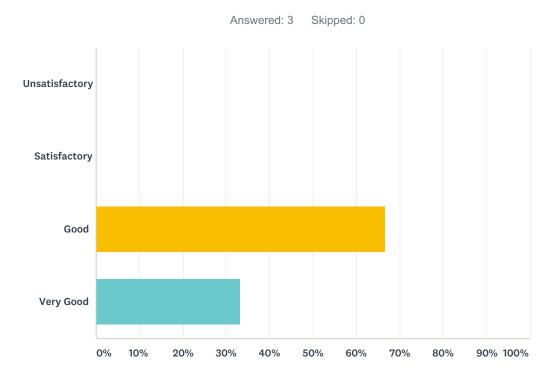
| ANSWER CHOICES | RESPONSES | |
|----------------|-----------|---|
| Unsatisfactory | 0.00% | 0 |
| Satisfactory | 0.00% | 0 |
| Good | 66.67% | 2 |
| Very Good | 33.33% | 1 |
| TOTAL | | 3 |

Q4 What was the Availability and access to relevant library resources?



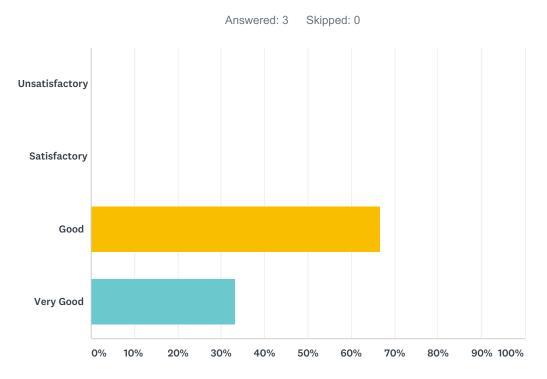
| ANSWER CHOICES | RESPONSES | |
|----------------|-----------|---|
| Unsatisfactory | 0.00% | 0 |
| Satisfactory | 33.33% | 1 |
| Good | 66.67% | 2 |
| Very Good | 0.00% | 0 |
| TOTAL | | 3 |

Q5 What was the Availability and access to IT resources (lab, software, Internet, etc.) ?



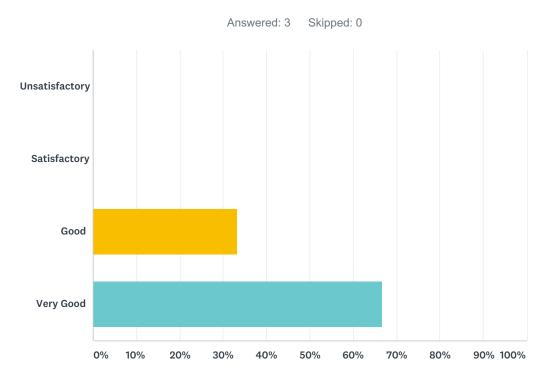
| ANSWER CHOICES | RESPONSES | |
|----------------|-----------|---|
| Unsatisfactory | 0.00% | 0 |
| Satisfactory | 0.00% | 0 |
| Good | 66.67% | 2 |
| Very Good | 33.33% | 1 |
| TOTAL | | 3 |

Q6 What was the Relevance of the course in the context of overall program content



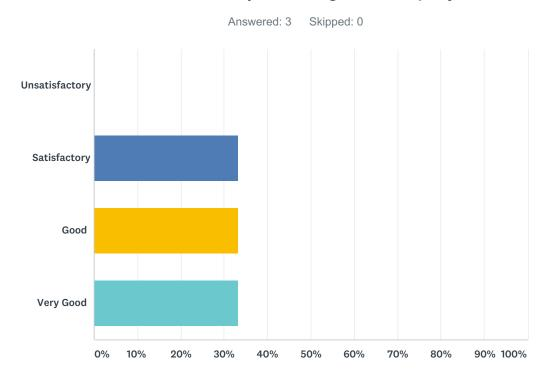
| ANSWER CHOICES | RESPONSES | |
|----------------|-----------|---|
| Unsatisfactory | 0.00% | 0 |
| Satisfactory | 0.00% | 0 |
| Good | 66.67% | 2 |
| Very Good | 33.33% | 1 |
| TOTAL | | 3 |

Q7 What was the Relevance of the course to real life situations?



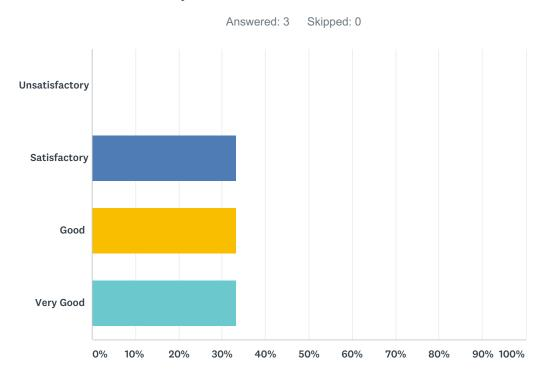
| ANSWER CHOICES | RESPONSES | |
|----------------|-----------|---|
| Unsatisfactory | 0.00% | 0 |
| Satisfactory | 0.00% | 0 |
| Good | 33.33% | 1 |
| Very Good | 66.67% | 2 |
| TOTAL | | 3 |

Q8 What was the Quality of assignments/projects/tests?



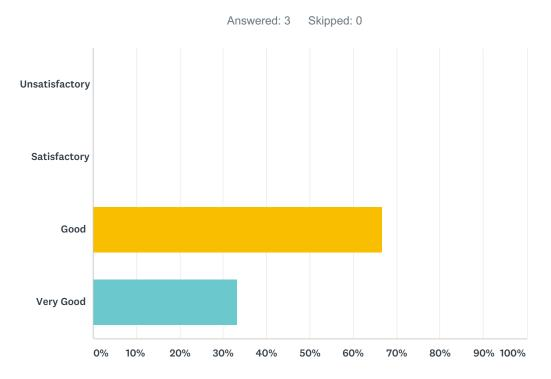
| ANSWER CHOICES | RESPONSES | |
|----------------|-----------|---|
| Unsatisfactory | 0.00% | 0 |
| Satisfactory | 33.33% | 1 |
| Good | 33.33% | 1 |
| Very Good | 33.33% | 1 |
| TOTAL | | 3 |

Q9 How would you state the Fairness of evaluation?



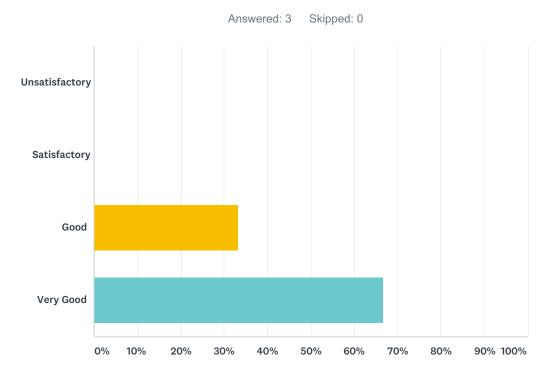
| ANSWER CHOICES | RESPONSES | |
|----------------|-----------|---|
| Unsatisfactory | 0.00% | 0 |
| Satisfactory | 33.33% | 1 |
| Good | 33.33% | 1 |
| Very Good | 33.33% | 1 |
| TOTAL | | 3 |

Q10 What is your Overall rating of the course?



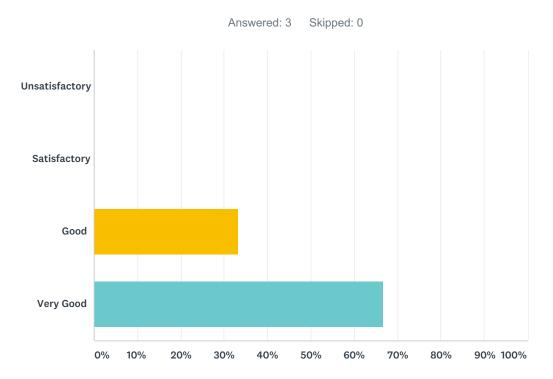
| ANSWER CHOICES | RESPONSES | |
|----------------|-----------|---|
| Unsatisfactory | 0.00% | 0 |
| Satisfactory | 0.00% | 0 |
| Good | 66.67% | 2 |
| Very Good | 33.33% | 1 |
| TOTAL | | 3 |

Q11 The Knowledge-base of the teacher (as perceived by the student) is




| ANSWER CHOICES | RESPONSES | |
|----------------|-----------|---|
| Unsatisfactory | 0.00% | 0 |
| Satisfactory | 0.00% | 0 |
| Good | 33.33% | 1 |
| Very Good | 66.67% | 2 |
| TOTAL | | 3 |

Q12 The Communication skills of the teacher is



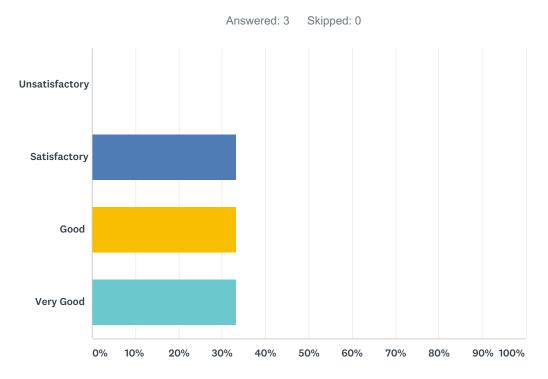
| ANSWER CHOICES | RESPONSES | |
|----------------|-----------|---|
| Unsatisfactory | 0.00% | 0 |
| Satisfactory | 0.00% | 0 |
| Good | 33.33% | 1 |
| Very Good | 66.67% | 2 |
| TOTAL | | 3 |

Q13 The Sincerity/Commitment of the teacher is



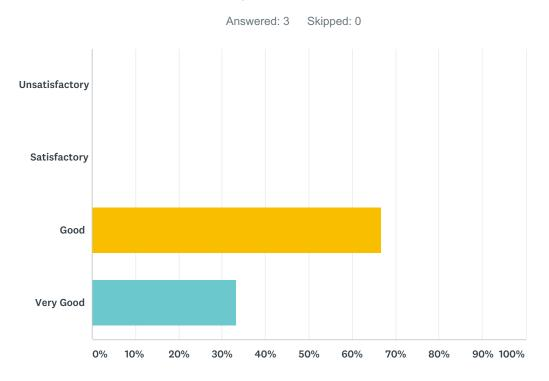
| ANSWER CHOICES | RESPONSES | |
|----------------|-----------|---|
| Unsatisfactory | 0.00% | 0 |
| Satisfactory | 0.00% | 0 |
| Good | 66.67% | 2 |
| Very Good | 33.33% | 1 |
| TOTAL | | 3 |

Q14 The Interest Generated by Teacher is



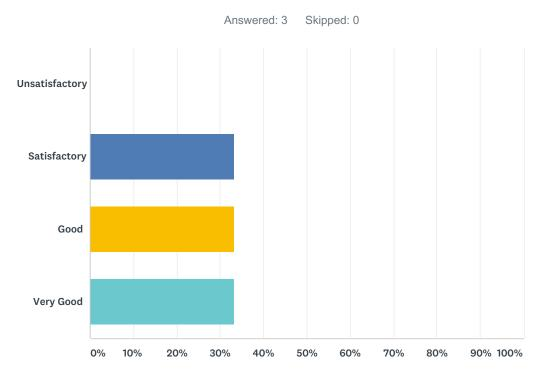
| ANSWER CHOICES | RESPONSES | |
|----------------|-----------|---|
| Unsatisfactory | 0.00% | 0 |
| Satisfactory | 33.33% | 1 |
| Good | 33.33% | 1 |
| Very Good | 33.33% | 1 |
| TOTAL | | 3 |

Q15 The Encouragement by the teacher for participation by students during the classes is



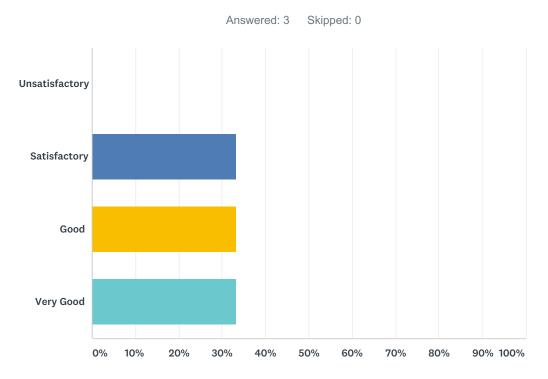
| ANSWER CHOICES | RESPONSES | |
|----------------|-----------|---|
| Unsatisfactory | 0.00% | 0 |
| Satisfactory | 0.00% | 0 |
| Good | 66.67% | 2 |
| Very Good | 33.33% | 1 |
| TOTAL | | 3 |

Q16 The Ability to integrate course material with other courses in the programme is



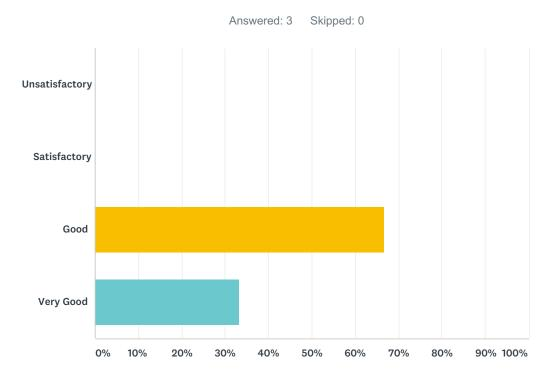
| ANSWER CHOICES | RESPONSES | |
|----------------|-----------|---|
| Unsatisfactory | 0.00% | 0 |
| Satisfactory | 33.33% | 1 |
| Good | 33.33% | 1 |
| Very Good | 33.33% | 1 |
| TOTAL | | 3 |

Q17 The Ability to design tests/assignments/examinations, etc. to evaluate students' understanding of the course is



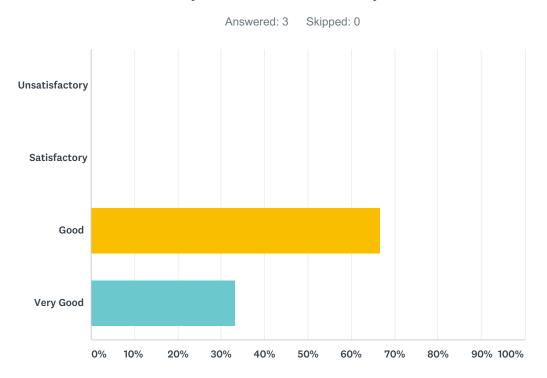
| ANSWER CHOICES | RESPONSES | |
|----------------|-----------|---|
| Unsatisfactory | 0.00% | 0 |
| Satisfactory | 33.33% | 1 |
| Good | 33.33% | 1 |
| Very Good | 33.33% | 1 |
| TOTAL | | 3 |

Q18 The General behaviour and attitude is



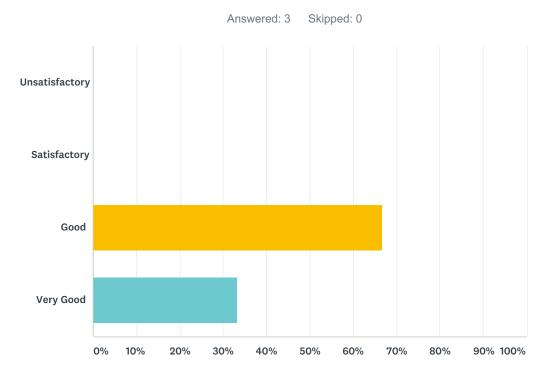
| ANSWER CHOICES | RESPONSES | |
|----------------|-----------|---|
| Unsatisfactory | 0.00% | 0 |
| Satisfactory | 0.00% | 0 |
| Good | 66.67% | 2 |
| Very Good | 33.33% | 1 |
| TOTAL | | 3 |

Q19 The Accessibility of the teacher beyond the class hour is



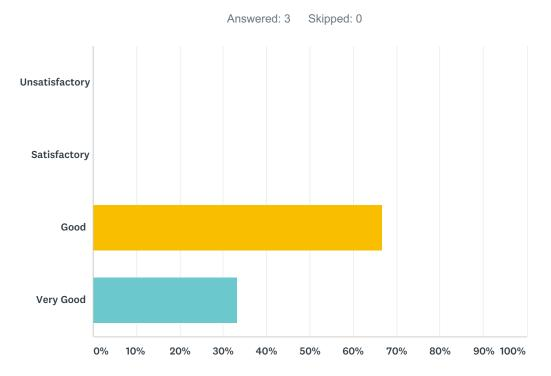
| ANSWER CHOICES | RESPONSES | |
|----------------|-----------|---|
| Unsatisfactory | 0.00% | 0 |
| Satisfactory | 0.00% | 0 |
| Good | 66.67% | 2 |
| Very Good | 33.33% | 1 |
| TOTAL | | 3 |

Q20 The Ability to act as an advisor and mentor is



| ANSWER CHOICES | RESPONSES | |
|----------------|-----------|---|
| Unsatisfactory | 0.00% | 0 |
| Satisfactory | 0.00% | 0 |
| Good | 66.67% | 2 |
| Very Good | 33.33% | 1 |
| TOTAL | | 3 |

Q21 The Overall rating is



| ANSWER CHOICES | RESPONSES | |
|----------------|-----------|---|
| Unsatisfactory | 0.00% | 0 |
| Satisfactory | 0.00% | 0 |
| Good | 66.67% | 2 |
| Very Good | 33.33% | 1 |
| TOTAL | | 3 |