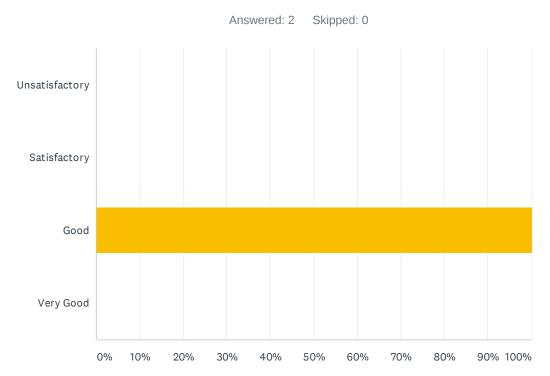
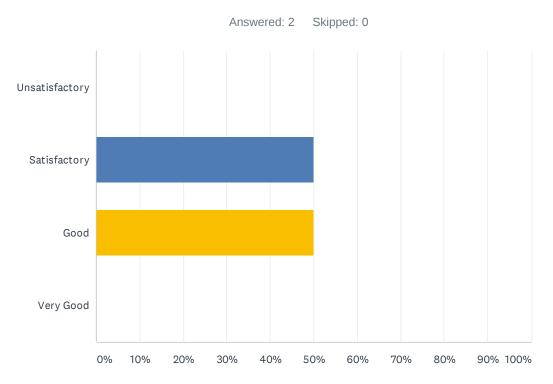
Q1 1. What was Quality of the Academic Content of the course



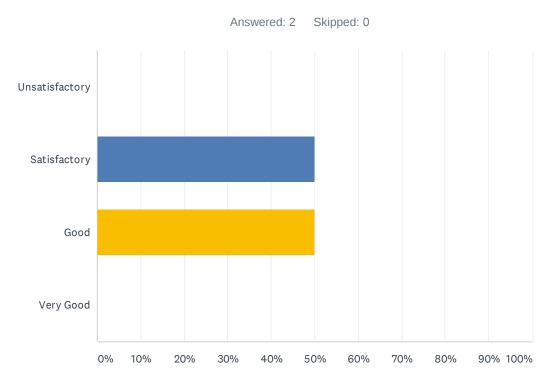
| ANSWER CHOICES | RESPONSES | |
|----------------|-----------|---|
| Unsatisfactory | 0.00% | 0 |
| Satisfactory | 0.00% | 0 |
| Good | 100.00% | 2 |
| Very Good | 0.00% | 0 |
| TOTAL | | 2 |

Q2 What were the Learning Values from this course (in terms of knowledge, concepts, manual skills, analytical ability) ?



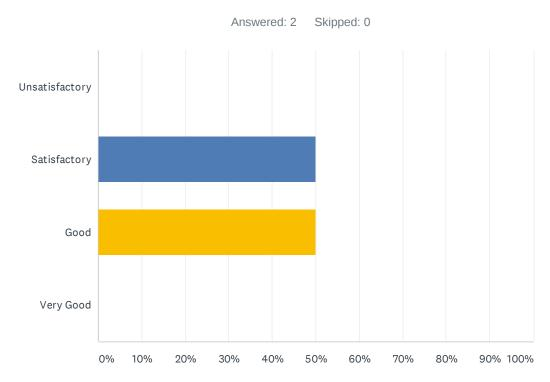
| ANSWER CHOICES | RESPONSES | |
|----------------|-----------|---|
| Unsatisfactory | 0.00% | 0 |
| Satisfactory | 50.00% | 1 |
| Good | 50.00% | 1 |
| Very Good | 0.00% | 0 |
| TOTAL | | 2 |

Q3 What was extent of coverage of the course in the class ?



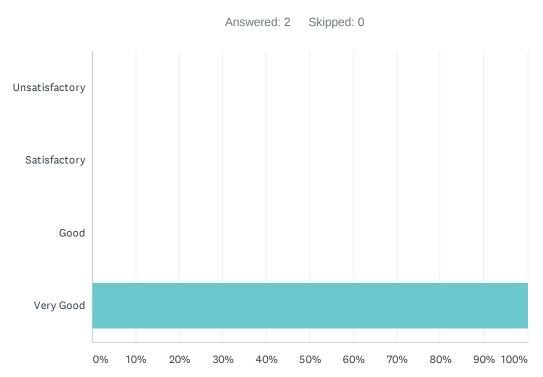
| ANSWER CHOICES | RESPONSES | |
|----------------|-----------|---|
| Unsatisfactory | 0.00% | 0 |
| Satisfactory | 50.00% | 1 |
| Good | 50.00% | 1 |
| Very Good | 0.00% | 0 |
| TOTAL | | 2 |

Q4 What was the Availability and access to relevant library resources ?



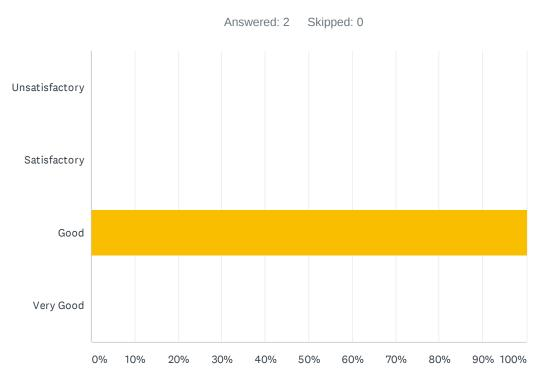
| ANSWER CHOICES | RESPONSES | |
|----------------|-----------|---|
| Unsatisfactory | 0.00% | 0 |
| Satisfactory | 50.00% | 1 |
| Good | 50.00% | 1 |
| Very Good | 0.00% | 0 |
| TOTAL | | 2 |

Q5 What was the Availability and access to IT resources (lab, software, Internet, etc.) ?



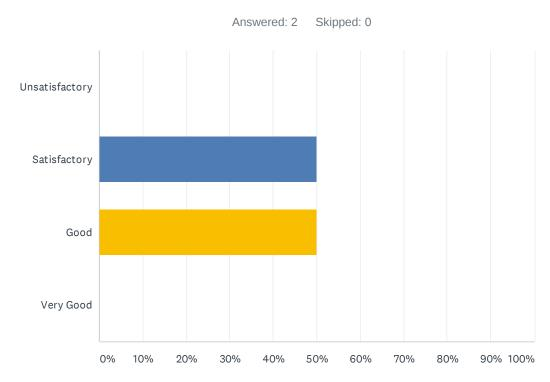
| ANSWER CHOICES | RESPONSES | |
|----------------|-----------|---|
| Unsatisfactory | 0.00% | 0 |
| Satisfactory | 0.00% | 0 |
| Good | 0.00% | 0 |
| Very Good | 100.00% | 2 |
| TOTAL | | 2 |

Q6 What was the Relevance of the course in the context of overall program content



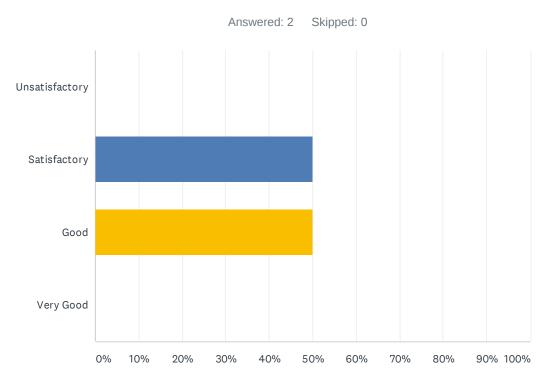
| ANSWER CHOICES | RESPONSES | |
|----------------|-----------|---|
| Unsatisfactory | 0.00% | 0 |
| Satisfactory | 0.00% | 0 |
| Good | 100.00% | 2 |
| Very Good | 0.00% | 0 |
| TOTAL | | 2 |

Q7 What was the Relevance of the course to real life situations ?



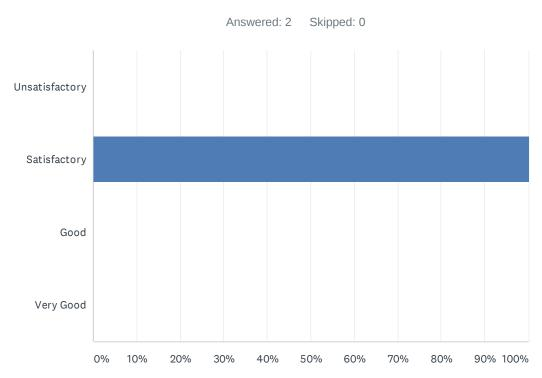
| ANSWER CHOICES | RESPONSES | |
|----------------|-----------|---|
| Unsatisfactory | 0.00% | 0 |
| Satisfactory | 50.00% | 1 |
| Good | 50.00% | 1 |
| Very Good | 0.00% | 0 |
| TOTAL | | 2 |

Q8 What was the Quality of assignments/projects/tests ?

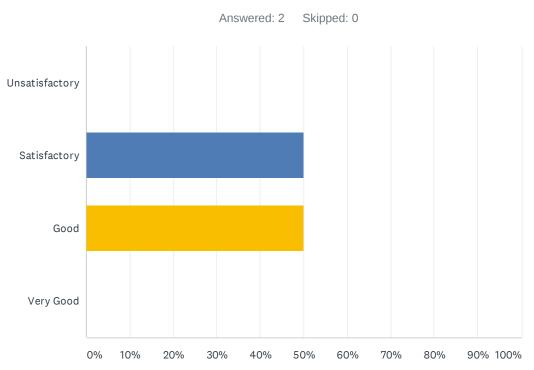


| ANSWER CHOICES | RESPONSES | |
|----------------|-----------|---|
| Unsatisfactory | 0.00% | 0 |
| Satisfactory | 50.00% | 1 |
| Good | 50.00% | 1 |
| Very Good | 0.00% | 0 |
| TOTAL | | 2 |

Q9 How would you state the Fairness of evaluation ?



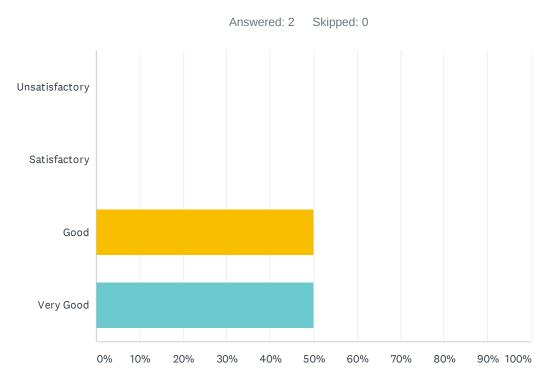
| ANSWER CHOICES | RESPONSES | |
|----------------|-----------|---|
| Unsatisfactory | 0.00% | 0 |
| Satisfactory | 100.00% | 2 |
| Good | 0.00% | 0 |
| Very Good | 0.00% | 0 |
| TOTAL | | 2 |



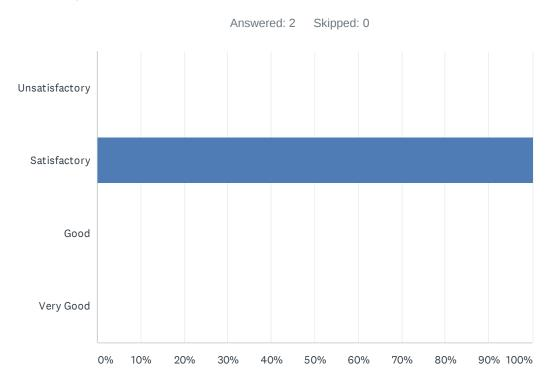
| ANSWER CHOICES | RESPONSES | |
|----------------|-----------|---|
| Unsatisfactory | 0.00% | 0 |
| Satisfactory | 50.00% | 1 |
| Good | 50.00% | 1 |
| Very Good | 0.00% | 0 |
| TOTAL | | 2 |

Q10 What is your Overall rating of the course ?

Q11 The Knowledge-base of the teacher (as perceived by the student) is

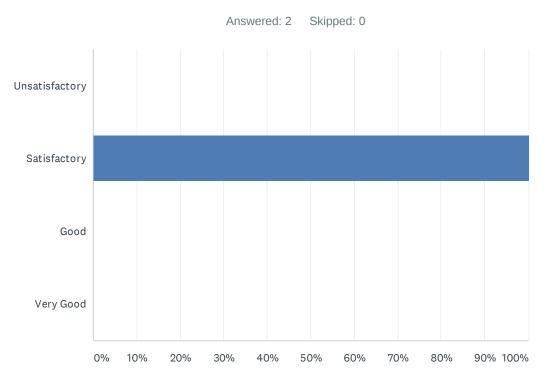


| ANSWER CHOICES | RESPONSES | |
|----------------|-----------|---|
| Unsatisfactory | 0.00% | 0 |
| Satisfactory | 0.00% | 0 |
| Good | 50.00% | 1 |
| Very Good | 50.00% | 1 |
| TOTAL | | 2 |



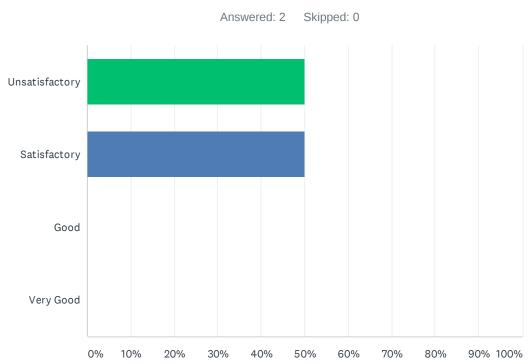
Q12 The Communication skills of the teacher is

| ANSWER CHOICES | RESPONSES | |
|----------------|-----------|---|
| Unsatisfactory | 0.00% | 0 |
| Satisfactory | 100.00% | 2 |
| Good | 0.00% | 0 |
| Very Good | 0.00% | 0 |
| TOTAL | | 2 |



| Q13 The Sincerity/Co | ommitment of the teacher is |
|----------------------|-----------------------------|
| | |

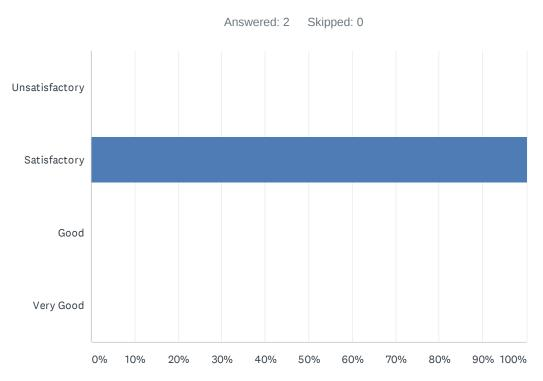
| ANSWER CHOICES | RESPONSES | |
|----------------|-----------|---|
| Unsatisfactory | 0.00% | 0 |
| Satisfactory | 100.00% | 2 |
| Good | 0.00% | 0 |
| Very Good | 0.00% | 0 |
| TOTAL | | 2 |



| ANSWER CHOICES | RESPONSES | |
|----------------|-----------|---|
| Unsatisfactory | 50.00% | 1 |
| Satisfactory | 50.00% | 1 |
| Good | 0.00% | 0 |
| Very Good | 0.00% | 0 |
| TOTAL | | 2 |

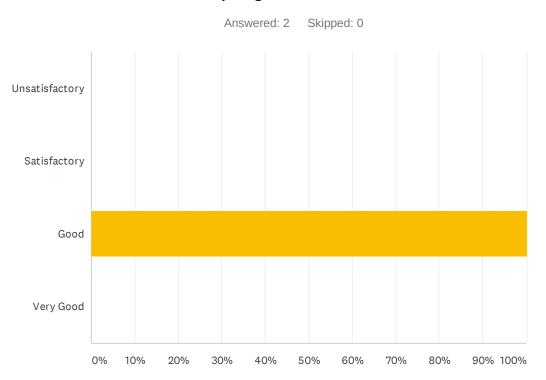
Q14 The Interest Generated by Teacher is

Q15 The Encouragement by the teacher for participation by students during the classes is



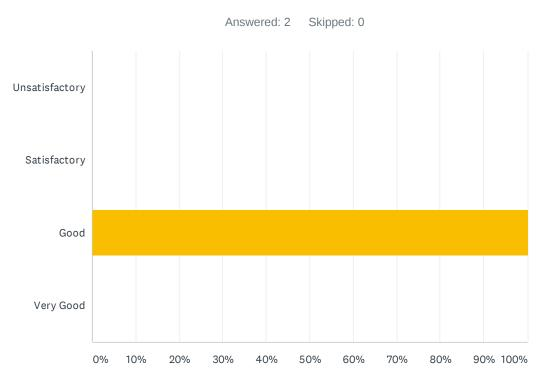
| ANSWER CHOICES | RESPONSES | |
|----------------|-----------|---|
| Unsatisfactory | 0.00% | 0 |
| Satisfactory | 100.00% | 2 |
| Good | 0.00% | 0 |
| Very Good | 0.00% | 0 |
| TOTAL | | 2 |

Q16 The Ability to integrate course material with other courses in the programme is

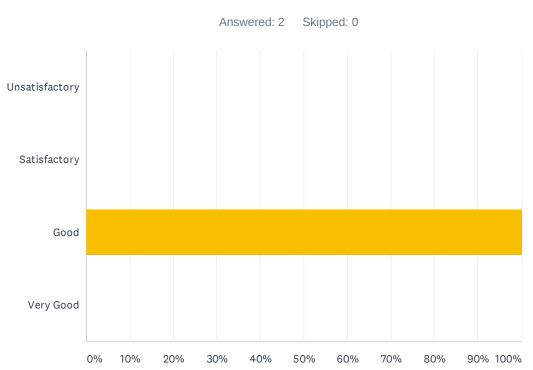


| ANSWER CHOICES | RESPONSES | |
|----------------|-----------|---|
| Unsatisfactory | 0.00% | 0 |
| Satisfactory | 0.00% | 0 |
| Good | 100.00% | 2 |
| Very Good | 0.00% | 0 |
| TOTAL | | 2 |

Q17 The Ability to design tests/assignments/examinations, etc. to evaluate students' understanding of the course is



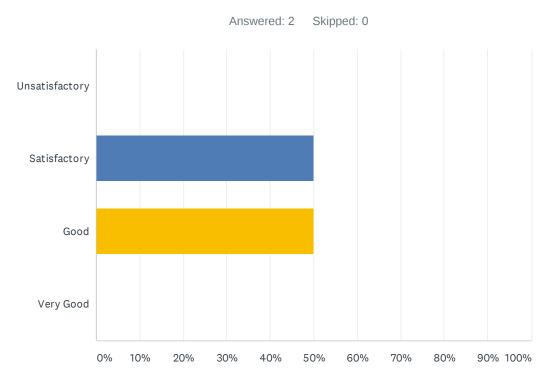
| ANSWER CHOICES | RESPONSES | |
|----------------|-----------|---|
| Unsatisfactory | 0.00% | 0 |
| Satisfactory | 0.00% | 0 |
| Good | 100.00% | 2 |
| Very Good | 0.00% | 0 |
| TOTAL | | 2 |



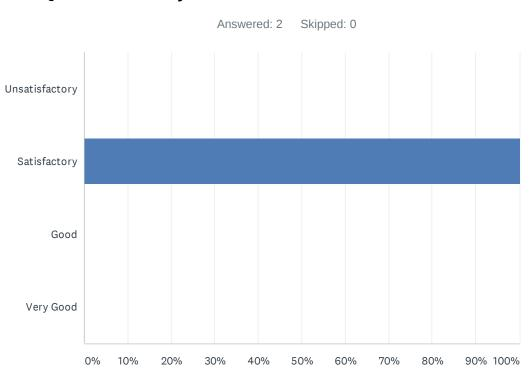
| ANSWER CHOICES | RESPONSES | |
|----------------|-----------|---|
| Unsatisfactory | 0.00% | 0 |
| Satisfactory | 0.00% | 0 |
| Good | 100.00% | 2 |
| Very Good | 0.00% | 0 |
| TOTAL | | 2 |

Q18 The General behaviour and attitude is

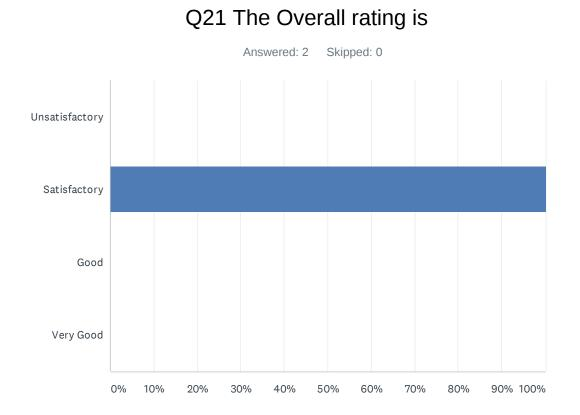
Q19 The Accessibility of the teacher beyond the class hour is



| ANSWER CHOICES | RESPONSES | |
|----------------|-----------|---|
| Unsatisfactory | 0.00% | 0 |
| Satisfactory | 50.00% | 1 |
| Good | 50.00% | 1 |
| Very Good | 0.00% | 0 |
| TOTAL | | 2 |



| ANSWER CHOICES | RESPONSES | |
|----------------|-----------|---|
| Unsatisfactory | 0.00% | 0 |
| Satisfactory | 100.00% | 2 |
| Good | 0.00% | 0 |
| Very Good | 0.00% | 0 |
| TOTAL | | 2 |



| ANSWER CHOICES | RESPONSES | |
|----------------|-----------|---|
| Unsatisfactory | 0.00% | 0 |
| Satisfactory | 100.00% | 2 |
| Good | 0.00% | 0 |
| Very Good | 0.00% | 0 |
| TOTAL | | 2 |