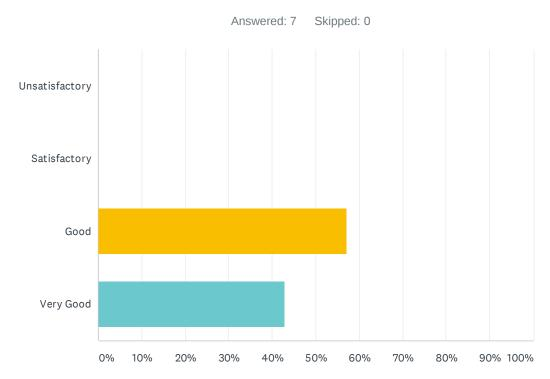
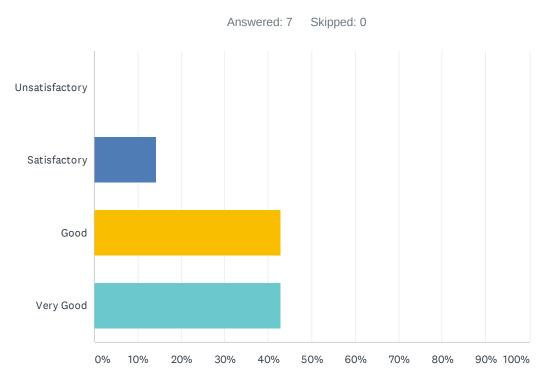
### Q1 1. What was Quality of the Academic Content of the course



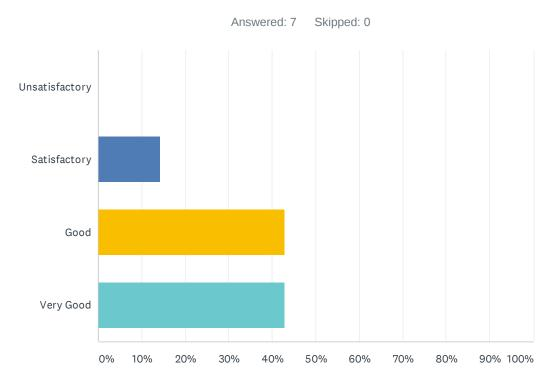
ANSWER CHOICES	RESPONSES	
Unsatisfactory	0.00%	0
Satisfactory	0.00%	0
Good	57.14%	4
Very Good	42.86%	3
TOTAL		7

# Q2 What were the Learning Values from this course (in terms of knowledge, concepts, manual skills, analytical ability) ?



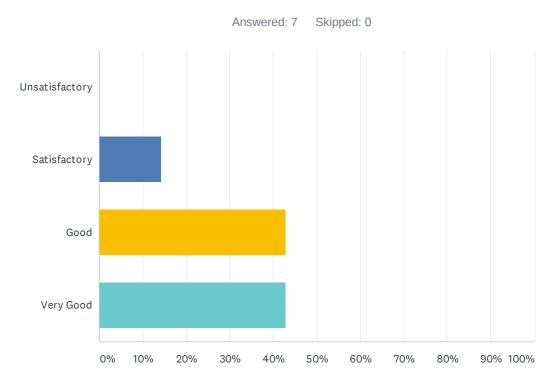
ANSWER CHOICES	RESPONSES	
Unsatisfactory	0.00%	0
Satisfactory	14.29%	1
Good	42.86%	3
Very Good	42.86%	3
TOTAL		7

### Q3 What was extent of coverage of the course in the class ?



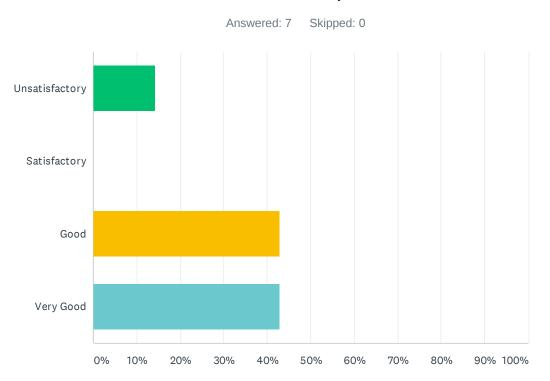
ANSWER CHOICES	RESPONSES	
Unsatisfactory	0.00%	0
Satisfactory	14.29%	1
Good	42.86%	3
Very Good	42.86%	3
TOTAL		7

#### Q4 What was the Availability and access to relevant library resources ?



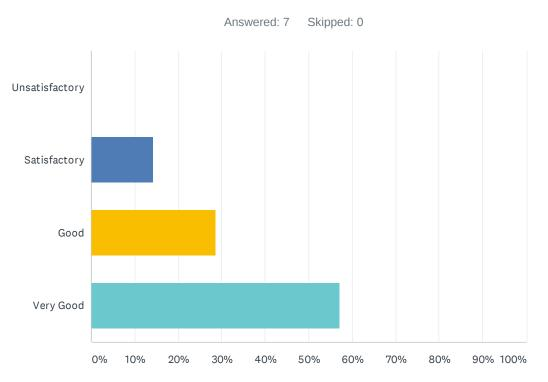
ANSWER CHOICES	RESPONSES	
Unsatisfactory	0.00%	0
Satisfactory	14.29%	1
Good	42.86%	3
Very Good	42.86%	3
TOTAL		7

## Q5 What was the Availability and access to IT resources (lab, software, Internet, etc.) ?



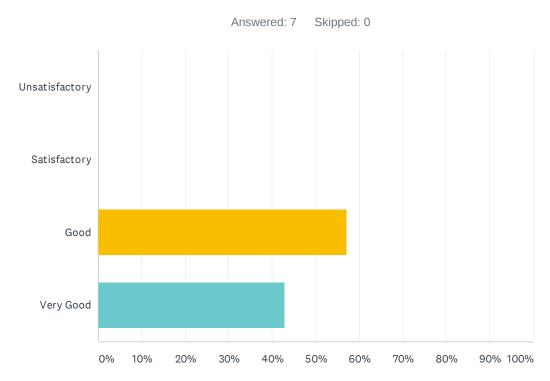
ANSWER CHOICES	RESPONSES	
Unsatisfactory	14.29%	1
Satisfactory	0.00%	0
Good	42.86%	3
Very Good	42.86%	3
TOTAL		7

## Q6 What was the Relevance of the course in the context of overall program content



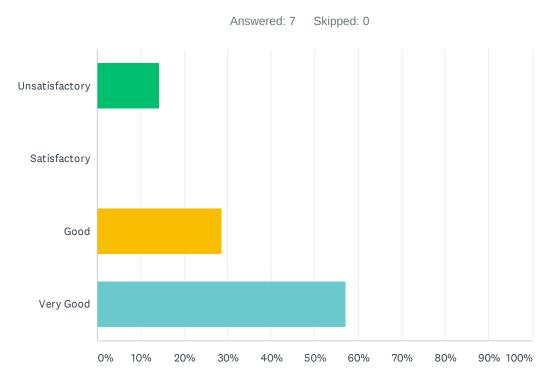
ANSWER CHOICES	RESPONSES	
Unsatisfactory	0.00%	0
Satisfactory	14.29%	1
Good	28.57%	2
Very Good	57.14%	4
TOTAL		7

### Q7 What was the Relevance of the course to real life situations ?

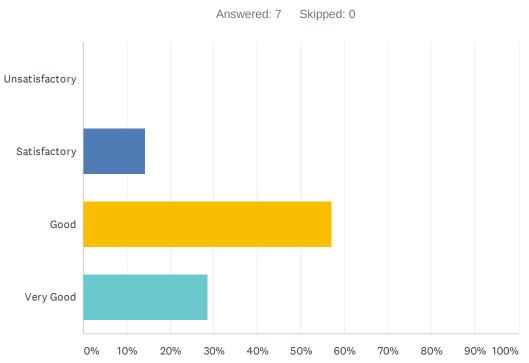


ANSWER CHOICES	RESPONSES	
Unsatisfactory	0.00%	0
Satisfactory	0.00%	0
Good	57.14%	4
Very Good	42.86%	3
TOTAL		7

### Q8 What was the Quality of assignments/projects/tests ?



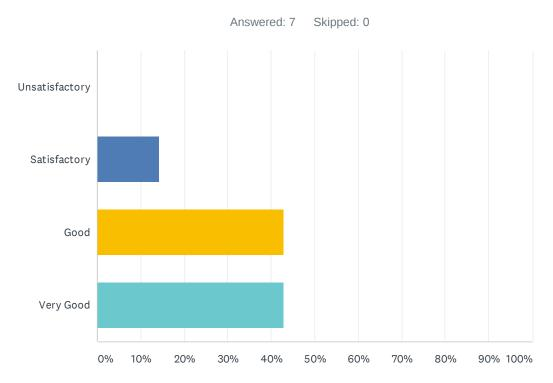
ANSWER CHOICES	RESPONSES	
Unsatisfactory	14.29%	1
Satisfactory	0.00%	0
Good	28.57%	2
Very Good	57.14%	4
TOTAL		7



Q9 How would you state the Fairness of evaluation ?

Very Cood											
Very Good	10% 2	0% 3	0% 40	D% 5	50%	60%	70%	80%	90% 1	00%	

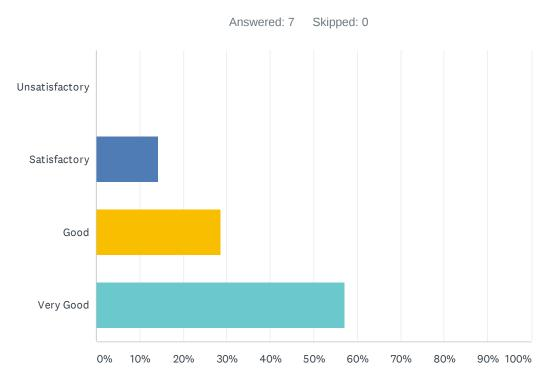
ANSWER CHOICES	RESPONSES	
Unsatisfactory	0.00%	0
Satisfactory	14.29%	1
Good	57.14%	4
Very Good	28.57%	2
TOTAL		7



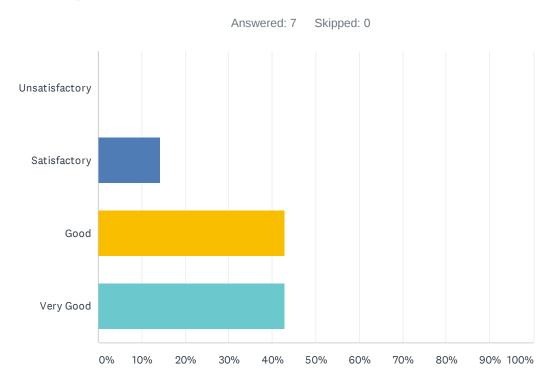
#### Q10 What is your Overall rating of the course ?

ANSWER CHOICES	RESPONSES	
Unsatisfactory	0.00%	0
Satisfactory	14.29%	1
Good	42.86%	3
Very Good	42.86%	3
TOTAL		7

#### Q11 The Knowledge-base of the teacher (as perceived by the student) is

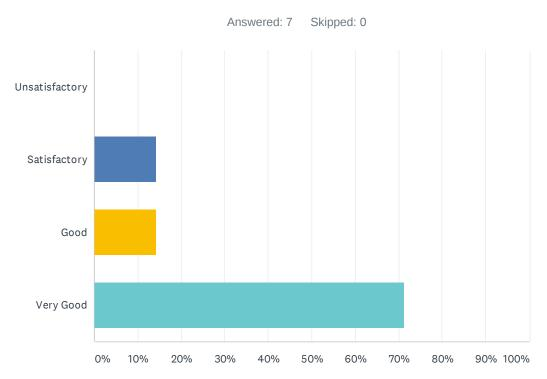


ANSWER CHOICES	RESPONSES	
Unsatisfactory	0.00%	0
Satisfactory	14.29%	1
Good	28.57%	2
Very Good	57.14%	4
TOTAL		7



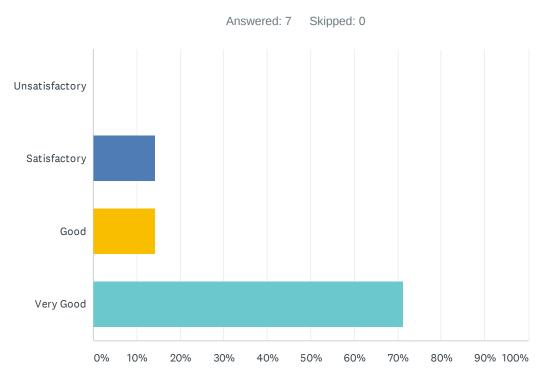
#### Q12 The Communication skills of the teacher is

ANSWER CHOICES	RESPONSES	
Unsatisfactory	0.00%	0
Satisfactory	14.29%	1
Good	42.86%	3
Very Good	42.86%	3
TOTAL		7



### Q13 The Sincerity/Commitment of the teacher is

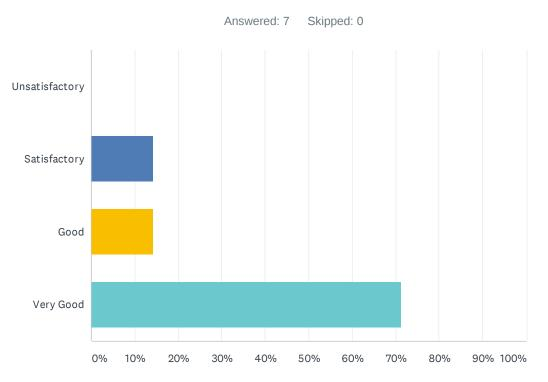
ANSWER CHOICES	RESPONSES	
Unsatisfactory	0.00%	0
Satisfactory	14.29%	1
Good	14.29%	1
Very Good	71.43%	5
TOTAL		7



ANSWER CHOICES	RESPONSES	
Unsatisfactory	0.00%	0
Satisfactory	14.29%	1
Good	14.29%	1
Very Good	71.43%	5
TOTAL		7

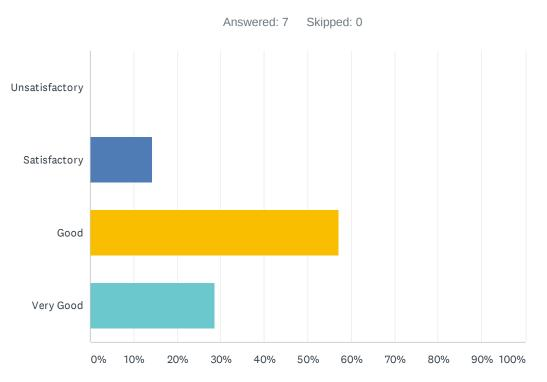
#### Q14 The Interest Generated by Teacher is

# Q15 The Encouragement by the teacher for participation by students during the classes is



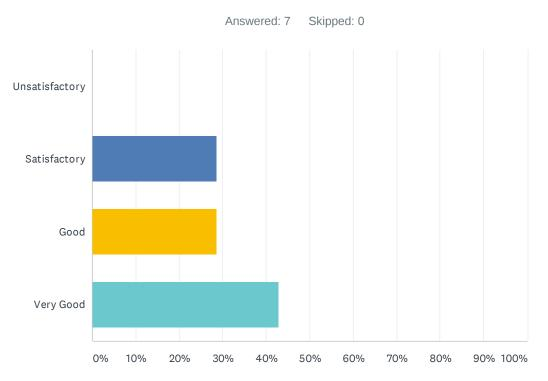
ANSWER CHOICES	RESPONSES	
Unsatisfactory	0.00%	0
Satisfactory	14.29%	1
Good	14.29%	1
Very Good	71.43%	5
TOTAL		7

## Q16 The Ability to integrate course material with other courses in the programme is

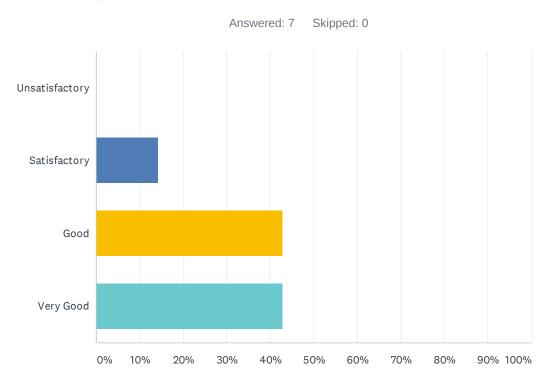


ANSWER CHOICES	RESPONSES	
Unsatisfactory	0.00%	0
Satisfactory	14.29%	1
Good	57.14%	4
Very Good	28.57%	2
TOTAL		7

# Q17 The Ability to design tests/assignments/examinations, etc. to evaluate students' understanding of the course is

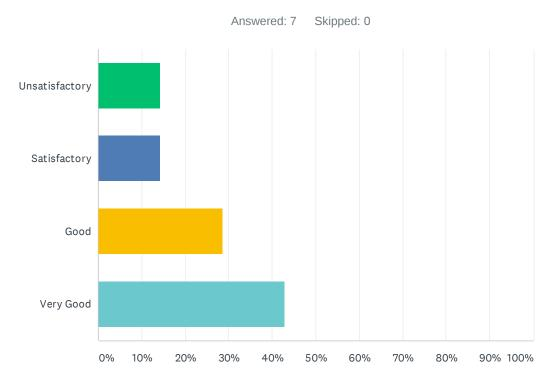


ANSWER CHOICES	RESPONSES	
Unsatisfactory	0.00%	0
Satisfactory	28.57%	2
Good	28.57%	2
Very Good	42.86%	3
TOTAL		7

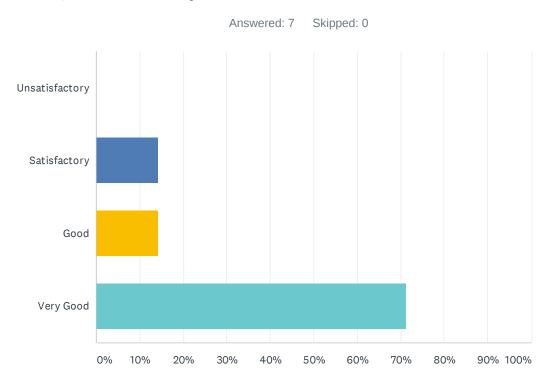


ANSWER CHOICES	RESPONSES	
Unsatisfactory	0.00%	0
Satisfactory	14.29%	1
Good	42.86%	3
Very Good	42.86%	3
TOTAL		7

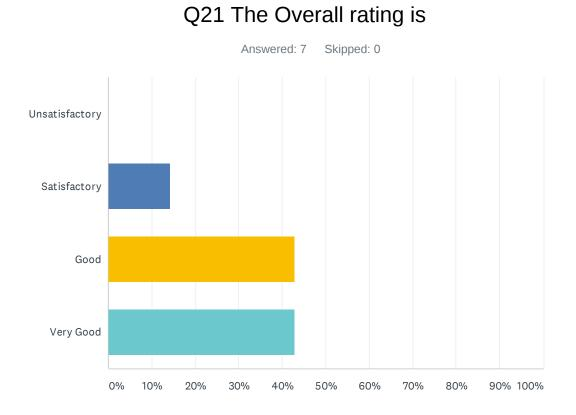
### Q19 The Accessibility of the teacher beyond the class hour is



ANSWER CHOICES	RESPONSES	
Unsatisfactory	14.29%	1
Satisfactory	14.29%	1
Good	28.57%	2
Very Good	42.86%	3
TOTAL		7



ANSWER CHOICES	RESPONSES	
Unsatisfactory	0.00%	0
Satisfactory	14.29%	1
Good	14.29%	1
Very Good	71.43%	5
TOTAL		7



ANSWER CHOICES	RESPONSES	
Unsatisfactory	0.00%	0
Satisfactory	14.29%	1
Good	42.86%	3
Very Good	42.86%	3
TOTAL		7

21/21