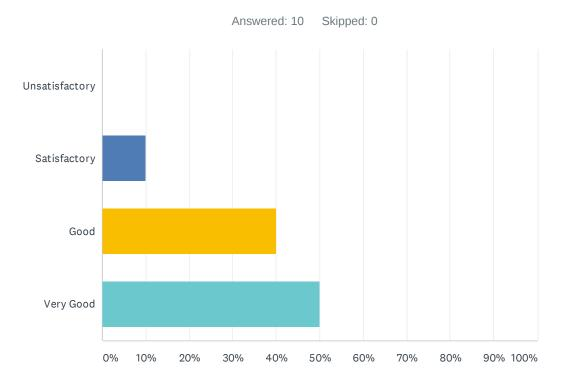
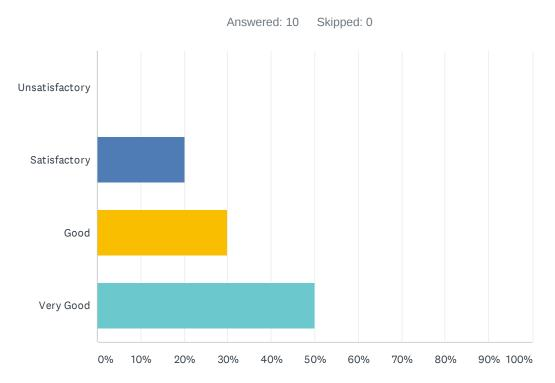
Q1 1. What was Quality of the Academic Content of the course



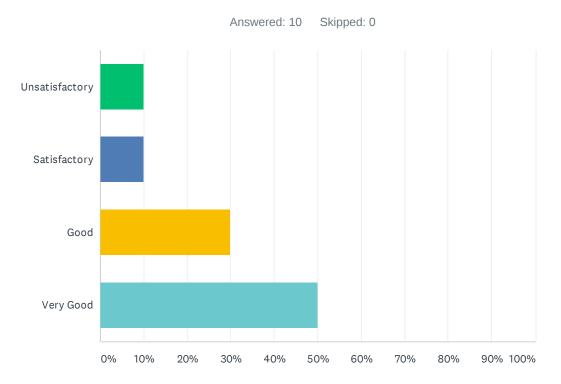
ANSWER CHOICES	RESPONSES	
Unsatisfactory	0.00%	0
Satisfactory	10.00%	1
Good	40.00%	4
Very Good	50.00%	5
TOTAL		10

Q2 What were the Learning Values from this course (in terms of knowledge, concepts, manual skills, analytical ability)?



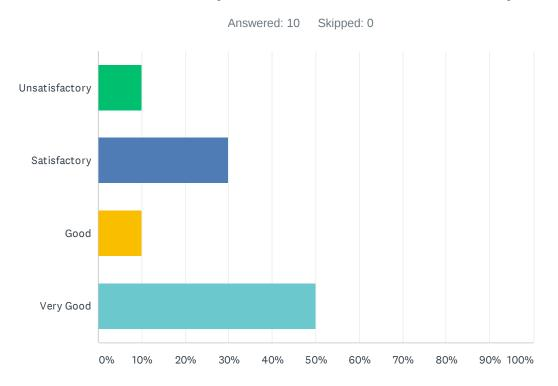
ANSWER CHOICES	RESPONSES	
Unsatisfactory	0.00%	0
Satisfactory	20.00%	2
Good	30.00%	3
Very Good	50.00%	5
TOTAL		10

Q3 What was extent of coverage of the course in the class?



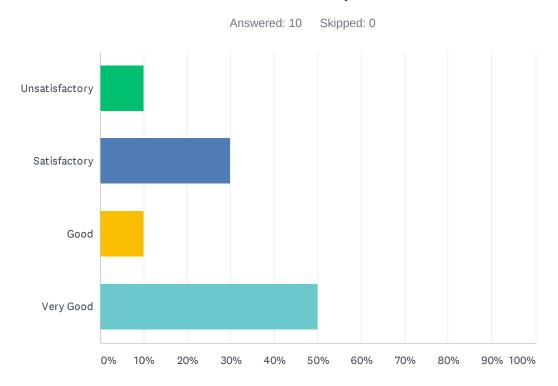
ANSWER CHOICES	RESPONSES	
Unsatisfactory	10.00%	1
Satisfactory	10.00%	1
Good	30.00%	3
Very Good	50.00%	5
TOTAL		10

Q4 What was the Availability and access to relevant library resources?



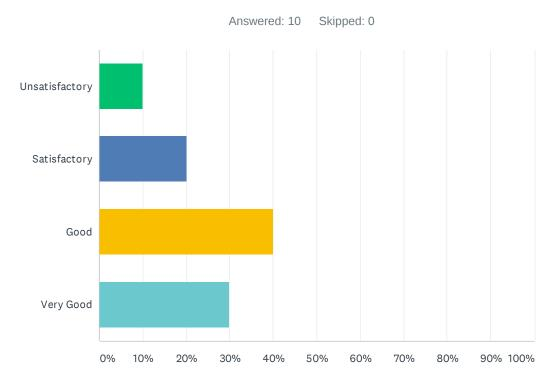
ANSWER CHOICES	RESPONSES	
Unsatisfactory	10.00%	1
Satisfactory	30.00%	3
Good	10.00%	1
Very Good	50.00%	5
TOTAL		10

Q5 What was the Availability and access to IT resources (lab, software, Internet, etc.) ?



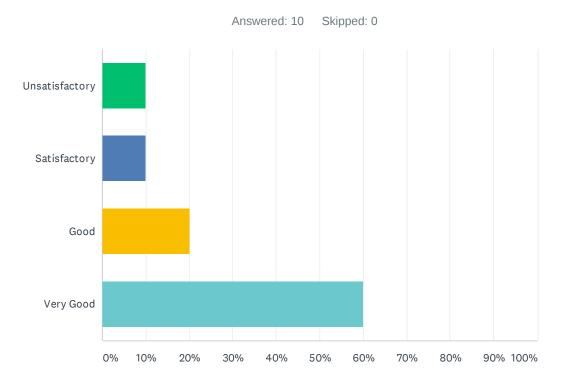
ANSWER CHOICES	RESPONSES	
Unsatisfactory	10.00%	1
Satisfactory	30.00%	3
Good	10.00%	1
Very Good	50.00%	5
TOTAL		10

Q6 What was the Relevance of the course in the context of overall program content



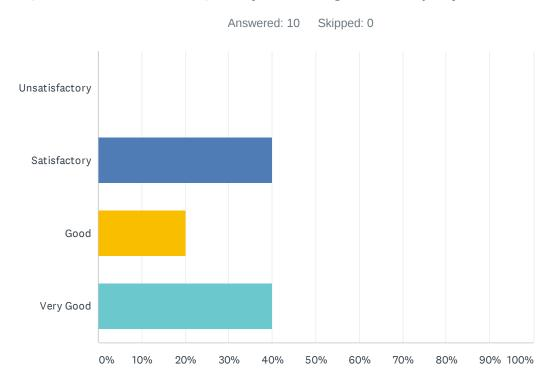
ANSWER CHOICES	RESPONSES	
Unsatisfactory	10.00%	1
Satisfactory	20.00%	2
Good	40.00%	4
Very Good	30.00%	3
TOTAL		10

Q7 What was the Relevance of the course to real life situations?



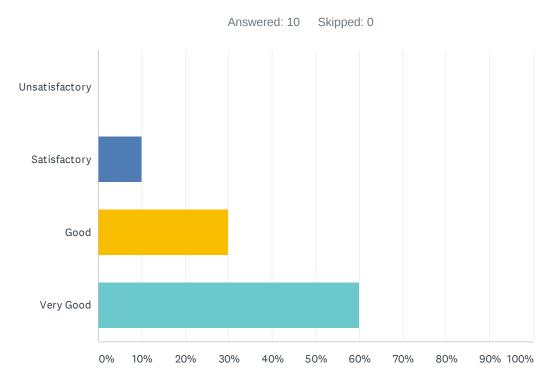
ANSWER CHOICES	RESPONSES	
Unsatisfactory	10.00%	1
Satisfactory	10.00%	1
Good	20.00%	2
Very Good	60.00%	6
TOTAL		10

Q8 What was the Quality of assignments/projects/tests?



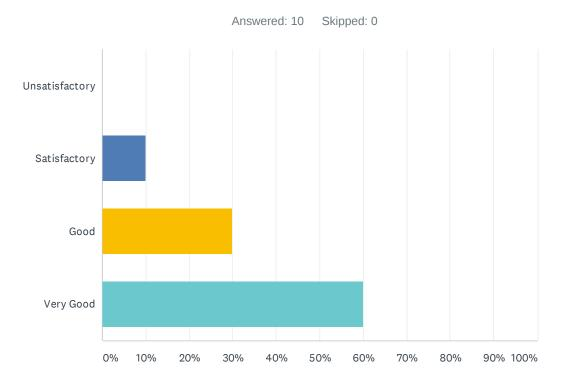
ANSWER CHOICES	RESPONSES	
Unsatisfactory	0.00%	0
Satisfactory	40.00%	4
Good	20.00%	2
Very Good	40.00%	4
TOTAL		10

Q9 How would you state the Fairness of evaluation?



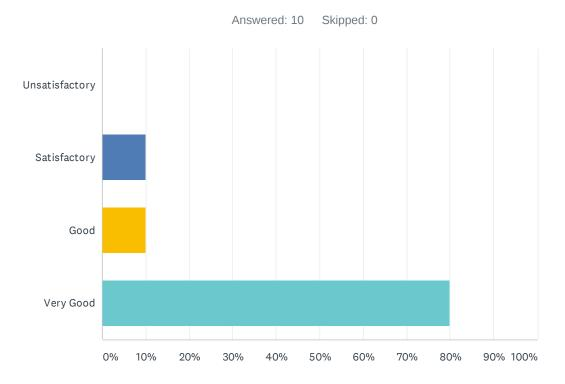
ANSWER CHOICES	RESPONSES	
Unsatisfactory	0.00%	0
Satisfactory	10.00%	1
Good	30.00%	3
Very Good	60.00%	6
TOTAL		10

Q10 What is your Overall rating of the course?



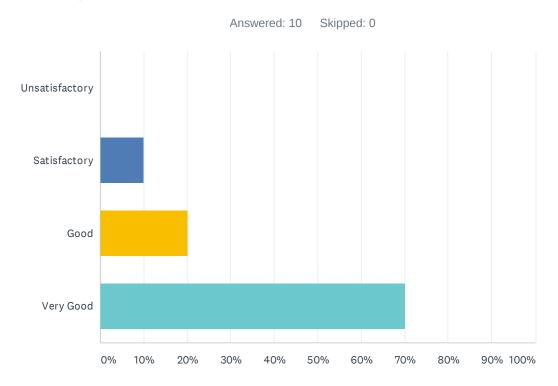
ANSWER CHOICES	RESPONSES	
Unsatisfactory	0.00%	0
Satisfactory	10.00%	1
Good	30.00%	3
Very Good	60.00%	6
TOTAL		10

Q11 The Knowledge-base of the teacher (as perceived by the student) is



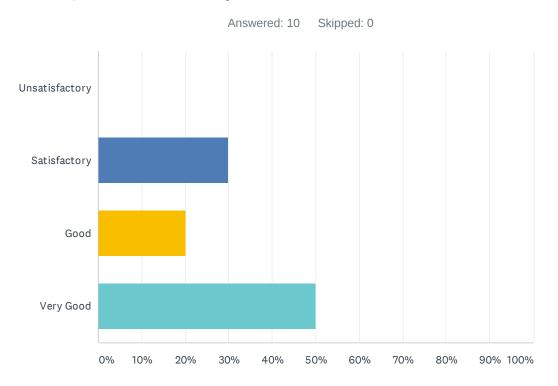
ANSWER CHOICES	RESPONSES	
Unsatisfactory	0.00%	0
Satisfactory	10.00%	1
Good	10.00%	1
Very Good	80.00%	8
TOTAL		10

Q12 The Communication skills of the teacher is



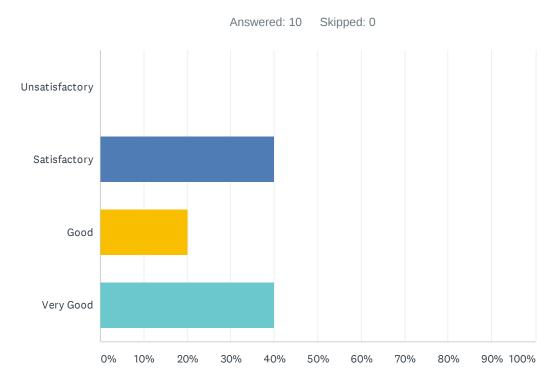
ANSWER CHOICES	RESPONSES	
Unsatisfactory	0.00%	0
Satisfactory	10.00%	1
Good	20.00%	2
Very Good	70.00%	7
TOTAL		10

Q13 The Sincerity/Commitment of the teacher is



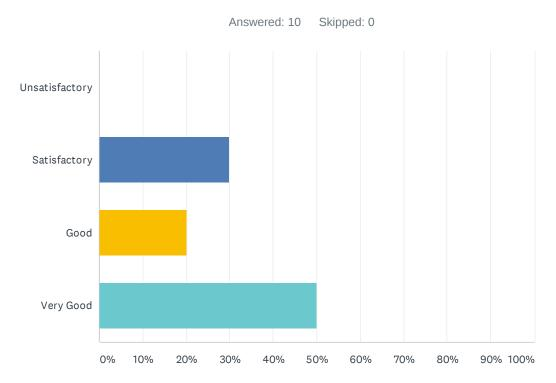
ANSWER CHOICES	RESPONSES	
Unsatisfactory	0.00%	0
Satisfactory	30.00%	3
Good	20.00%	2
Very Good	50.00%	5
TOTAL		10

Q14 The Interest Generated by Teacher is



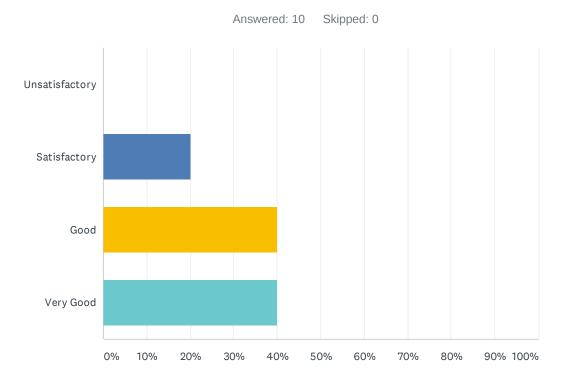
ANSWER CHOICES	RESPONSES	
Unsatisfactory	0.00%	0
Satisfactory	40.00%	4
Good	20.00%	2
Very Good	40.00%	4
TOTAL		10

Q15 The Encouragement by the teacher for participation by students during the classes is



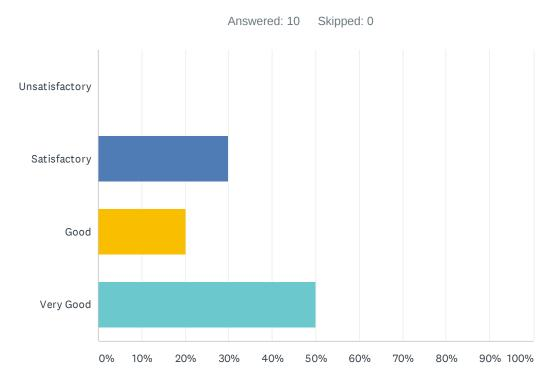
ANSWER CHOICES	RESPONSES	
Unsatisfactory	0.00%	0
Satisfactory	30.00%	3
Good	20.00%	2
Very Good	50.00%	5
TOTAL		10

Q16 The Ability to integrate course material with other courses in the programme is



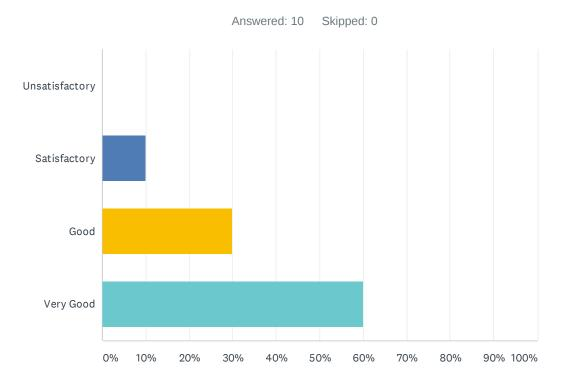
ANSWER CHOICES	RESPONSES	
Unsatisfactory	0.00%	0
Satisfactory	20.00%	2
Good	40.00%	4
Very Good	40.00%	4
TOTAL		10

Q17 The Ability to design tests/assignments/examinations, etc. to evaluate students' understanding of the course is



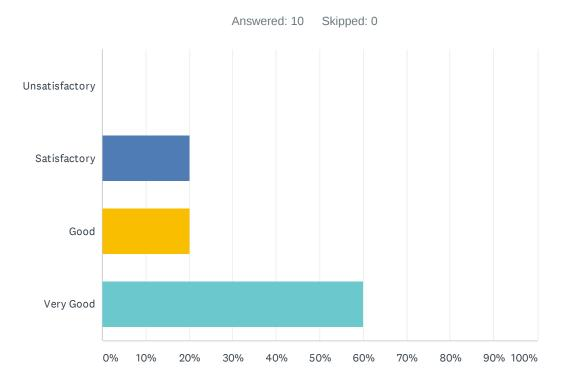
ANSWER CHOICES	RESPONSES	
Unsatisfactory	0.00%	0
Satisfactory	30.00%	3
Good	20.00%	2
Very Good	50.00%	5
TOTAL		10

Q18 The General behaviour and attitude is



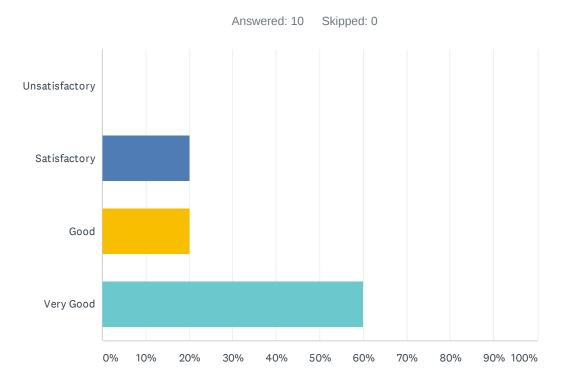
ANSWER CHOICES	RESPONSES	
Unsatisfactory	0.00%	0
Satisfactory	10.00%	1
Good	30.00%	3
Very Good	60.00%	6
TOTAL		10

Q19 The Accessibility of the teacher beyond the class hour is



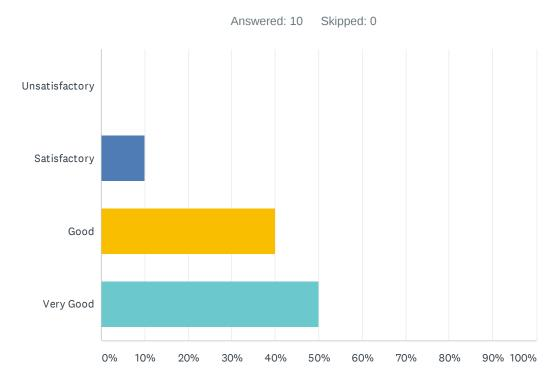
ANSWER CHOICES	RESPONSES	
Unsatisfactory	0.00%	0
Satisfactory	20.00%	2
Good	20.00%	2
Very Good	60.00%	6
TOTAL		10

Q20 The Ability to act as an advisor and mentor is



ANSWER CHOICES	RESPONSES	
Unsatisfactory	0.00%	0
Satisfactory	20.00%	2
Good	20.00%	2
Very Good	60.00%	6
TOTAL		10

Q21 The Overall rating is



ANSWER CHOICES	RESPONSES	
Unsatisfactory	0.00%	0
Satisfactory	10.00%	1
Good	40.00%	4
Very Good	50.00%	5
TOTAL		10