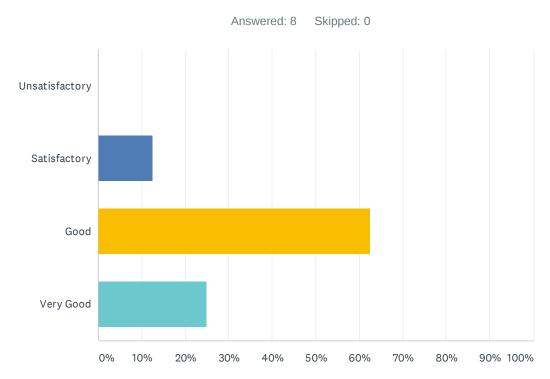
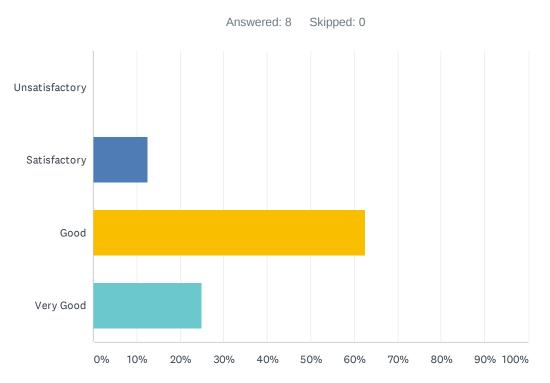
### Q1 1. What was Quality of the Academic Content of the course



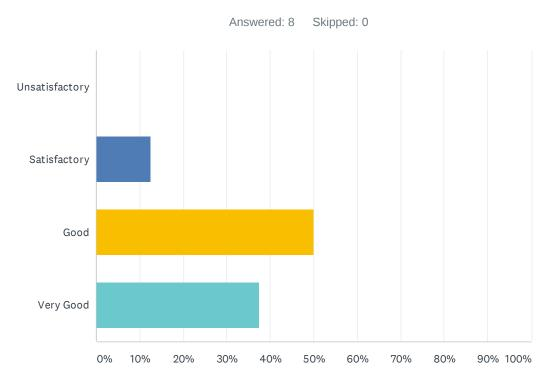
| ANSWER CHOICES | RESPONSES |   |
|----------------|-----------|---|
| Unsatisfactory | 0.00%     | 0 |
| Satisfactory   | 12.50%    | 1 |
| Good           | 62.50%    | 5 |
| Very Good      | 25.00%    | 2 |
| TOTAL          |           | 8 |

## Q2 What were the Learning Values from this course (in terms of knowledge, concepts, manual skills, analytical ability) ?



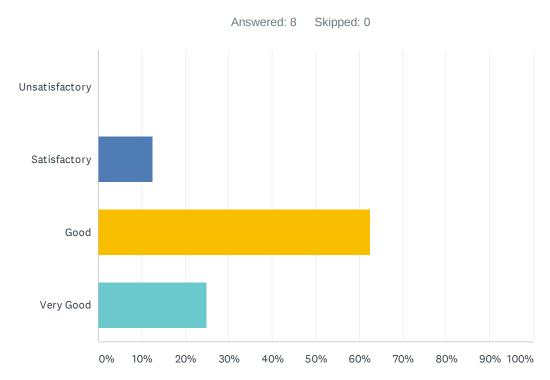
| ANSWER CHOICES | RESPONSES |   |
|----------------|-----------|---|
| Unsatisfactory | 0.00%     | 0 |
| Satisfactory   | 12.50%    | 1 |
| Good           | 62.50%    | 5 |
| Very Good      | 25.00%    | 2 |
| TOTAL          |           | 8 |

#### Q3 What was extent of coverage of the course in the class ?



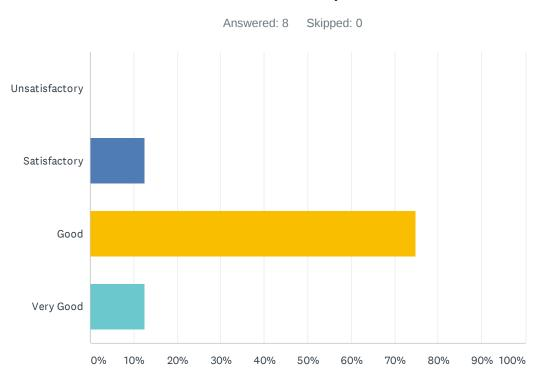
| ANSWER CHOICES | RESPONSES |   |
|----------------|-----------|---|
| Unsatisfactory | 0.00%     | 0 |
| Satisfactory   | 12.50%    | 1 |
| Good           | 50.00%    | 4 |
| Very Good      | 37.50%    | 3 |
| TOTAL          |           | 8 |

#### Q4 What was the Availability and access to relevant library resources ?



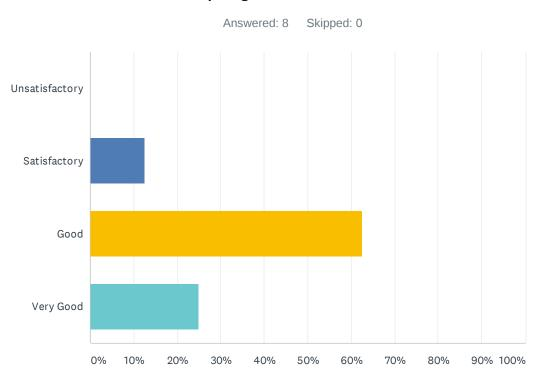
| ANSWER CHOICES | RESPONSES |   |
|----------------|-----------|---|
| Unsatisfactory | 0.00%     | 0 |
| Satisfactory   | 12.50%    | 1 |
| Good           | 62.50%    | 5 |
| Very Good      | 25.00%    | 2 |
| TOTAL          |           | 8 |

### Q5 What was the Availability and access to IT resources (lab, software, Internet, etc.) ?



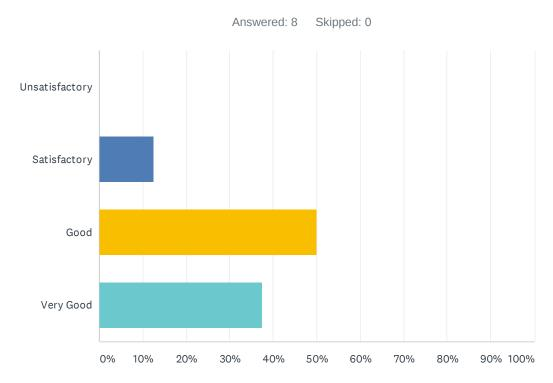
| ANSWER CHOICES | RESPONSES |   |
|----------------|-----------|---|
| Unsatisfactory | 0.00%     | 0 |
| Satisfactory   | 12.50%    | 1 |
| Good           | 75.00%    | 6 |
| Very Good      | 12.50%    | 1 |
| TOTAL          |           | 8 |

## Q6 What was the Relevance of the course in the context of overall program content



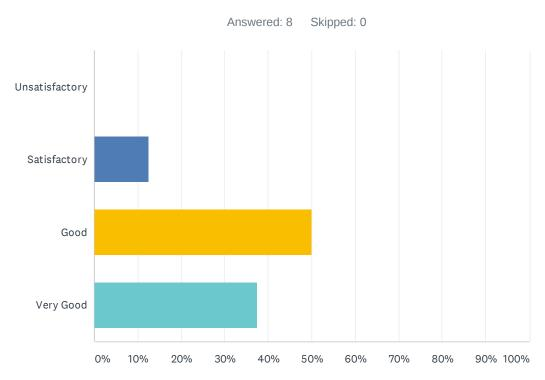
| ANSWER CHOICES | RESPONSES |   |
|----------------|-----------|---|
| Unsatisfactory | 0.00%     | 0 |
| Satisfactory   | 12.50%    | 1 |
| Good           | 62.50%    | 5 |
| Very Good      | 25.00%    | 2 |
| TOTAL          |           | 8 |

#### Q7 What was the Relevance of the course to real life situations ?

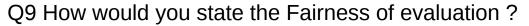


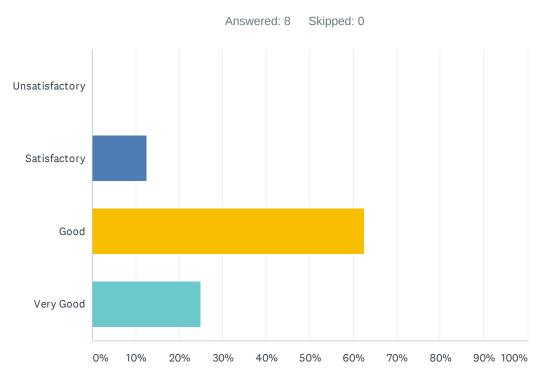
| ANSWER CHOICES | RESPONSES |   |
|----------------|-----------|---|
| Unsatisfactory | 0.00%     | 0 |
| Satisfactory   | 12.50%    | 1 |
| Good           | 50.00%    | 4 |
| Very Good      | 37.50%    | 3 |
| TOTAL          |           | 8 |

### Q8 What was the Quality of assignments/projects/tests ?

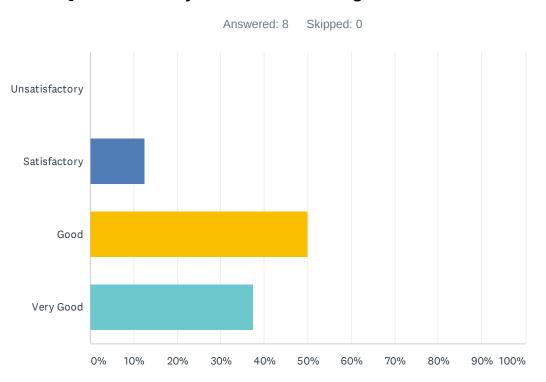


| ANSWER CHOICES | RESPONSES |   |
|----------------|-----------|---|
| Unsatisfactory | 0.00%     | 0 |
| Satisfactory   | 12.50%    | 1 |
| Good           | 50.00%    | 4 |
| Very Good      | 37.50%    | 3 |
| TOTAL          |           | 8 |





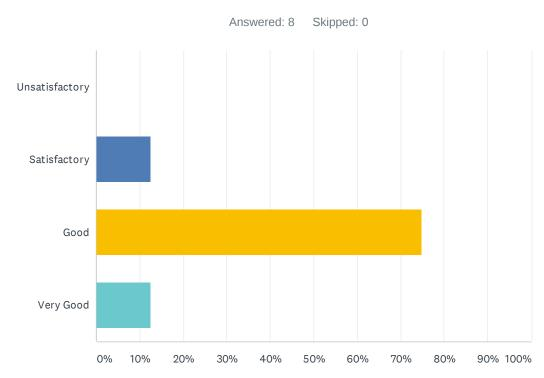
| ANSWER CHOICES | RESPONSES |   |
|----------------|-----------|---|
| Unsatisfactory | 0.00%     | 0 |
| Satisfactory   | 12.50%    | 1 |
| Good           | 62.50%    | 5 |
| Very Good      | 25.00%    | 2 |
| TOTAL          |           | 8 |



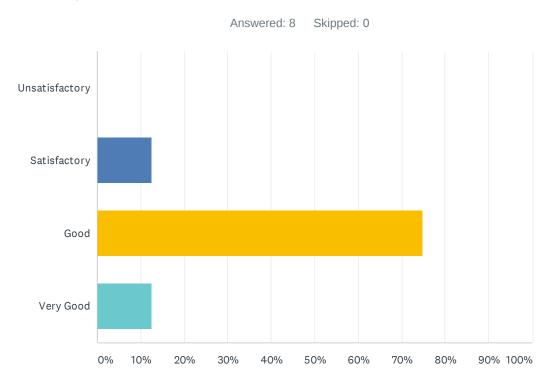
| ANSWER CHOICES | RESPONSES |   |
|----------------|-----------|---|
| Unsatisfactory | 0.00%     | 0 |
| Satisfactory   | 12.50%    | 1 |
| Good           | 50.00%    | 4 |
| Very Good      | 37.50%    | 3 |
| TOTAL          |           | 8 |

#### Q10 What is your Overall rating of the course ?

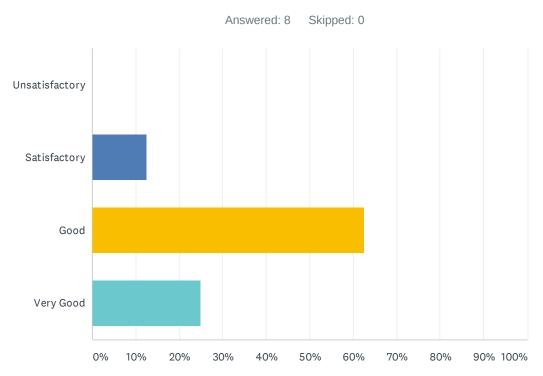
#### Q11 The Knowledge-base of the teacher (as perceived by the student) is



| ANSWER CHOICES | RESPONSES |   |
|----------------|-----------|---|
| Unsatisfactory | 0.00%     | 0 |
| Satisfactory   | 12.50%    | 1 |
| Good           | 75.00%    | 6 |
| Very Good      | 12.50%    | 1 |
| TOTAL          |           | 8 |

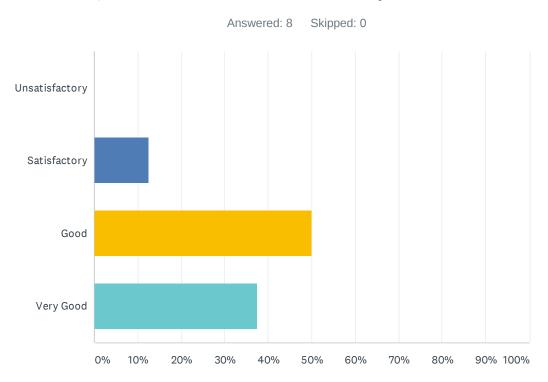


| ANSWER CHOICES | RESPONSES |   |
|----------------|-----------|---|
| Unsatisfactory | 0.00%     | 0 |
| Satisfactory   | 12.50%    | 1 |
| Good           | 75.00%    | 6 |
| Very Good      | 12.50%    | 1 |
| TOTAL          |           | 8 |



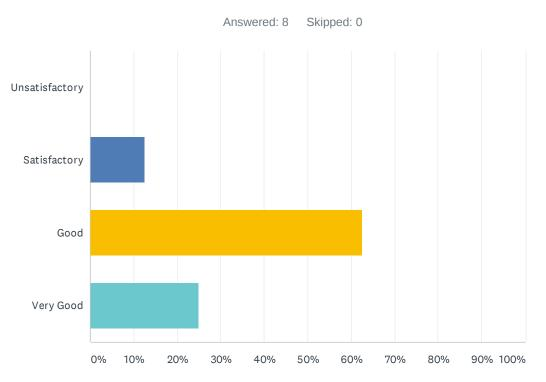
### Q13 The Sincerity/Commitment of the teacher is

| ANSWER CHOICES | RESPONSES |   |
|----------------|-----------|---|
| Unsatisfactory | 0.00%     | 0 |
| Satisfactory   | 12.50%    | 1 |
| Good           | 62.50%    | 5 |
| Very Good      | 25.00%    | 2 |
| TOTAL          |           | 8 |



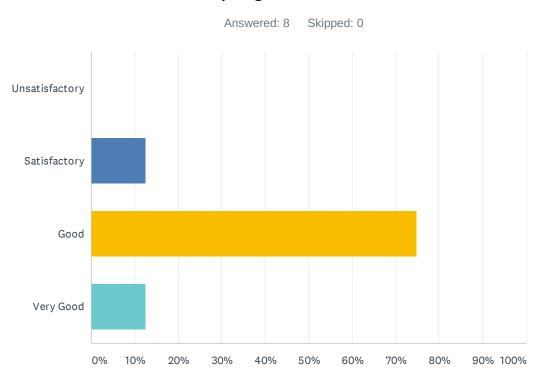
| ANSWER CHOICES | RESPONSES |   |
|----------------|-----------|---|
| Unsatisfactory | 0.00%     | 0 |
| Satisfactory   | 12.50%    | 1 |
| Good           | 50.00%    | 4 |
| Very Good      | 37.50%    | 3 |
| TOTAL          |           | 8 |

## Q15 The Encouragement by the teacher for participation by students during the classes is



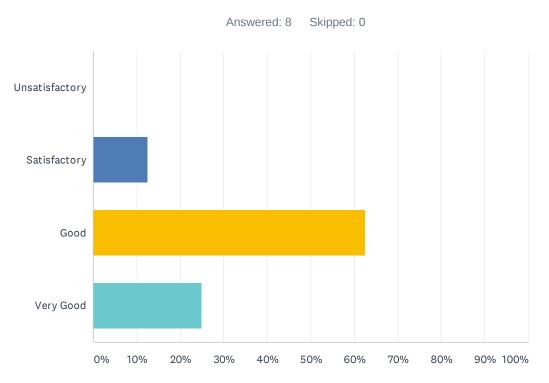
| ANSWER CHOICES | RESPONSES |   |
|----------------|-----------|---|
| Unsatisfactory | 0.00%     | 0 |
| Satisfactory   | 12.50%    | 1 |
| Good           | 62.50%    | 5 |
| Very Good      | 25.00%    | 2 |
| TOTAL          |           | 8 |

# Q16 The Ability to integrate course material with other courses in the programme is

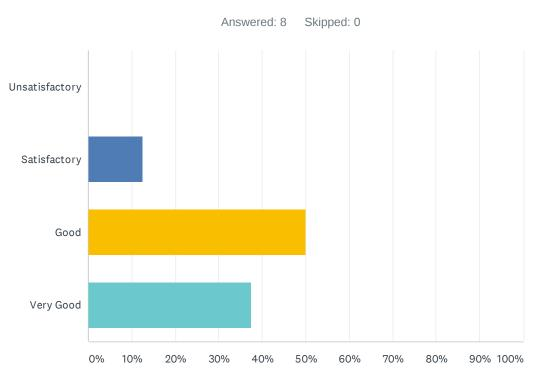


| ANSWER CHOICES | RESPONSES |   |
|----------------|-----------|---|
| Unsatisfactory | 0.00%     | 0 |
| Satisfactory   | 12.50%    | 1 |
| Good           | 75.00%    | 6 |
| Very Good      | 12.50%    | 1 |
| TOTAL          |           | 8 |

## Q17 The Ability to design tests/assignments/examinations, etc. to evaluate students' understanding of the course is



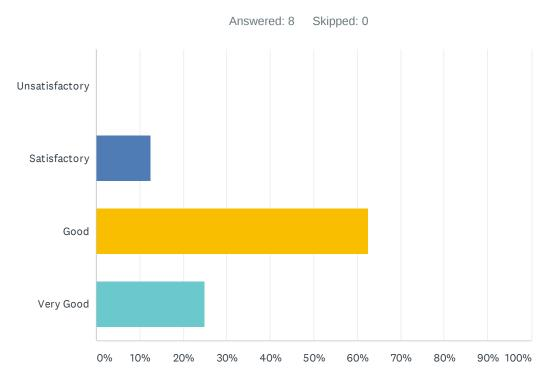
| ANSWER CHOICES | RESPONSES |   |
|----------------|-----------|---|
| Unsatisfactory | 0.00%     | 0 |
| Satisfactory   | 12.50%    | 1 |
| Good           | 62.50%    | 5 |
| Very Good      | 25.00%    | 2 |
| TOTAL          |           | 8 |



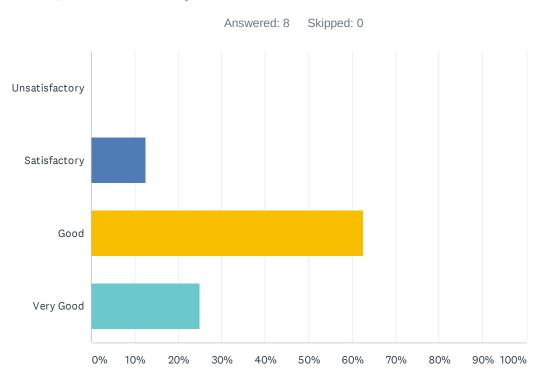
| ANSWER CHOICES | RESPONSES |   |
|----------------|-----------|---|
| Unsatisfactory | 0.00%     | 0 |
| Satisfactory   | 12.50%    | 1 |
| Good           | 50.00%    | 4 |
| Very Good      | 37.50%    | 3 |
| TOTAL          |           | 8 |

#### Q18 The General behaviour and attitude is

### Q19 The Accessibility of the teacher beyond the class hour is

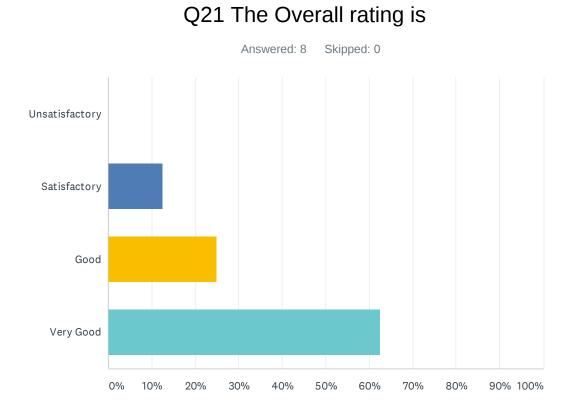


| ANSWER CHOICES | RESPONSES |   |
|----------------|-----------|---|
| Unsatisfactory | 0.00%     | 0 |
| Satisfactory   | 12.50%    | 1 |
| Good           | 62.50%    | 5 |
| Very Good      | 25.00%    | 2 |
| TOTAL          |           | 8 |



|  | O20 The Ability | to act as an advisor | and mentor is |
|--|-----------------|----------------------|---------------|
|--|-----------------|----------------------|---------------|

| ANSWER CHOICES | RESPONSES |   |
|----------------|-----------|---|
| Unsatisfactory | 0.00%     | 0 |
| Satisfactory   | 12.50%    | 1 |
| Good           | 62.50%    | 5 |
| Very Good      | 25.00%    | 2 |
| TOTAL          |           | 8 |



| ANSWER CHOICES | RESPONSES |   |
|----------------|-----------|---|
| Unsatisfactory | 0.00%     | 0 |
| Satisfactory   | 12.50%    | 1 |
| Good           | 25.00%    | 2 |
| Very Good      | 62.50%    | 5 |
| TOTAL          |           | 8 |