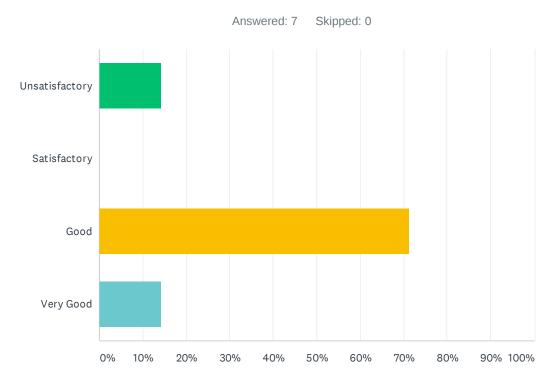
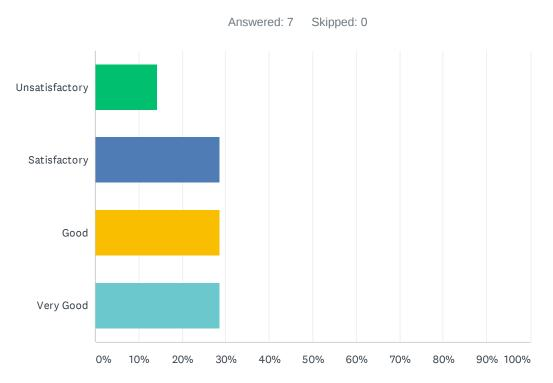
## Q1 1. What was Quality of the Academic Content of the course



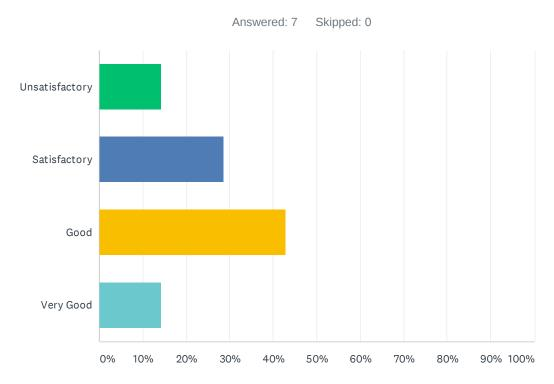
ANSWER CHOICES	RESPONSES	
Unsatisfactory	14.29%	1
Satisfactory	0.00%	0
Good	71.43%	5
Very Good	14.29%	1
TOTAL		7

# Q2 What were the Learning Values from this course (in terms of knowledge, concepts, manual skills, analytical ability) ?



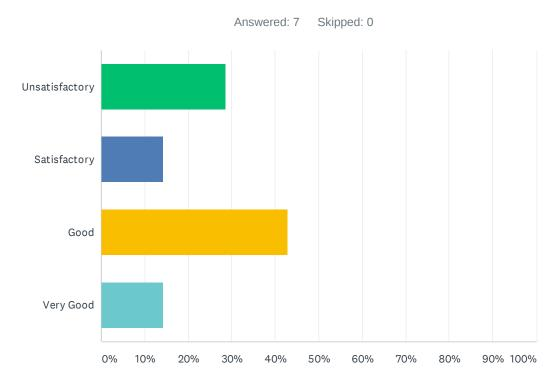
ANSWER CHOICES	RESPONSES	
Unsatisfactory	14.29%	1
Satisfactory	28.57%	2
Good	28.57%	2
Very Good	28.57%	2
TOTAL		7

### Q3 What was extent of coverage of the course in the class ?



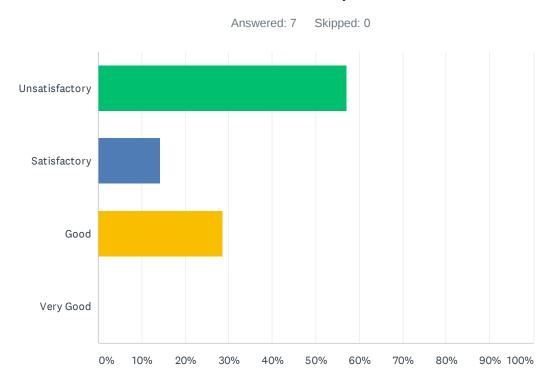
ANSWER CHOICES	RESPONSES	
Unsatisfactory	14.29%	1
Satisfactory	28.57%	2
Good	42.86%	3
Very Good	14.29%	1
TOTAL		7

### Q4 What was the Availability and access to relevant library resources ?



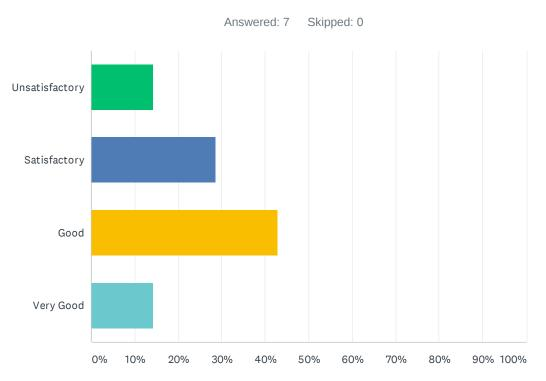
ANSWER CHOICES	RESPONSES	
Unsatisfactory	28.57%	2
Satisfactory	14.29%	1
Good	42.86%	3
Very Good	14.29%	1
TOTAL		7

## Q5 What was the Availability and access to IT resources (lab, software, Internet, etc.) ?



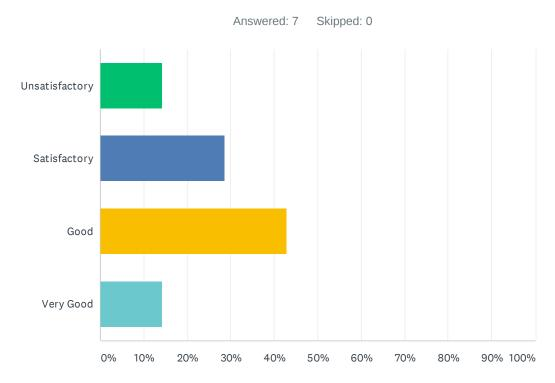
ANSWER CHOICES	RESPONSES	
Unsatisfactory	57.14%	4
Satisfactory	14.29%	1
Good	28.57%	2
Very Good	0.00%	0
TOTAL		7

## Q6 What was the Relevance of the course in the context of overall program content



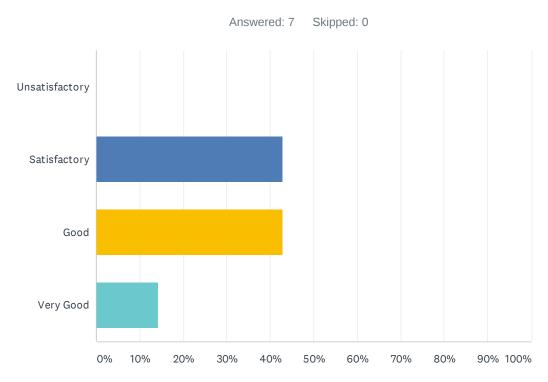
ANSWER CHOICES	RESPONSES	
Unsatisfactory	14.29%	1
Satisfactory	28.57%	2
Good	42.86%	3
Very Good	14.29%	1
TOTAL		7

## Q7 What was the Relevance of the course to real life situations ?

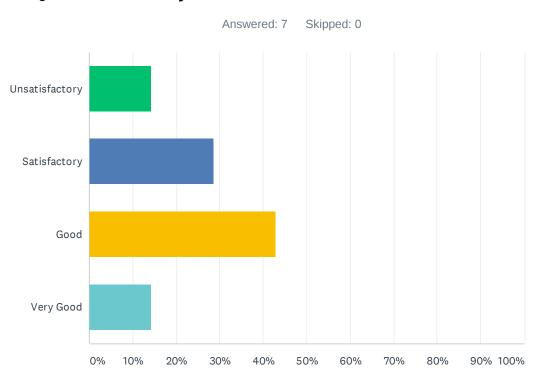


ANSWER CHOICES	RESPONSES	
Unsatisfactory	14.29%	1
Satisfactory	28.57%	2
Good	42.86%	3
Very Good	14.29%	1
TOTAL		7

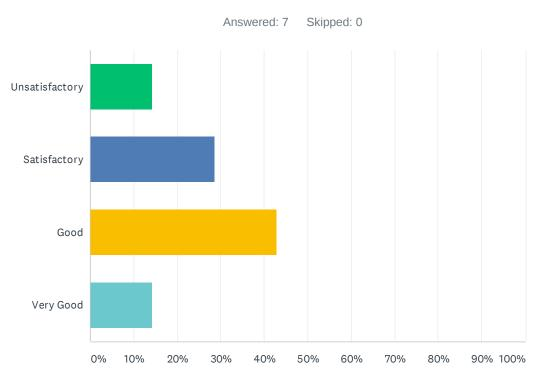
## Q8 What was the Quality of assignments/projects/tests ?



ANSWER CHOICES	RESPONSES	
Unsatisfactory	0.00%	0
Satisfactory	42.86%	3
Good	42.86%	3
Very Good	14.29%	1
TOTAL		7



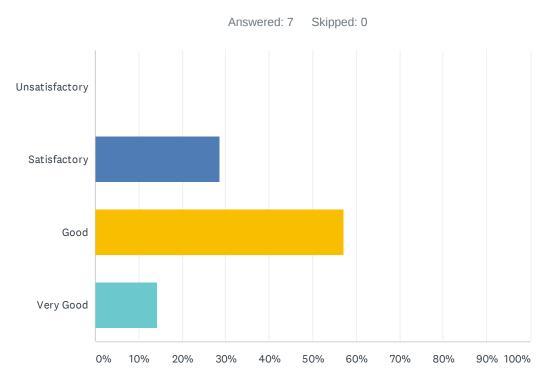
ANSWER CHOICES	RESPONSES	
Unsatisfactory	14.29%	1
Satisfactory	28.57%	2
Good	42.86%	3
Very Good	14.29%	1
TOTAL		7



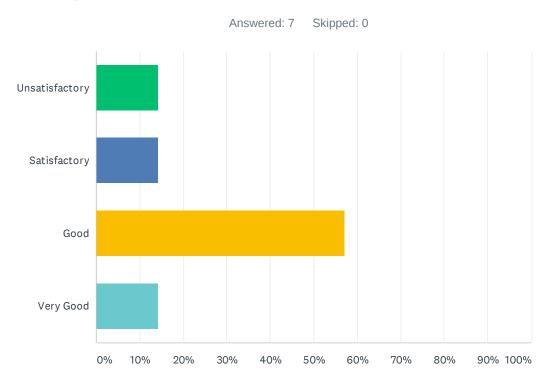
## Q10 What is your Overall rating of the course ?

ANSWER CHOICES	RESPONSES	
Unsatisfactory	14.29%	1
Satisfactory	28.57%	2
Good	42.86%	3
Very Good	14.29%	1
TOTAL		7

### Q11 The Knowledge-base of the teacher (as perceived by the student) is

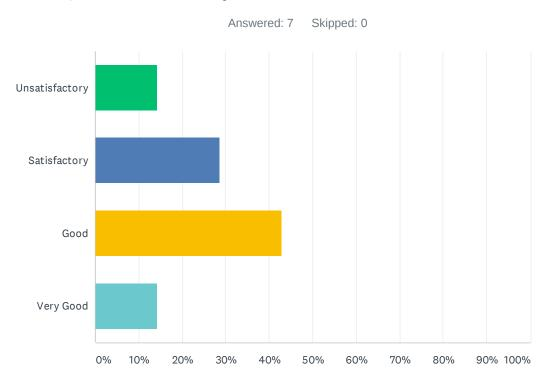


ANSWER CHOICES	RESPONSES	
Unsatisfactory	0.00%	0
Satisfactory	28.57%	2
Good	57.14%	4
Very Good	14.29%	1
TOTAL		7



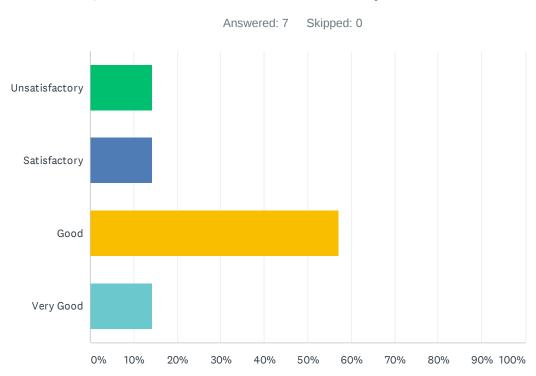
## Q12 The Communication skills of the teacher is

ANSWER CHOICES	RESPONSES	
Unsatisfactory	14.29%	1
Satisfactory	14.29%	1
Good	57.14%	4
Very Good	14.29%	1
TOTAL		7



## Q13 The Sincerity/Commitment of the teacher is

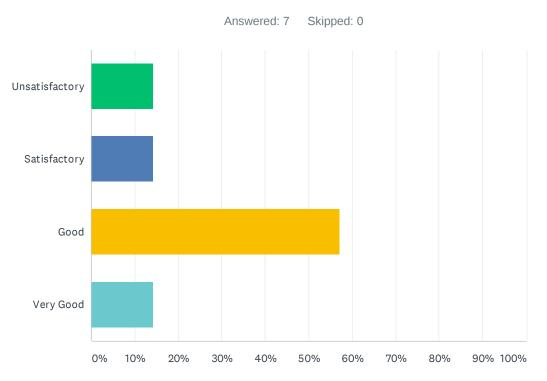
ANSWER CHOICES	RESPONSES	
Unsatisfactory	14.29%	1
Satisfactory	28.57%	2
Good	42.86%	3
Very Good	14.29%	1
TOTAL		7



ANSWER CHOICES	RESPONSES	
Unsatisfactory	14.29%	1
Satisfactory	14.29%	1
Good	57.14%	4
Very Good	14.29%	1
TOTAL		7

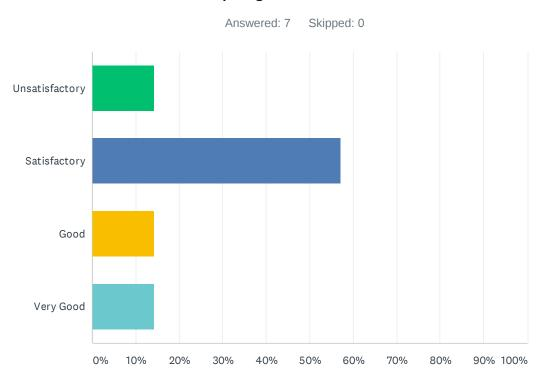
### Q14 The Interest Generated by Teacher is

# Q15 The Encouragement by the teacher for participation by students during the classes is



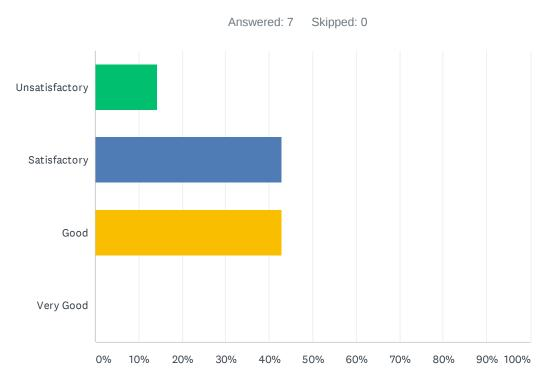
ANSWER CHOICES	RESPONSES	
Unsatisfactory	14.29%	1
Satisfactory	14.29%	1
Good	57.14%	4
Very Good	14.29%	1
TOTAL		7

## Q16 The Ability to integrate course material with other courses in the programme is

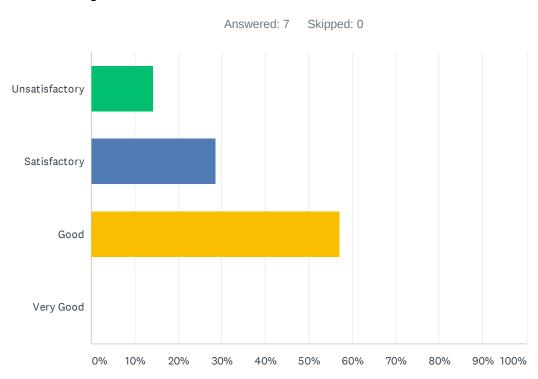


ANSWER CHOICES	RESPONSES	
Unsatisfactory	14.29%	1
Satisfactory	57.14%	4
Good	14.29%	1
Very Good	14.29%	1
TOTAL		7

# Q17 The Ability to design tests/assignments/examinations, etc. to evaluate students' understanding of the course is



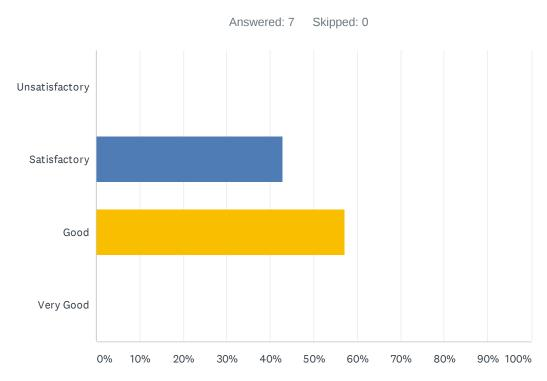
ANSWER CHOICES	RESPONSES	
Unsatisfactory	14.29%	1
Satisfactory	42.86%	3
Good	42.86%	3
Very Good	0.00%	0
TOTAL		7



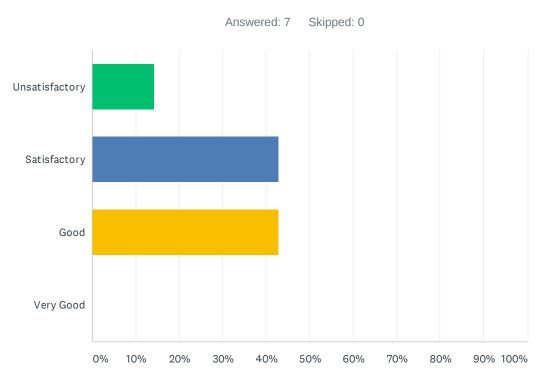
ANSWER CHOICES	RESPONSES	
Unsatisfactory	14.29%	1
Satisfactory	28.57%	2
Good	57.14%	4
Very Good	0.00%	0
TOTAL		7

## Q18 The General behaviour and attitude is

### Q19 The Accessibility of the teacher beyond the class hour is

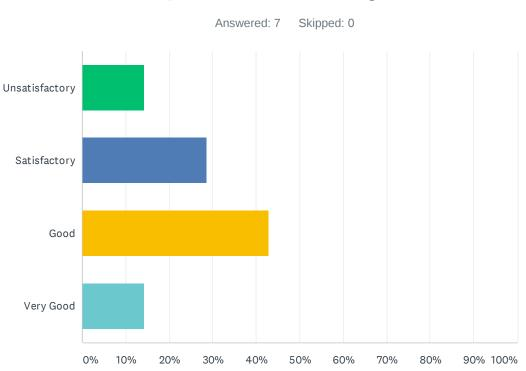


ANSWER CHOICES	RESPONSES	
Unsatisfactory	0.00%	0
Satisfactory	42.86%	3
Good	57.14%	4
Very Good	0.00%	0
TOTAL		7



### Q20 The Ability to act as an advisor and mentor is

ANSWER CHOICES	RESPONSES	
Unsatisfactory	14.29%	1
Satisfactory	42.86%	3
Good	42.86%	3
Very Good	0.00%	0
TOTAL		7



ANSWER CHOICES	RESPONSES	
Unsatisfactory	14.29%	1
Satisfactory	28.57%	2
Good	42.86%	3
Very Good	14.29%	1
TOTAL		7

## Q21 The Overall rating is