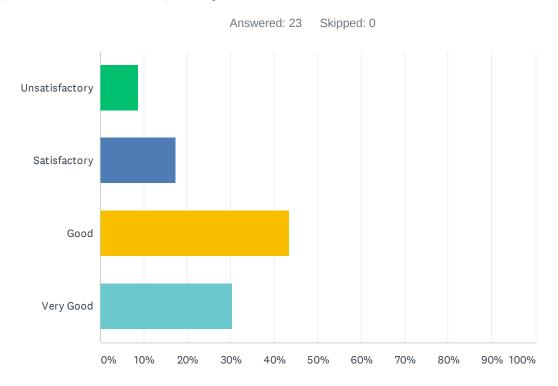
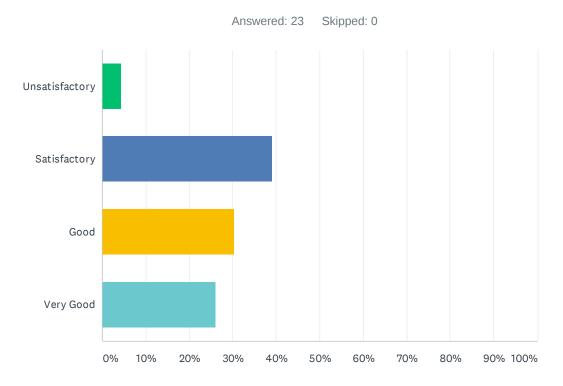
Q1 1. What was Quality of the Academic Content of the course



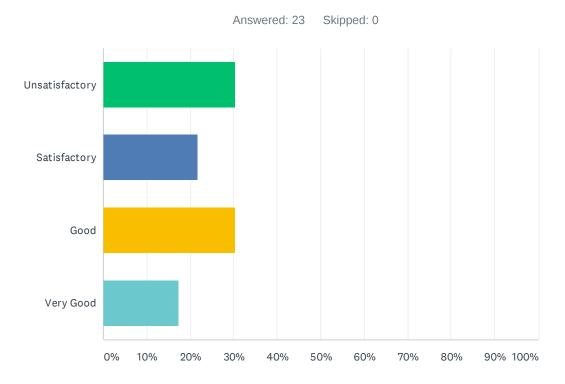
ANSWER CHOICES	RESPONSES	
Unsatisfactory	8.70%	2
Satisfactory	17.39%	4
Good	43.48%	10
Very Good	30.43%	7
TOTAL		23

Q2 What were the Learning Values from this course (in terms of knowledge, concepts, manual skills, analytical ability)?



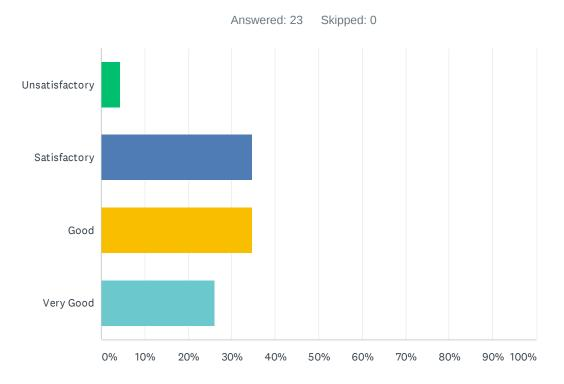
ANSWER CHOICES	RESPONSES	
Unsatisfactory	4.35%	1
Satisfactory	39.13%	9
Good	30.43%	7
Very Good	26.09%	6
TOTAL		23

Q3 What was extent of coverage of the course in the class?



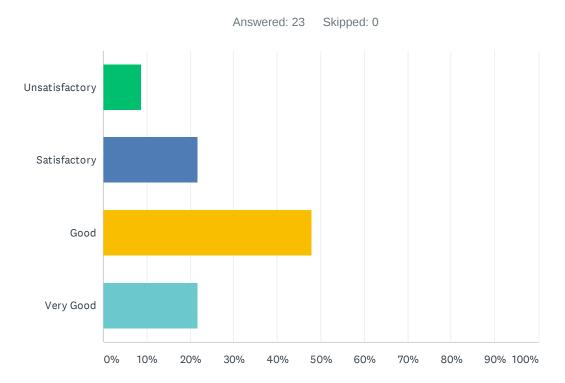
ANSWER CHOICES	RESPONSES	
Unsatisfactory	30.43%	7
Satisfactory	21.74%	5
Good	30.43%	7
Very Good	17.39%	4
TOTAL		23

Q4 What was the Availability and access to relevant library resources?



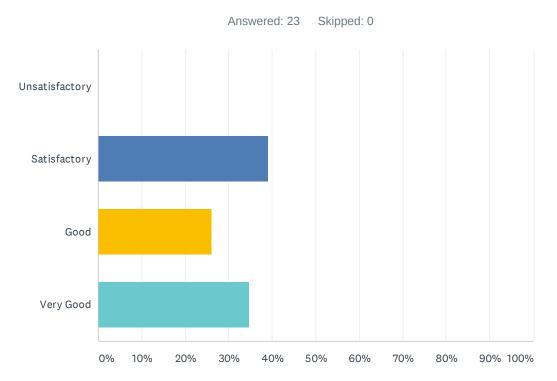
ANSWER CHOICES	RESPONSES	
Unsatisfactory	4.35%	1
Satisfactory	34.78%	8
Good	34.78%	8
Very Good	26.09%	6
TOTAL		23

Q5 What was the Availability and access to IT resources (lab, software, Internet, etc.) ?



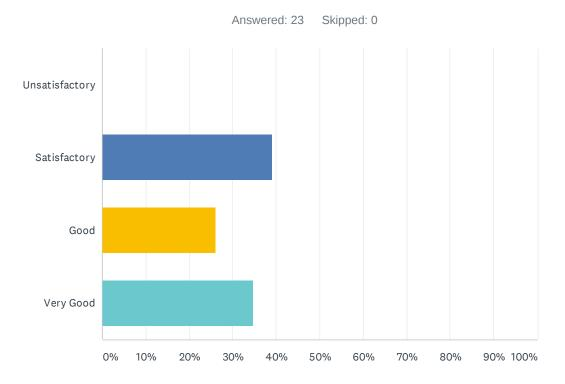
ANSWER CHOICES	RESPONSES	
Unsatisfactory	8.70%	2
Satisfactory	21.74%	5
Good	47.83%	11
Very Good	21.74%	5
TOTAL		23

Q6 What was the Relevance of the course in the context of overall program content



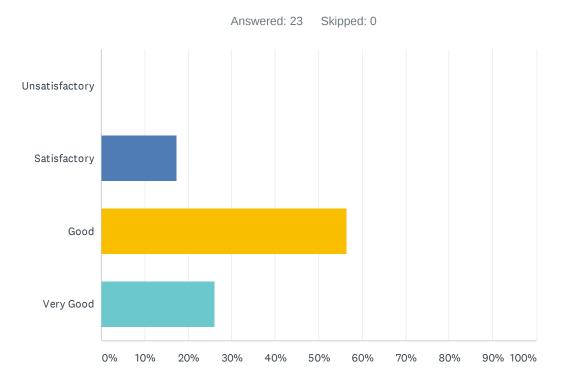
ANSWER CHOICES	RESPONSES	
Unsatisfactory	0.00%	0
Satisfactory	39.13%	9
Good	26.09%	6
Very Good	34.78%	8
TOTAL		23

Q7 What was the Relevance of the course to real life situations?



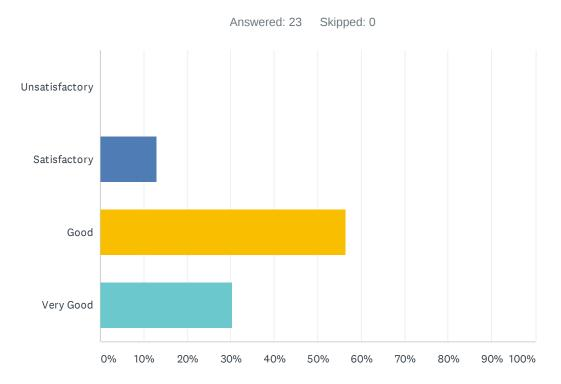
ANSWER CHOICES	RESPONSES	
Unsatisfactory	0.00%	0
Satisfactory	39.13%	9
Good	26.09%	6
Very Good	34.78%	8
TOTAL		23

Q8 What was the Quality of assignments/projects/tests?



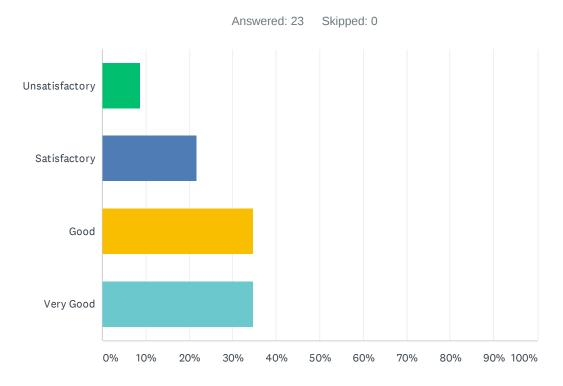
ANSWER CHOICES	RESPONSES	
Unsatisfactory	0.00%	0
Satisfactory	17.39%	4
Good	56.52%	13
Very Good	26.09%	6
TOTAL		23

Q9 How would you state the Fairness of evaluation?



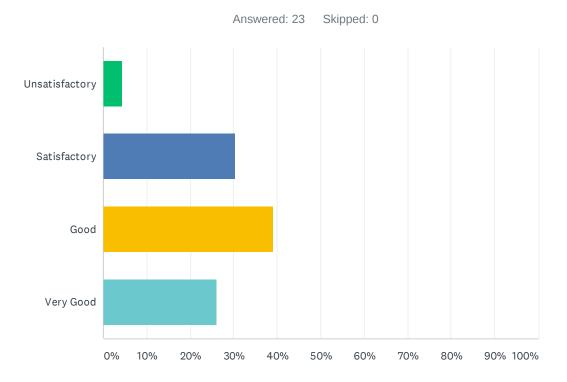
ANSWER CHOICES	RESPONSES	
Unsatisfactory	0.00%	0
Satisfactory	13.04%	3
Good	56.52%	13
Very Good	30.43%	7
TOTAL		23

Q10 What is your Overall rating of the course?



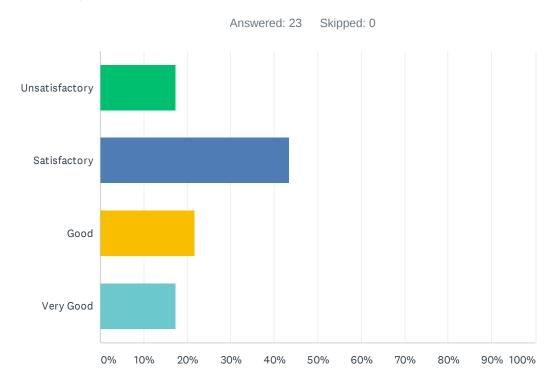
ANSWER CHOICES	RESPONSES	
Unsatisfactory	8.70%	2
Satisfactory	21.74%	5
Good	34.78%	8
Very Good	34.78%	8
TOTAL		23

Q11 The Knowledge-base of the teacher (as perceived by the student) is



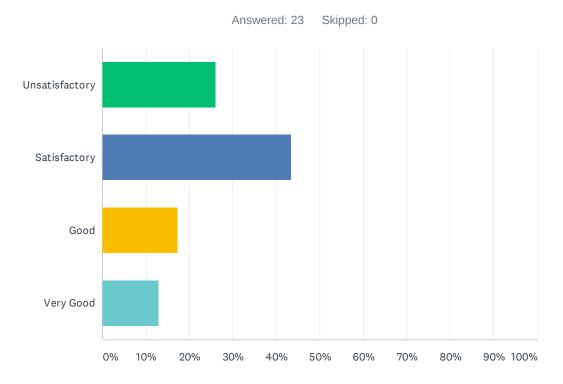
ANSWER CHOICES	RESPONSES	
Unsatisfactory	4.35%	1
Satisfactory	30.43%	7
Good	39.13%	9
Very Good	26.09%	6
TOTAL		23

Q12 The Communication skills of the teacher is



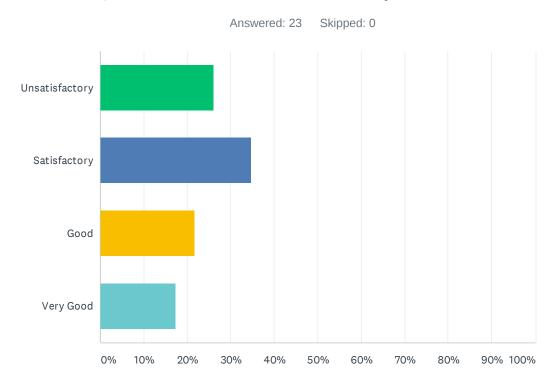
ANSWER CHOICES	RESPONSES	
Unsatisfactory	17.39%	4
Satisfactory	43.48%	10
Good	21.74%	5
Very Good	17.39%	4
TOTAL		23

Q13 The Sincerity/Commitment of the teacher is



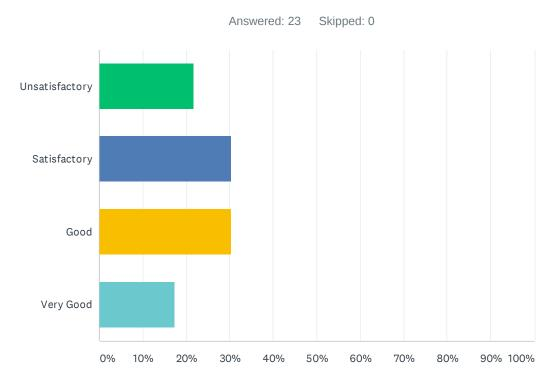
ANSWER CHOICES	RESPONSES	
Unsatisfactory	26.09%	6
Satisfactory	43.48%	10
Good	17.39%	4
Very Good	13.04%	3
TOTAL		23

Q14 The Interest Generated by Teacher is



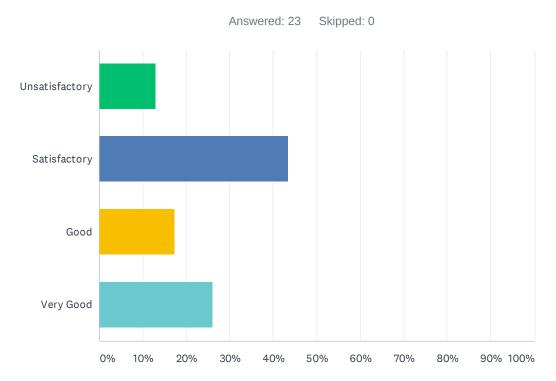
ANSWER CHOICES	RESPONSES	
Unsatisfactory	26.09%	6
Satisfactory	34.78%	8
Good	21.74%	5
Very Good	17.39%	4
TOTAL		23

Q15 The Encouragement by the teacher for participation by students during the classes is



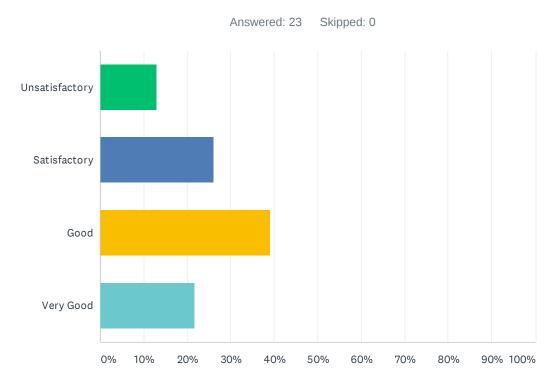
ANSWER CHOICES	RESPONSES	
Unsatisfactory	21.74%	5
Satisfactory	30.43%	7
Good	30.43%	7
Very Good	17.39%	4
TOTAL		23

Q16 The Ability to integrate course material with other courses in the programme is



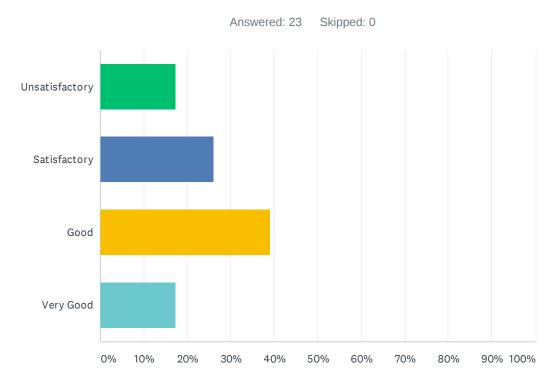
ANSWER CHOICES	RESPONSES	
Unsatisfactory	13.04%	3
Satisfactory	43.48%	10
Good	17.39%	4
Very Good	26.09%	6
TOTAL		23

Q17 The Ability to design tests/assignments/examinations, etc. to evaluate students' understanding of the course is



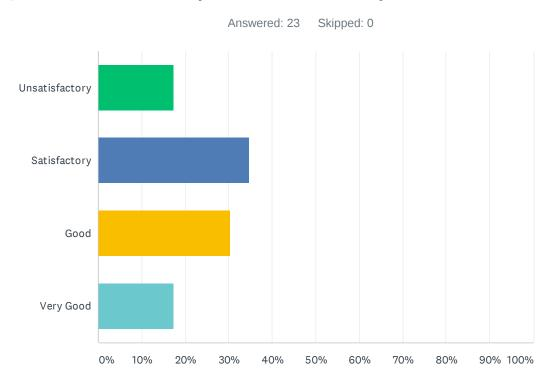
ANSWER CHOICES	RESPONSES	
Unsatisfactory	13.04%	3
Satisfactory	26.09%	6
Good	39.13%	9
Very Good	21.74%	5
TOTAL		23

Q18 The General behaviour and attitude is



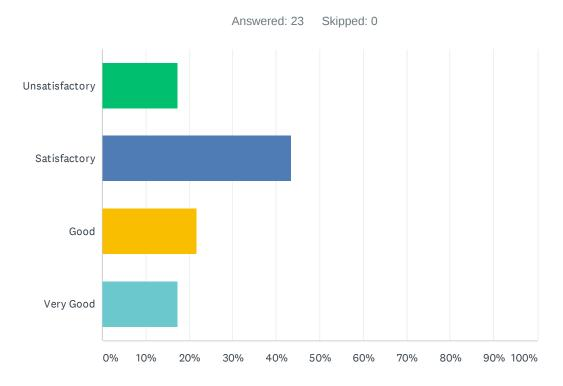
ANSWER CHOICES	RESPONSES	
Unsatisfactory	17.39%	4
Satisfactory	26.09%	6
Good	39.13%	9
Very Good	17.39%	4
TOTAL		23

Q19 The Accessibility of the teacher beyond the class hour is



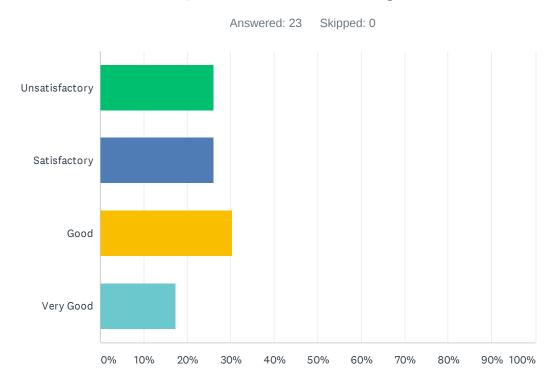
ANSWER CHOICES	RESPONSES	
Unsatisfactory	17.39%	4
Satisfactory	34.78%	8
Good	30.43%	7
Very Good	17.39%	4
TOTAL		23

Q20 The Ability to act as an advisor and mentor is



ANSWER CHOICES	RESPONSES	
Unsatisfactory	17.39%	4
Satisfactory	43.48%	10
Good	21.74%	5
Very Good	17.39%	4
TOTAL		23

Q21 The Overall rating is



ANSWER CHOICES	RESPONSES	
Unsatisfactory	26.09%	6
Satisfactory	26.09%	6
Good	30.43%	7
Very Good	17.39%	4
TOTAL		23