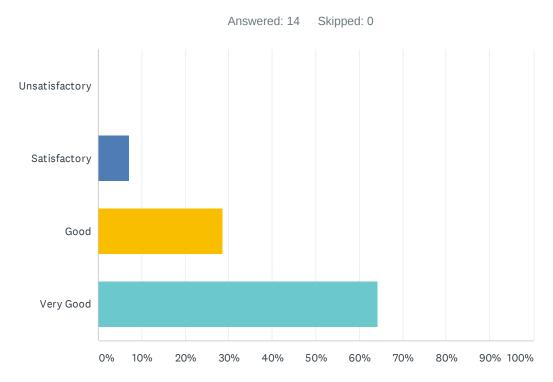
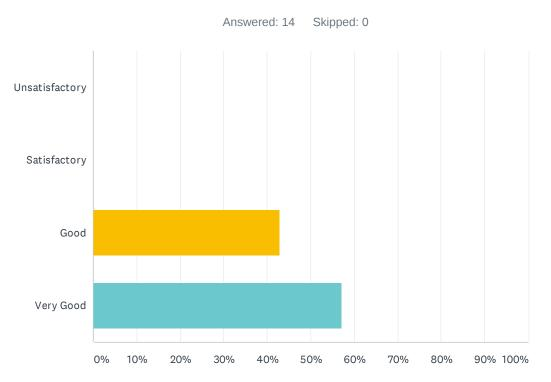
Q1 1. What was Quality of the Academic Content of the course



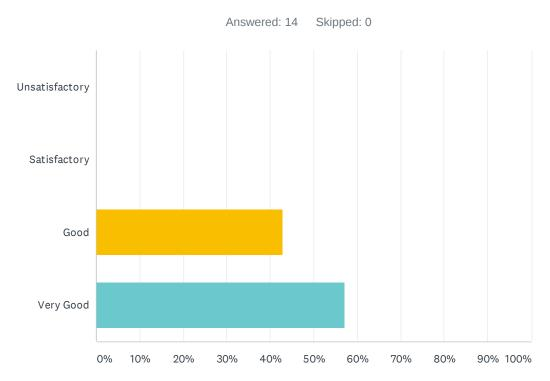
ANSWER CHOICES	RESPONSES
Unsatisfactory	0.00% 0
Satisfactory	7.14% 1
Good	28.57% 4
Very Good	64.29% 9
TOTAL	14

Q2 What were the Learning Values from this course (in terms of knowledge, concepts, manual skills, analytical ability) ?



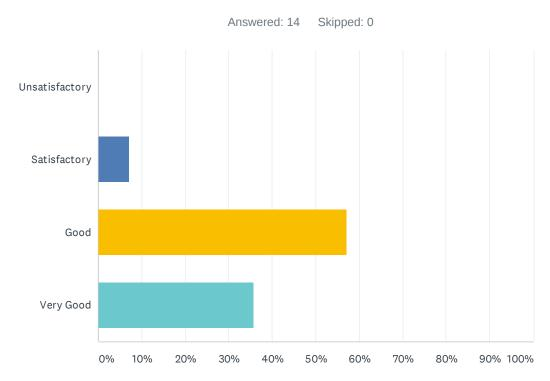
ANSWER CHOICES	RESPONSES	
Unsatisfactory	0.00%	0
Satisfactory	0.00%	0
Good	42.86%	6
Very Good	57.14%	8
TOTAL		14

Q3 What was extent of coverage of the course in the class ?



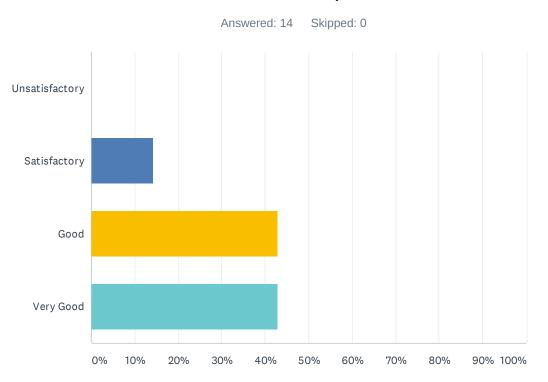
ANSWER CHOICES	RESPONSES
Unsatisfactory	0.00% 0
Satisfactory	0.00% 0
Good	42.86% 6
Very Good	57.14% 8
TOTAL	14

Q4 What was the Availability and access to relevant library resources ?



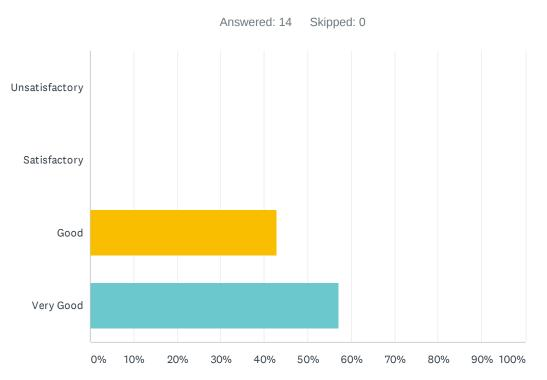
ANSWER CHOICES	RESPONSES	
Unsatisfactory	0.00%	0
Satisfactory	7.14%	1
Good	57.14%	8
Very Good	35.71% 5	5
TOTAL	14	4

Q5 What was the Availability and access to IT resources (lab, software, Internet, etc.) ?



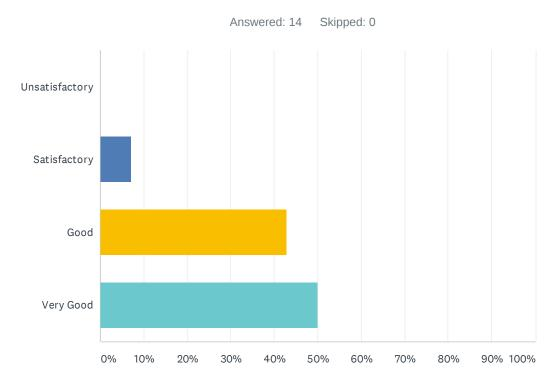
ANSWER CHOICES	RESPONSES	
Unsatisfactory	0.00%	0
Satisfactory	14.29%	2
Good	42.86%	6
Very Good	42.86%	6
TOTAL		14

Q6 What was the Relevance of the course in the context of overall program content



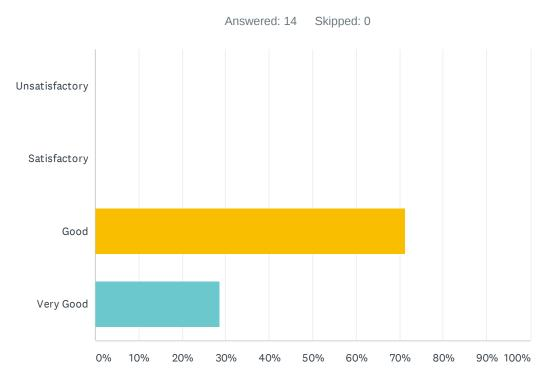
ANSWER CHOICES	RESPONSES	
Unsatisfactory	0.00%	0
Satisfactory	0.00%	0
Good	42.86%	6
Very Good	57.14%	8
TOTAL		14

Q7 What was the Relevance of the course to real life situations ?

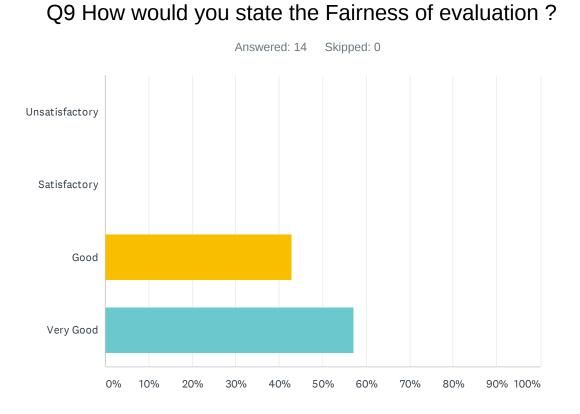


ANSWER CHOICES	RESPONSES	
Unsatisfactory	0.00%	0
Satisfactory	7.14%	1
Good	42.86%	6
Very Good	50.00%	7
TOTAL		14

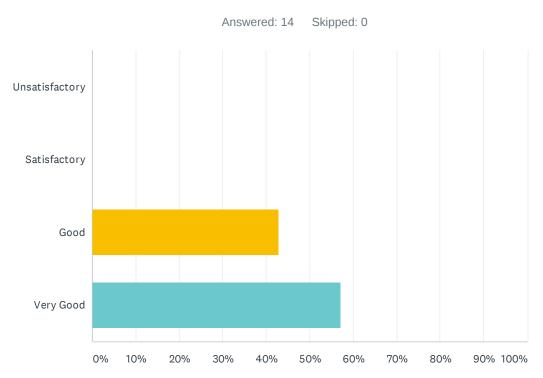
Q8 What was the Quality of assignments/projects/tests ?



ANSWER CHOICES	RESPONSES
Unsatisfactory	0.00% 0
Satisfactory	0.00% 0
Good	71.43% 10
Very Good	28.57% 4
TOTAL	14



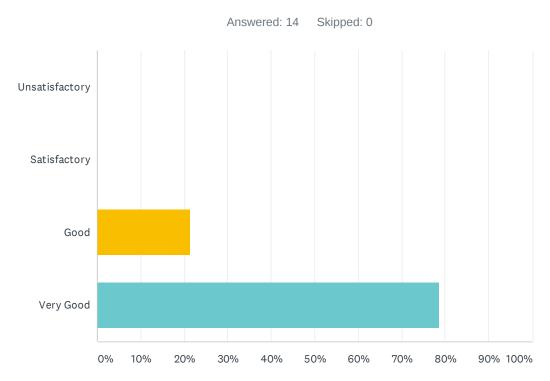
ANSWER CHOICES	RESPONSES
Unsatisfactory	0.00% 0
Satisfactory	0.00% 0
Good	42.86% 6
Very Good	57.14% 8
TOTAL	14



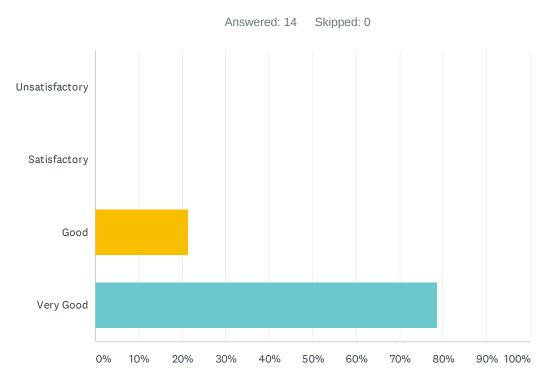
Q10 What is your Overall rating of the course ?

ANSWER CHOICES	RESPONSES	
Unsatisfactory	0.00%	0
Satisfactory	0.00%	0
Good	42.86%	6
Very Good	57.14%	8
TOTAL		14

Q11 The Knowledge-base of the teacher (as perceived by the student) is

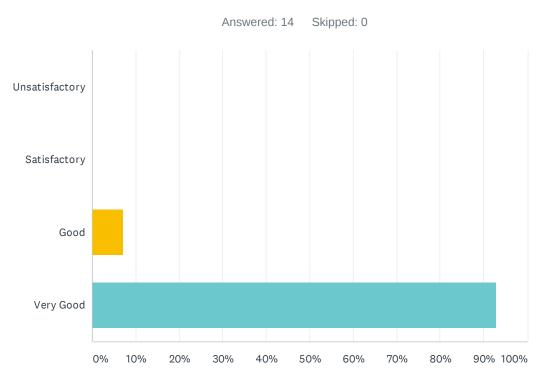


ANSWER CHOICES	RESPONSES
Unsatisfactory	0.00%
Satisfactory	0.00%
Good	21.43% 3
Very Good	78.57% 11
TOTAL	14



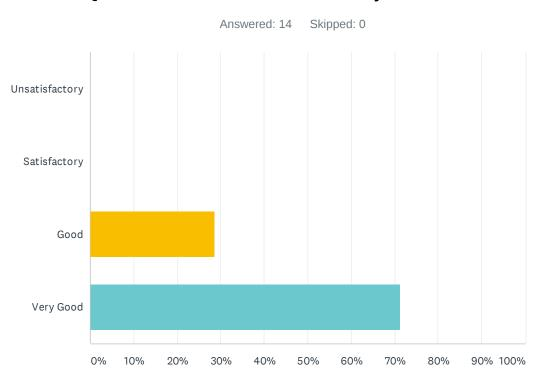
Q12 The Communication skills of the teacher is

ANSWER CHOICES	RESPONSES	
Unsatisfactory	0.00%	0
Satisfactory	0.00%	0
Good	21.43%	3
Very Good	78.57%	11
TOTAL		14



Q13 The Sincerity/Commitment of the teacher is

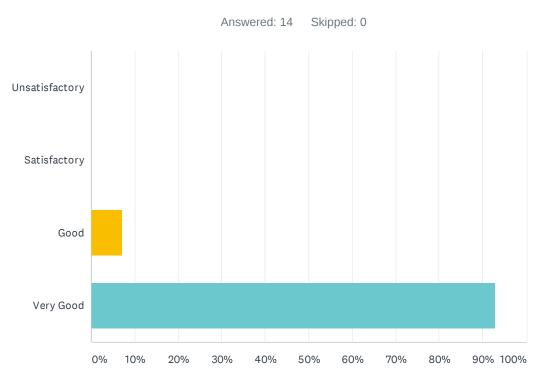
ANSWER CHOICES	RESPONSES	
Unsatisfactory	0.00%	0
Satisfactory	0.00%	0
Good	7.14%	1
Very Good	92.86%	13
TOTAL		14



Q14 The Interest Generated by	Teacher is
-------------------------------	------------

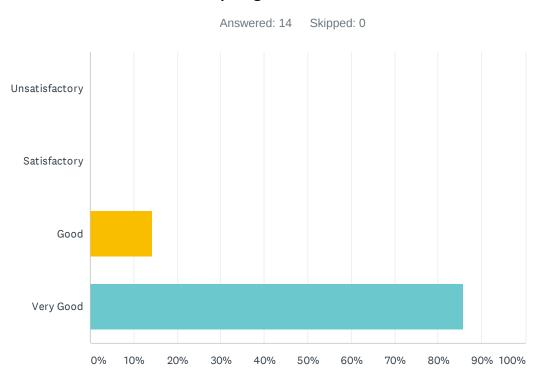
ANSWER CHOICES	RESPONSES	
Unsatisfactory	0.00%	0
Satisfactory	0.00%	0
Good	28.57%	4
Very Good	71.43%	10
TOTAL		14

Q15 The Encouragement by the teacher for participation by students during the classes is



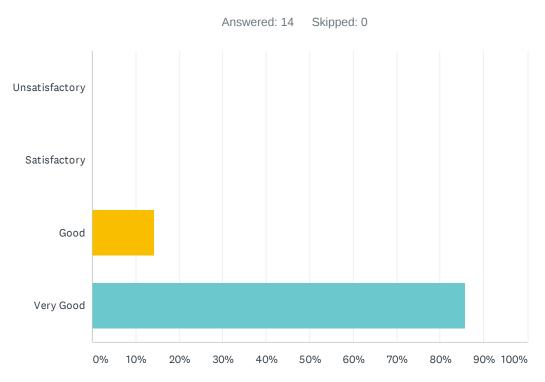
ANSWER CHOICES	RESPONSES	
Unsatisfactory	0.00%	0
Satisfactory	0.00%	0
Good	7.14%	1
Very Good	92.86%	13
TOTAL		14

Q16 The Ability to integrate course material with other courses in the programme is

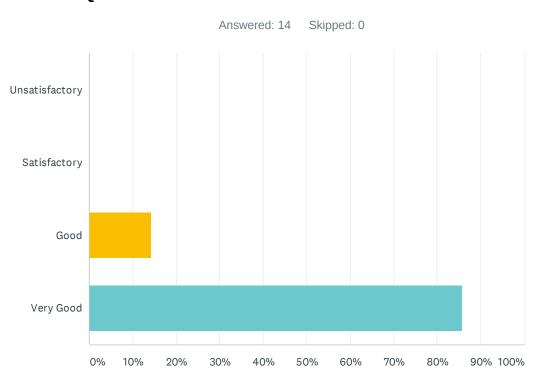


ANSWER CHOICES	RESPONSES	
Unsatisfactory	0.00%	0
Satisfactory	0.00%	0
Good	14.29%	2
Very Good	85.71%	12
TOTAL		14

Q17 The Ability to design tests/assignments/examinations, etc. to evaluate students' understanding of the course is

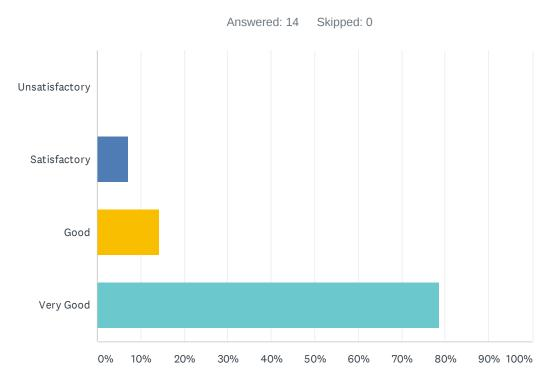


ANSWER CHOICES	RESPONSES	
Unsatisfactory	0.00%	0
Satisfactory	0.00%	0
Good	14.29%	2
Very Good	85.71%	12
TOTAL		14

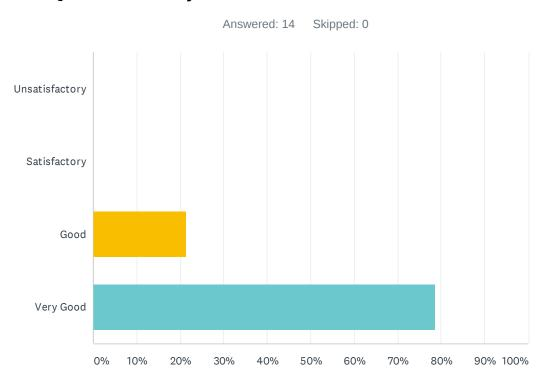


ANSWER CHOICES	RESPONSES	
Unsatisfactory	0.00%	0
Satisfactory	0.00%	0
Good	14.29%	2
Very Good	85.71%	12
TOTAL		14

Q19 The Accessibility of the teacher beyond the class hour is

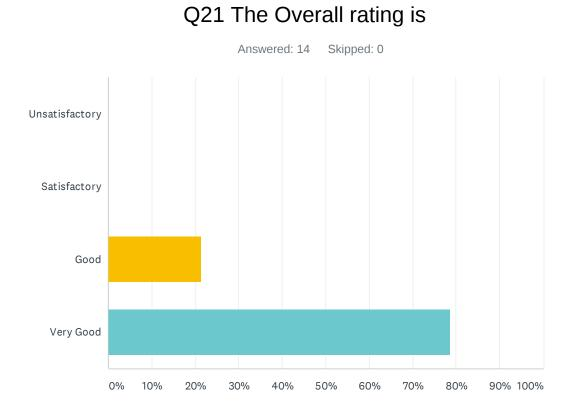


ANSWER CHOICES	RESPONSES
Unsatisfactory	0.00% 0
Satisfactory	7.14% 1
Good	14.29% 2
Very Good	78.57% 11
TOTAL	14



ANSWER CHOICES	RESPONSES
Unsatisfactory	0.00% 0
Satisfactory	0.00% 0
Good	21.43% 3
Very Good	78.57% 11
TOTAL	14

Q20 The Ability to act as an advisor and mentor is



ANSWER CHOICES	RESPONSES
Unsatisfactory	0.00% 0
Satisfactory	0.00% 0
Good	21.43% 3
Very Good	78.57% 11
TOTAL	14