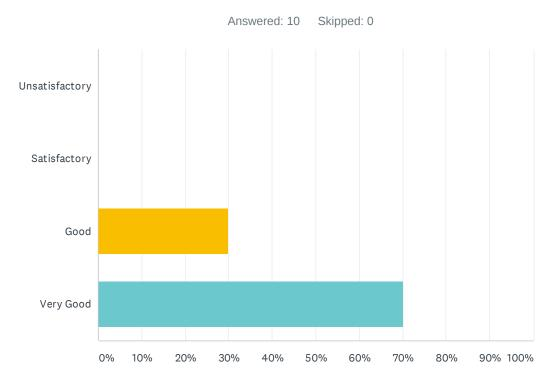
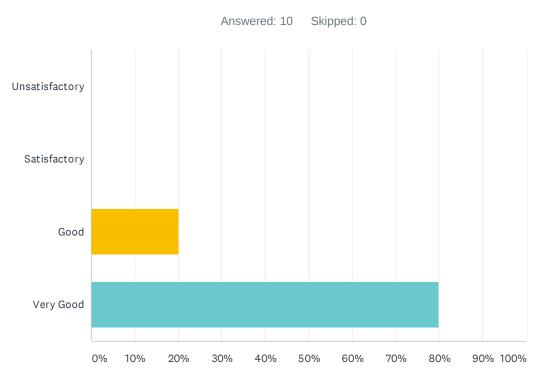
### Q1 1. What was Quality of the Academic Content of the course



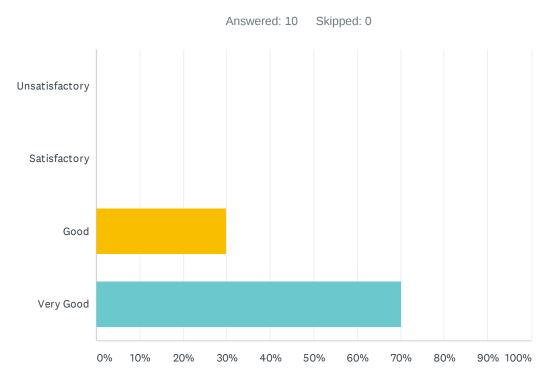
ANSWER CHOICES	RESPONSES
Unsatisfactory	0.00% 0
Satisfactory	0.00% 0
Good	30.00% 3
Very Good	70.00% 7
TOTAL	10

# Q2 What were the Learning Values from this course (in terms of knowledge, concepts, manual skills, analytical ability) ?



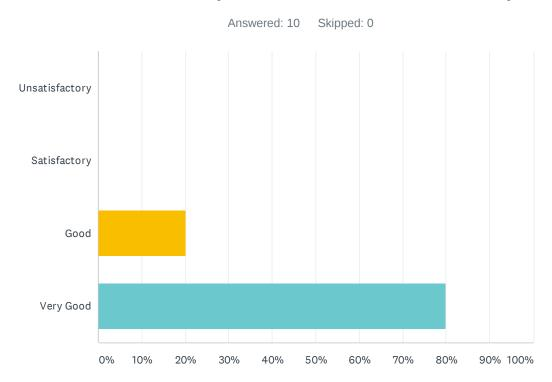
ANSWER CHOICES	RESPONSES	
Unsatisfactory	0.00%	0
Satisfactory	0.00%	0
Good	20.00%	2
Very Good	80.00%	8
TOTAL		10

#### Q3 What was extent of coverage of the course in the class ?



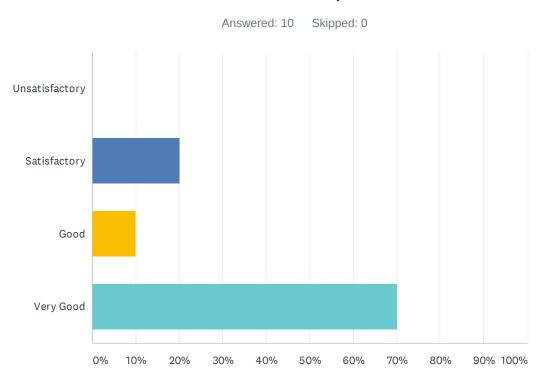
ANSWER CHOICES	RESPONSES
Unsatisfactory	0.00% 0
Satisfactory	0.00% 0
Good	30.00% 3
Very Good	70.00% 7
TOTAL	10

#### Q4 What was the Availability and access to relevant library resources ?



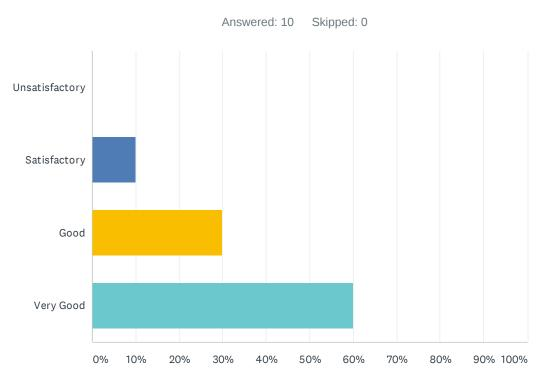
ANSWER CHOICES	RESPONSES
Unsatisfactory	0.00% 0
Satisfactory	0.00% 0
Good	20.00% 2
Very Good	80.00% 8
TOTAL	10

## Q5 What was the Availability and access to IT resources (lab, software, Internet, etc.) ?



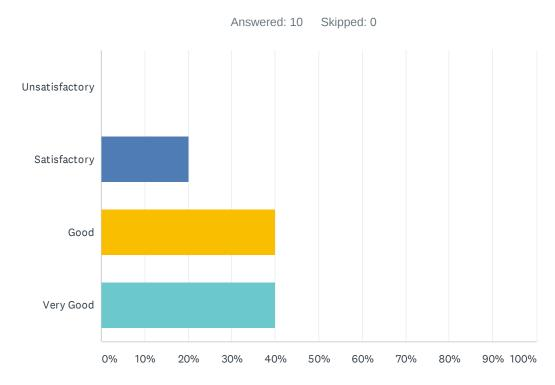
ANSWER CHOICES	RESPONSES	
Unsatisfactory	0.00%	0
Satisfactory	20.00%	2
Good	10.00%	1
Very Good	70.00%	7
TOTAL		10

## Q6 What was the Relevance of the course in the context of overall program content



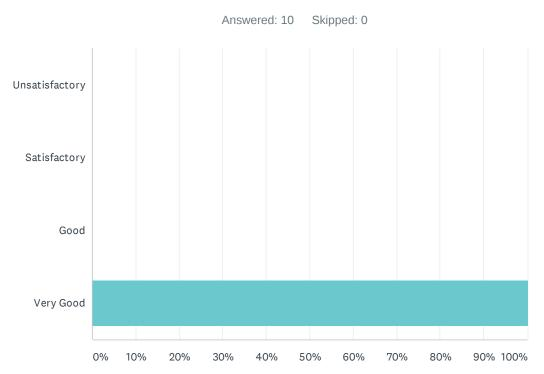
ANSWER CHOICES	RESPONSES	
Unsatisfactory	0.00%	0
Satisfactory	10.00%	1
Good	30.00%	3
Very Good	60.00%	6
TOTAL		10

#### Q7 What was the Relevance of the course to real life situations ?

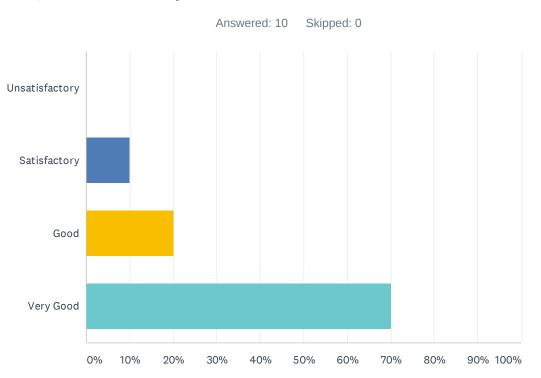


ANSWER CHOICES	RESPONSES	
Unsatisfactory	0.00%	0
Satisfactory	20.00%	2
Good	40.00%	4
Very Good	40.00%	4
TOTAL		10

### Q8 What was the Quality of assignments/projects/tests ?

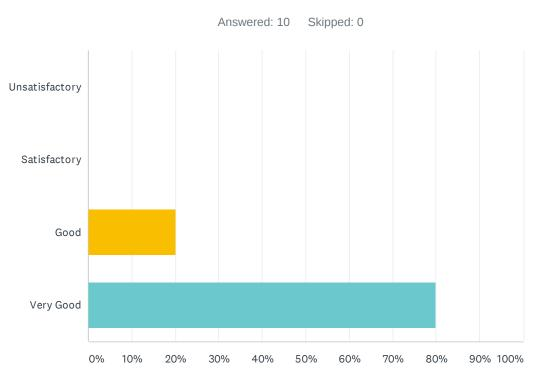


ANSWER CHOICES	RESPONSES
Unsatisfactory	0.00% 0
Satisfactory	0.00% 0
Good	0.00% 0
Very Good	100.00% 10
TOTAL	10



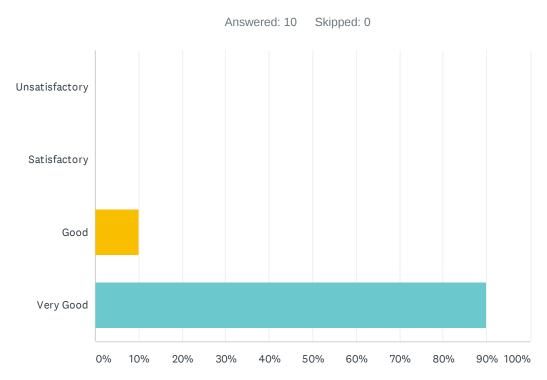
ANSWER CHOICES	RESPONSES
Unsatisfactory	0.00% 0
Satisfactory	10.00% 1
Good	20.00% 2
Very Good	70.00% 7
TOTAL	10

#### Q9 How would you state the Fairness of evaluation ?

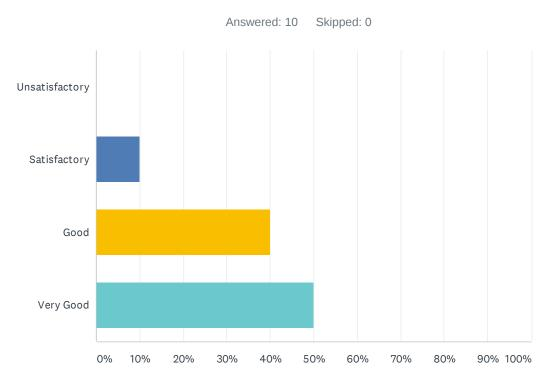


ANSWER CHOICES	RESPONSES	
Unsatisfactory	0.00%	0
Satisfactory	0.00%	0
Good	20.00%	2
Very Good	80.00%	8
TOTAL		10

#### Q11 The Knowledge-base of the teacher (as perceived by the student) is

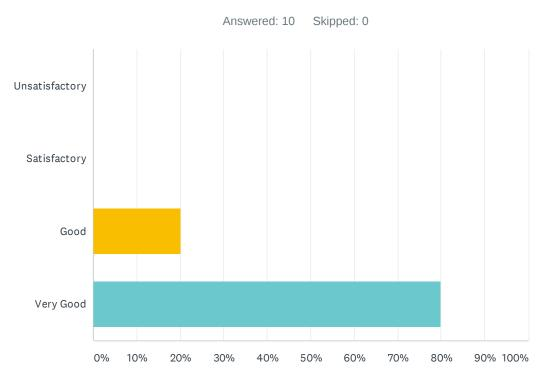


ANSWER CHOICES	RESPONSES
Unsatisfactory	0.00% 0
Satisfactory	0.00% 0
Good	10.00% 1
Very Good	90.00% 9
TOTAL	10



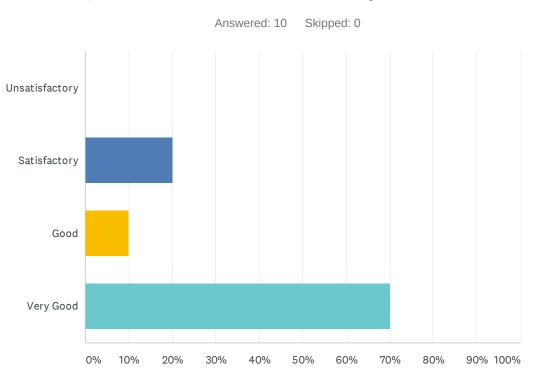
### Q12 The Communication skills of the teacher is

ANSWER CHOICES	RESPONSES	
Unsatisfactory	0.00%	С
Satisfactory	10.00%	1
Good	40.00%	4
Very Good	50.00% 5	5
TOTAL	10	С



013 The Sincerity/Co	nmitment of the teacher is

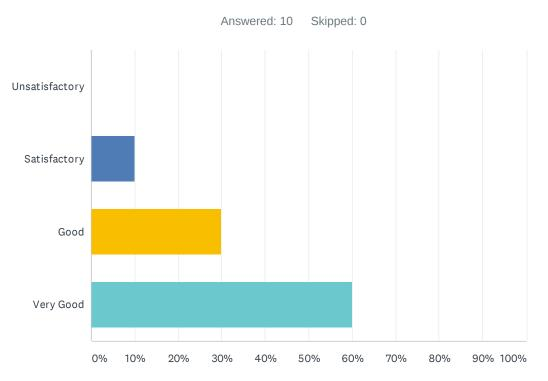
ANSWER CHOICES	RESPONSES
Unsatisfactory	0.00% 0
Satisfactory	0.00% 0
Good	20.00% 2
Very Good	80.00% 8
TOTAL	10



ANSWER CHOICES	RESPONSES
Unsatisfactory	0.00% 0
Satisfactory	20.00% 2
Good	10.00% 1
Very Good	70.00% 7
TOTAL	10

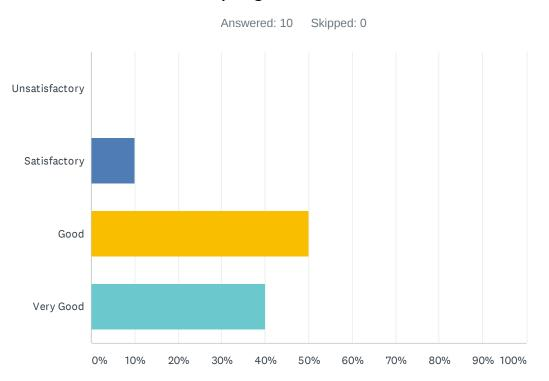
#### Q14 The Interest Generated by Teacher is

# Q15 The Encouragement by the teacher for participation by students during the classes is



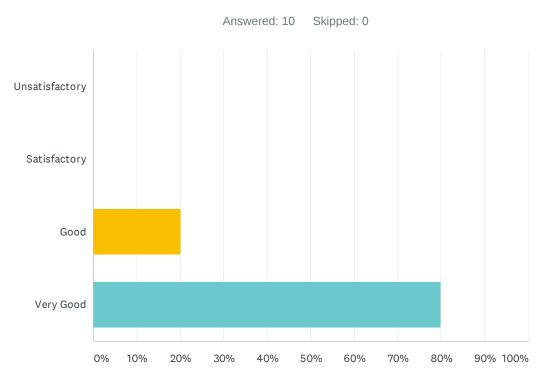
ANSWER CHOICES	RESPONSES	
Unsatisfactory	0.00%	0
Satisfactory	10.00%	1
Good	30.00%	3
Very Good	60.00%	6
TOTAL		10

## Q16 The Ability to integrate course material with other courses in the programme is

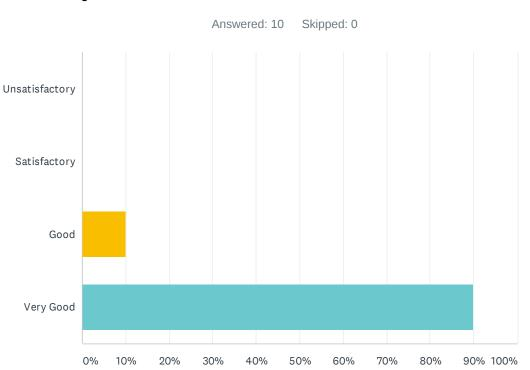


ANSWER CHOICES	RESPONSES	
Unsatisfactory	0.00%	0
Satisfactory	10.00%	1
Good	50.00%	5
Very Good	40.00%	4
TOTAL		10

# Q17 The Ability to design tests/assignments/examinations, etc. to evaluate students' understanding of the course is



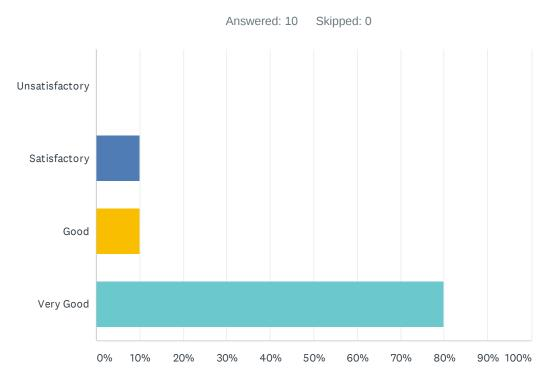
ANSWER CHOICES	RESPONSES	
Unsatisfactory	0.00%	0
Satisfactory	0.00%	0
Good	20.00%	2
Very Good	80.00%	8
TOTAL		10



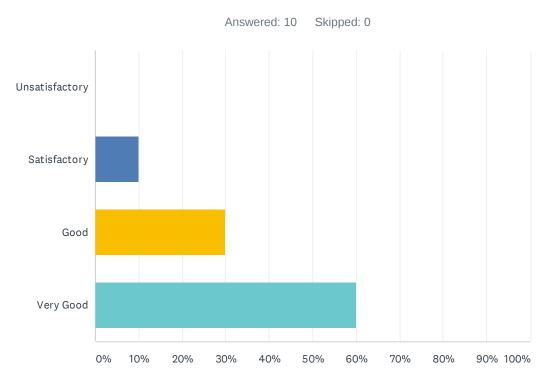
ANSWER CHOICES	RESPONSES
Unsatisfactory	0.00% 0
Satisfactory	0.00% 0
Good	10.00% 1
Very Good	90.00% 9
TOTAL	10

### Q18 The General behaviour and attitude is

### Q19 The Accessibility of the teacher beyond the class hour is

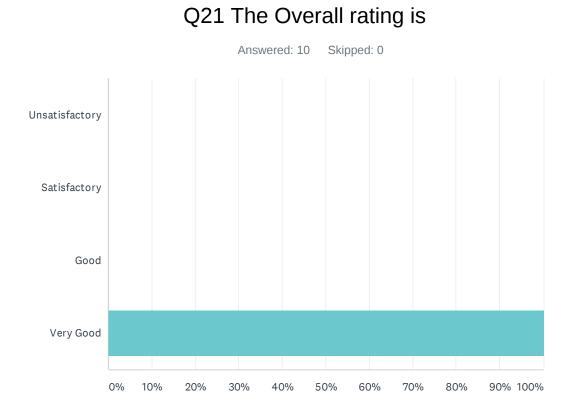


ANSWER CHOICES	RESPONSES
Unsatisfactory	0.00% 0
Satisfactory	10.00% 1
Good	10.00% 1
Very Good	80.00% 8
TOTAL	10



Q20 The Ability to	act as an	advisor and	mentor is

ANSWER CHOICES	RESPONSES
Unsatisfactory	0.00% 0
Satisfactory	10.00% 1
Good	30.00% 3
Very Good	60.00% 6
TOTAL	10



ANSWER CHOICES	RESPONSES
Unsatisfactory	0.00% 0
Satisfactory	0.00% 0
Good	0.00% 0
Very Good	100.00% 10
TOTAL	10