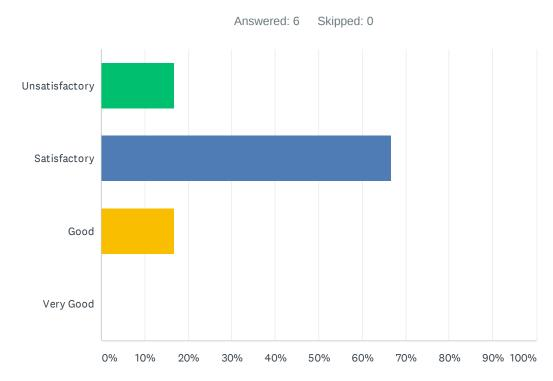
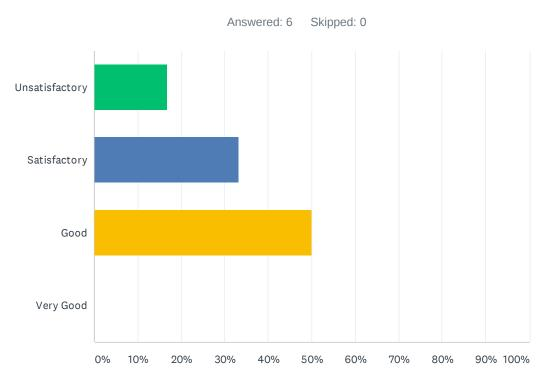
Q1 1. What was Quality of the Academic Content of the course



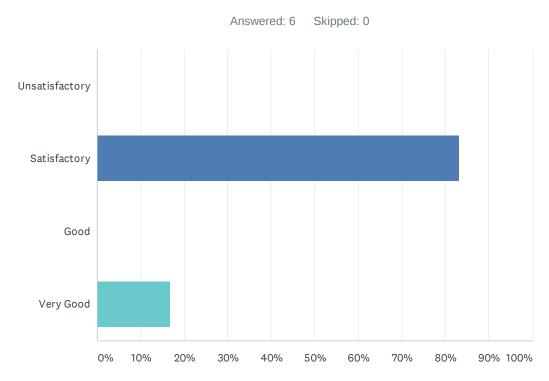
ANSWER CHOICES	RESPONSES	
Unsatisfactory	16.67%	1
Satisfactory	66.67%	4
Good	16.67%	1
Very Good	0.00%	0
TOTAL		6

Q2 What were the Learning Values from this course (in terms of knowledge, concepts, manual skills, analytical ability) ?



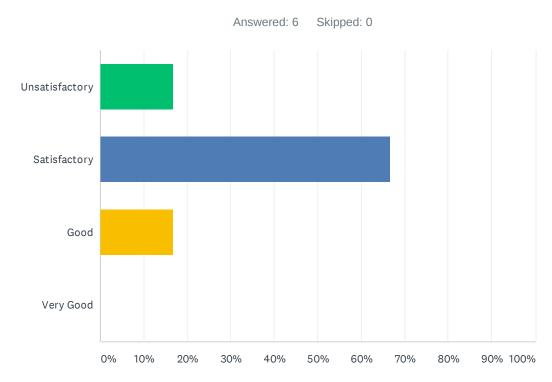
ANSWER CHOICES	RESPONSES	
Unsatisfactory	16.67%	1
Satisfactory	33.33%	2
Good	50.00%	3
Very Good	0.00%	0
TOTAL		6

Q3 What was extent of coverage of the course in the class ?



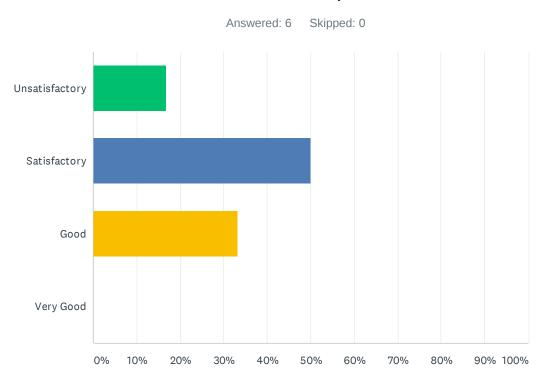
ANSWER CHOICES	RESPONSES	
Unsatisfactory	0.00%	0
Satisfactory	83.33%	5
Good	0.00%	0
Very Good	16.67%	1
TOTAL		6

Q4 What was the Availability and access to relevant library resources ?



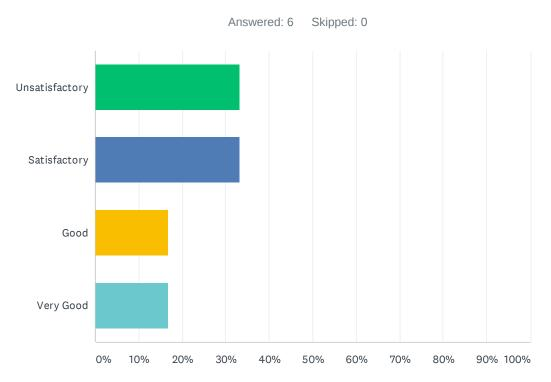
ANSWER CHOICES	RESPONSES	
Unsatisfactory	16.67%	1
Satisfactory	66.67%	4
Good	16.67%	1
Very Good	0.00%	0
TOTAL		6

Q5 What was the Availability and access to IT resources (lab, software, Internet, etc.) ?



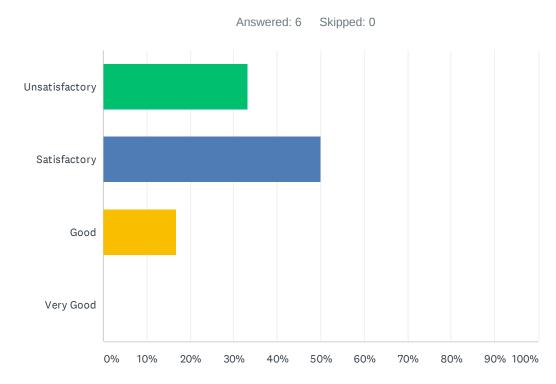
ANSWER CHOICES	RESPONSES	
Unsatisfactory	16.67%	1
Satisfactory	50.00%	3
Good	33.33%	2
Very Good	0.00%	0
TOTAL		6

Q6 What was the Relevance of the course in the context of overall program content



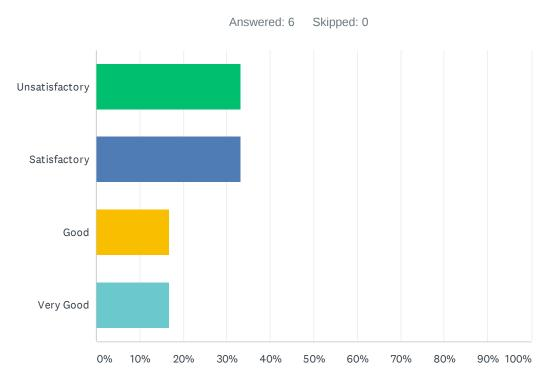
ANSWER CHOICES	RESPONSES	
Unsatisfactory	33.33%	2
Satisfactory	33.33%	2
Good	16.67%	1
Very Good	16.67%	1
TOTAL		6

Q7 What was the Relevance of the course to real life situations ?

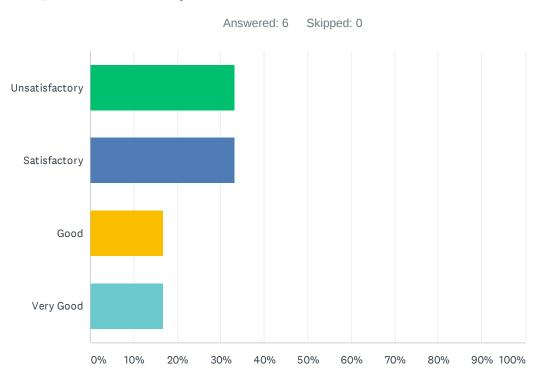


ANSWER CHOICES	RESPONSES	
Unsatisfactory	33.33%	2
Satisfactory	50.00%	3
Good	16.67%	1
Very Good	0.00%	0
TOTAL		6

Q8 What was the Quality of assignments/projects/tests ?

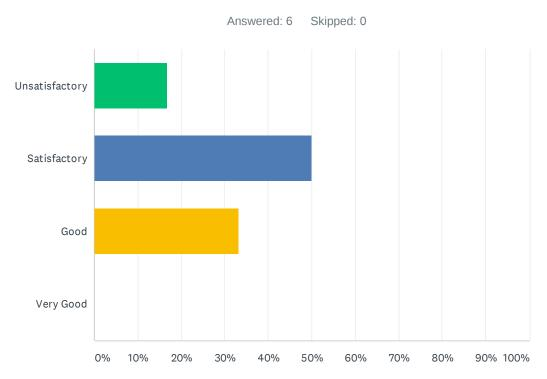


ANSWER CHOICES	RESPONSES	
Unsatisfactory	33.33%	2
Satisfactory	33.33%	2
Good	16.67%	1
Very Good	16.67%	1
TOTAL		6



ANSWER CHOICES	RESPONSES	
Unsatisfactory	33.33%	2
Satisfactory	33.33%	2
Good	16.67%	1
Very Good	16.67%	1
TOTAL		6

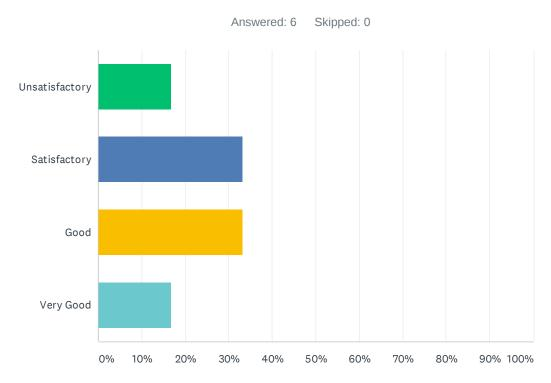
Q9 How would you state the Fairness of evaluation ?



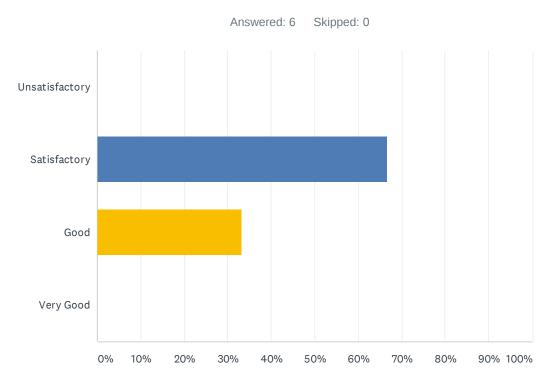
Q10 What is your Overall rating of the course ?

ANSWER CHOICES	RESPONSES	
Unsatisfactory	16.67%	1
Satisfactory	50.00%	3
Good	33.33%	2
Very Good	0.00%	0
TOTAL		6

Q11 The Knowledge-base of the teacher (as perceived by the student) is

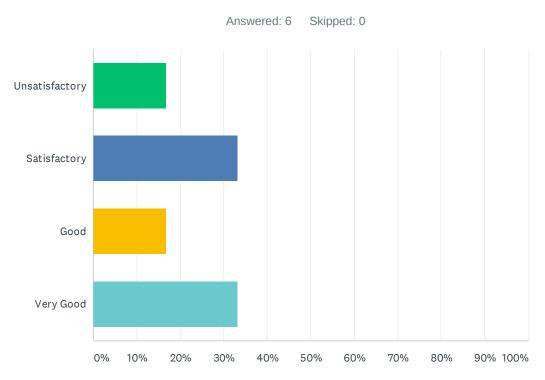


ANSWER CHOICES	RESPONSES	
Unsatisfactory	16.67%	1
Satisfactory	33.33%	2
Good	33.33%	2
Very Good	16.67%	1
TOTAL		6



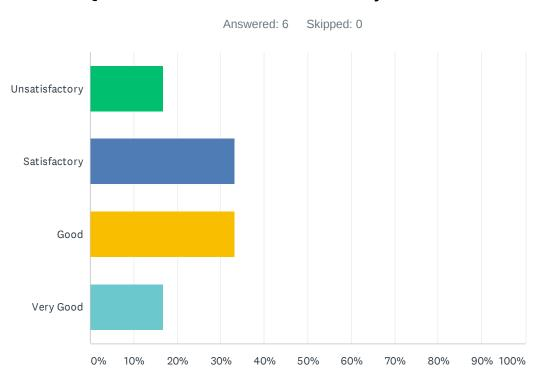
Q12 The Communication skills of the teacher is

ANSWER CHOICES	RESPONSES	
Unsatisfactory	0.00%	0
Satisfactory	66.67%	4
Good	33.33%	2
Very Good	0.00%	0
TOTAL		6



Q13 The Sincerity/Commitment of the teacher is

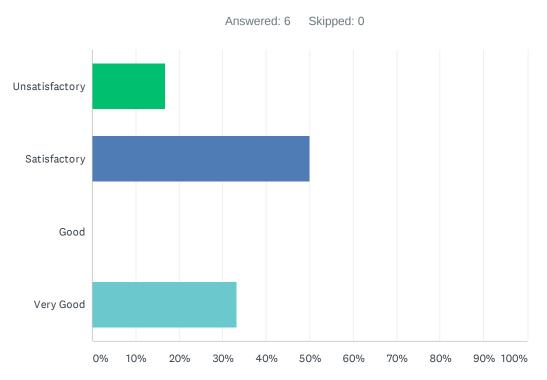
ANSWER CHOICES	RESPONSES	
Unsatisfactory	16.67%	1
Satisfactory	33.33%	2
Good	16.67%	1
Very Good	33.33%	2
TOTAL		6



ANSWER CHOICES	RESPONSES	
Unsatisfactory	16.67%	1
Satisfactory	33.33%	2
Good	33.33%	2
Very Good	16.67%	1
TOTAL		6

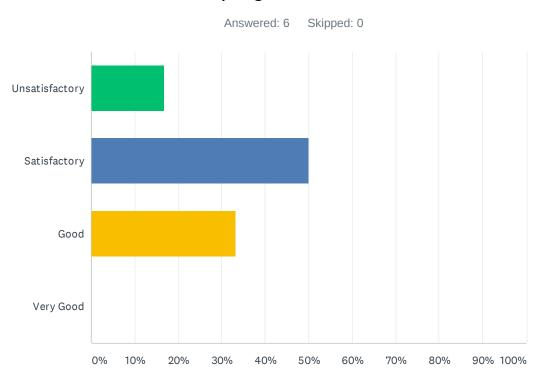
Q14 The Interest Generated by Teacher is

Q15 The Encouragement by the teacher for participation by students during the classes is



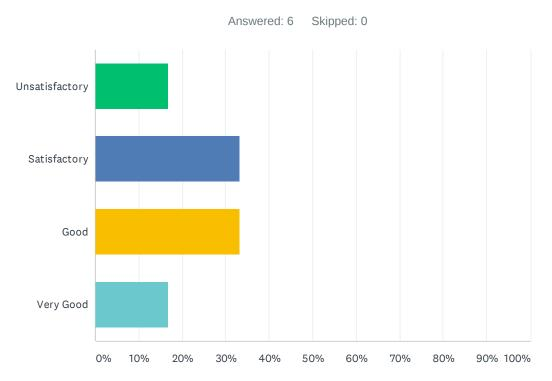
ANSWER CHOICES	RESPONSES	
Unsatisfactory	16.67%	1
Satisfactory	50.00%	3
Good	0.00%	0
Very Good	33.33%	2
TOTAL		6

Q16 The Ability to integrate course material with other courses in the programme is

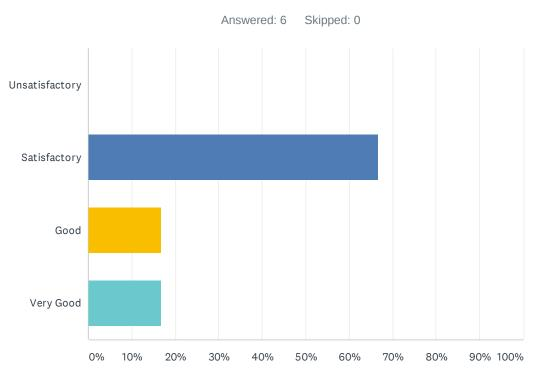


ANSWER CHOICES	RESPONSES	
Unsatisfactory	16.67%	1
Satisfactory	50.00%	3
Good	33.33%	2
Very Good	0.00%	0
TOTAL		6

Q17 The Ability to design tests/assignments/examinations, etc. to evaluate students' understanding of the course is



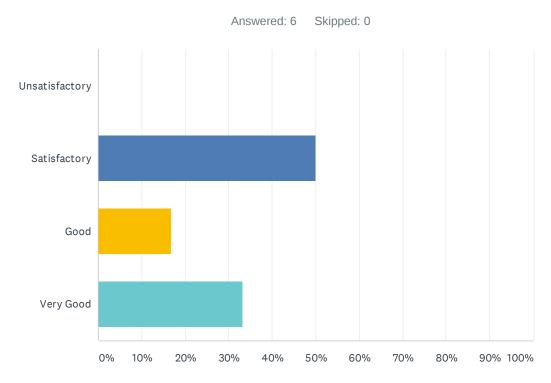
ANSWER CHOICES	RESPONSES	
Unsatisfactory	16.67%	1
Satisfactory	33.33%	2
Good	33.33%	2
Very Good	16.67%	1
TOTAL		6



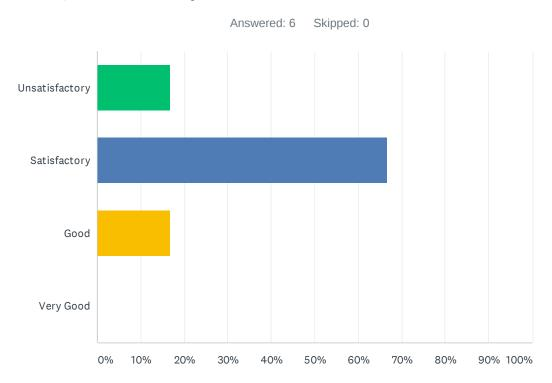
ANSWER CHOICES	RESPONSES	
Unsatisfactory	0.00%	0
Satisfactory	66.67%	4
Good	16.67%	1
Very Good	16.67%	1
TOTAL		6

Q18 The General behaviour and attitude is

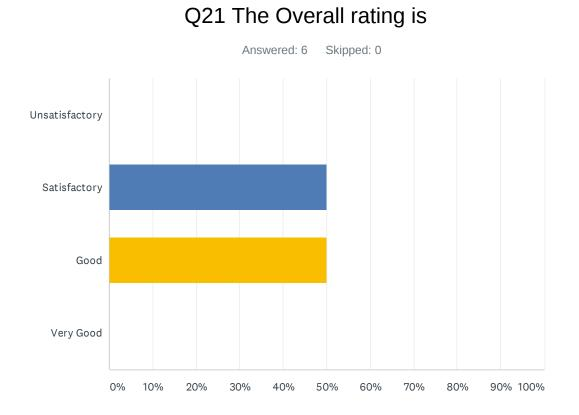
Q19 The Accessibility of the teacher beyond the class hour is



ANSWER CHOICES	RESPONSES	
Unsatisfactory	0.00%	0
Satisfactory	50.00%	3
Good	16.67%	1
Very Good	33.33%	2
TOTAL		6



ANSWER CHOICES	RESPONSES	
Unsatisfactory	16.67%	1
Satisfactory	66.67%	4
Good	16.67%	1
Very Good	0.00%	0
TOTAL		6



ANSWER CHOICES	RESPONSES	
Unsatisfactory	0.00%	0
Satisfactory	50.00%	3
Good	50.00%	3
Very Good	0.00%	0
TOTAL		6