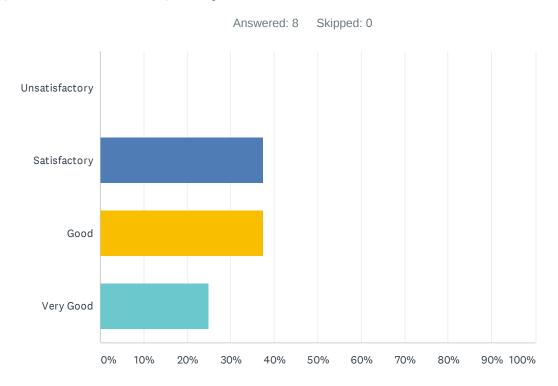
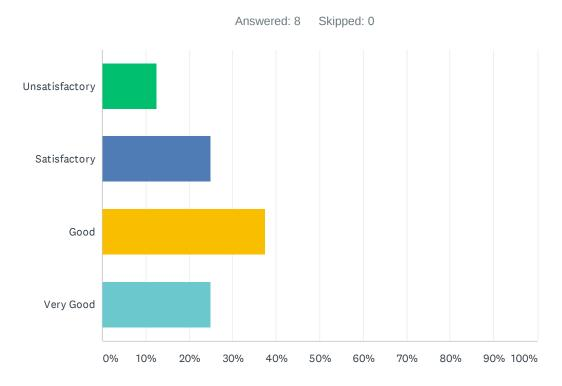
Q1 1. What was Quality of the Academic Content of the course



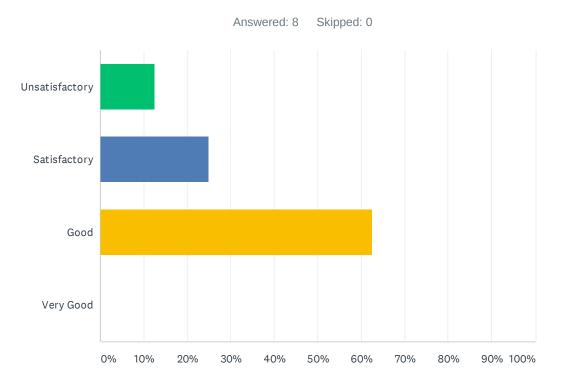
ANSWER CHOICES	RESPONSES	
Unsatisfactory	0.00%	0
Satisfactory	37.50%	3
Good	37.50%	3
Very Good	25.00%	2
TOTAL		8

Q2 What were the Learning Values from this course (in terms of knowledge, concepts, manual skills, analytical ability)?



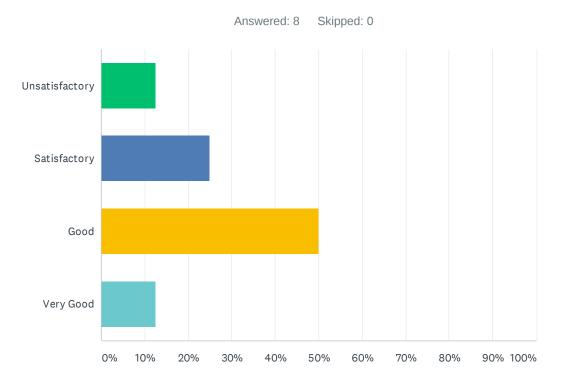
ANSWER CHOICES	RESPONSES	
Unsatisfactory	12.50%	1
Satisfactory	25.00%	2
Good	37.50%	3
Very Good	25.00%	2
TOTAL		8

Q3 What was extent of coverage of the course in the class?



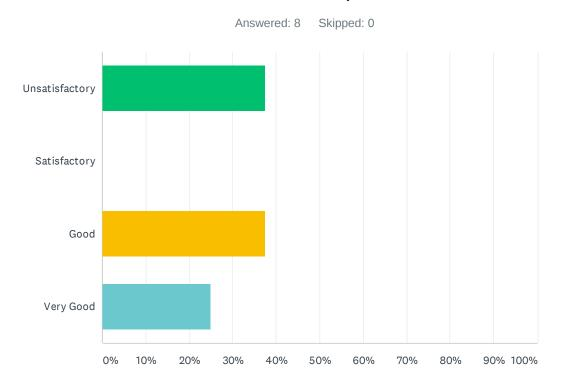
ANSWER CHOICES	RESPONSES	
Unsatisfactory	12.50%	1
Satisfactory	25.00%	2
Good	62.50%	5
Very Good	0.00%	0
TOTAL		8

Q4 What was the Availability and access to relevant library resources?



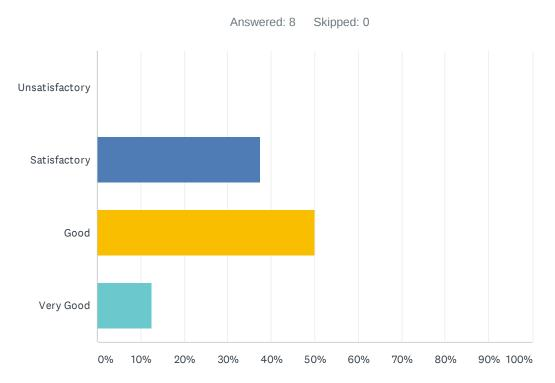
ANSWER CHOICES	RESPONSES	
Unsatisfactory	12.50%	1
Satisfactory	25.00%	2
Good	50.00%	4
Very Good	12.50%	1
TOTAL		8

Q5 What was the Availability and access to IT resources (lab, software, Internet, etc.) ?



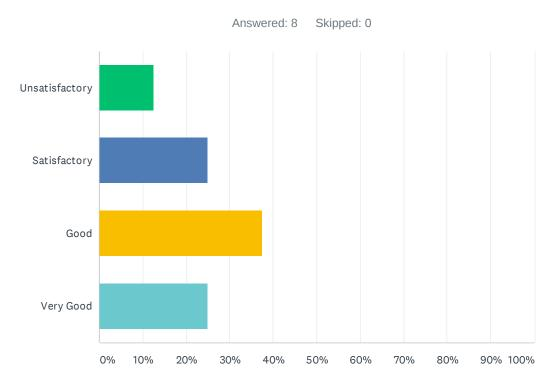
ANSWER CHOICES	RESPONSES	
Unsatisfactory	37.50%	3
Satisfactory	0.00%	0
Good	37.50%	3
Very Good	25.00%	2
TOTAL		8

Q6 What was the Relevance of the course in the context of overall program content



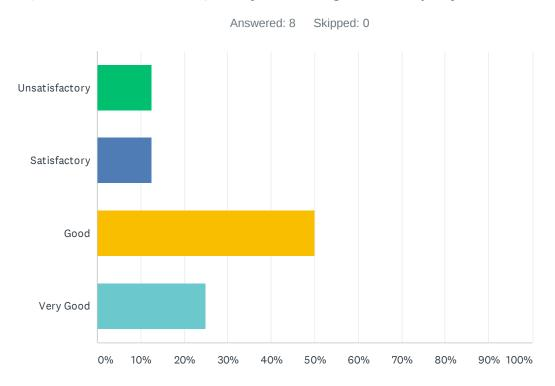
ANSWER CHOICES	RESPONSES	
Unsatisfactory	0.00%	0
Satisfactory	37.50%	3
Good	50.00%	4
Very Good	12.50%	1
TOTAL		8

Q7 What was the Relevance of the course to real life situations?



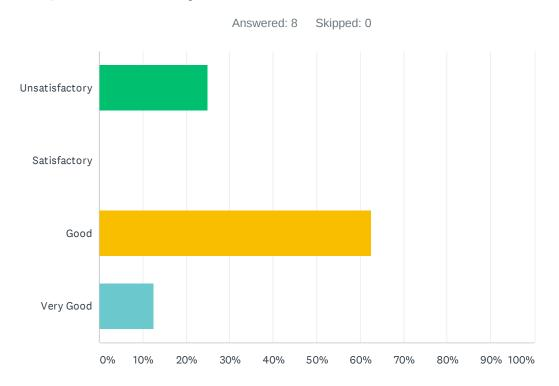
ANSWER CHOICES	RESPONSES	
Unsatisfactory	12.50%	1
Satisfactory	25.00%	2
Good	37.50%	3
Very Good	25.00%	2
TOTAL		8

Q8 What was the Quality of assignments/projects/tests?



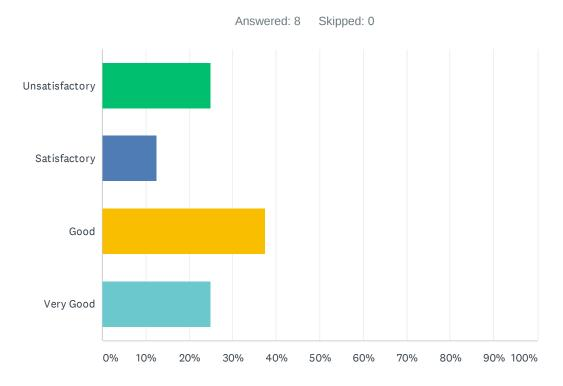
ANSWER CHOICES	RESPONSES	
Unsatisfactory	12.50%	1
Satisfactory	12.50%	1
Good	50.00%	4
Very Good	25.00%	2
TOTAL		8

Q9 How would you state the Fairness of evaluation?



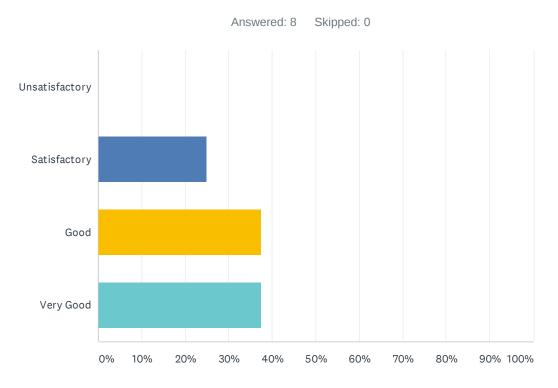
ANSWER CHOICES	RESPONSES	
Unsatisfactory	25.00%	2
Satisfactory	0.00%	0
Good	62.50%	5
Very Good	12.50%	1
TOTAL		8

Q10 What is your Overall rating of the course?



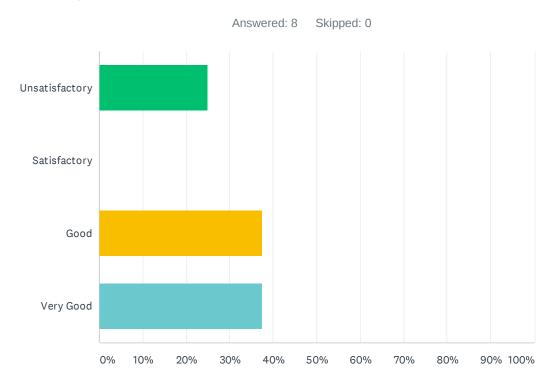
ANSWER CHOICES	RESPONSES	
Unsatisfactory	25.00%	2
Satisfactory	12.50%	1
Good	37.50%	3
Very Good	25.00%	2
TOTAL		8

Q11 The Knowledge-base of the teacher (as perceived by the student) is



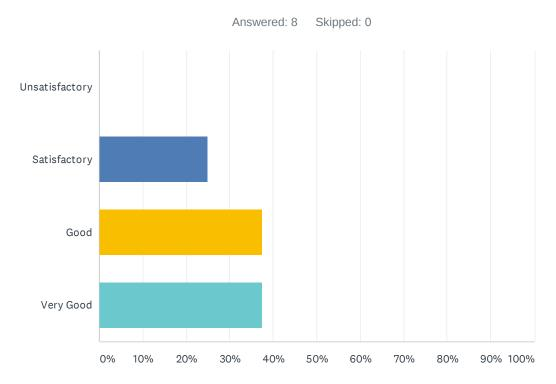
ANSWER CHOICES	RESPONSES	
Unsatisfactory	0.00%	0
Satisfactory	25.00%	2
Good	37.50%	3
Very Good	37.50%	3
TOTAL		8

Q12 The Communication skills of the teacher is



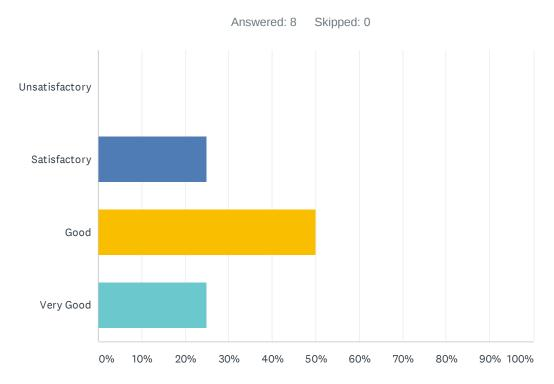
ANSWER CHOICES	RESPONSES	
Unsatisfactory	25.00%	2
Satisfactory	0.00%	0
Good	37.50%	3
Very Good	37.50%	3
TOTAL		8

Q13 The Sincerity/Commitment of the teacher is



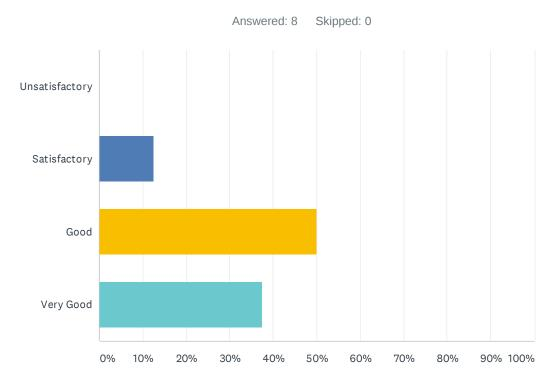
ANSWER CHOICES	RESPONSES	
Unsatisfactory	0.00%	0
Satisfactory	25.00%	2
Good	37.50%	3
Very Good	37.50%	3
TOTAL		8

Q14 The Interest Generated by Teacher is



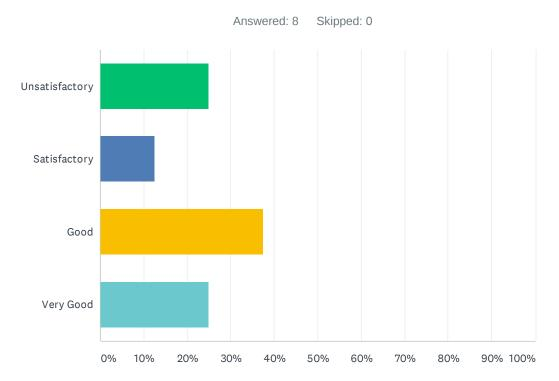
ANSWER CHOICES	RESPONSES	
Unsatisfactory	0.00%	0
Satisfactory	25.00%	2
Good	50.00%	4
Very Good	25.00%	2
TOTAL		8

Q15 The Encouragement by the teacher for participation by students during the classes is



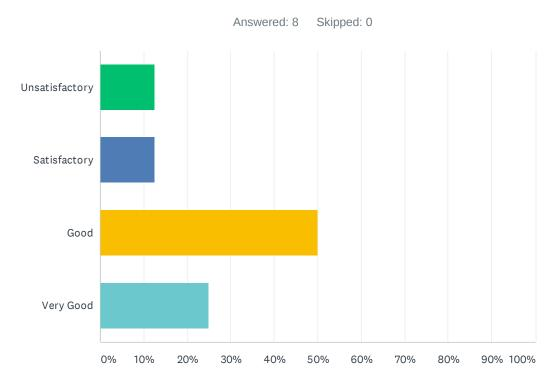
ANSWER CHOICES	RESPONSES	
Unsatisfactory	0.00%	0
Satisfactory	12.50%	1
Good	50.00%	4
Very Good	37.50%	3
TOTAL		8

Q16 The Ability to integrate course material with other courses in the programme is



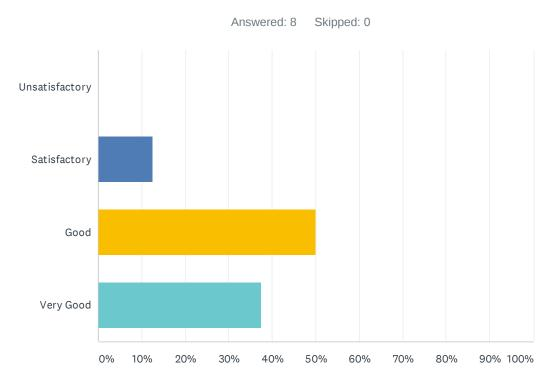
ANSWER CHOICES	RESPONSES	
Unsatisfactory	25.00%	2
Satisfactory	12.50%	1
Good	37.50%	3
Very Good	25.00%	2
TOTAL		8

Q17 The Ability to design tests/assignments/examinations, etc. to evaluate students' understanding of the course is



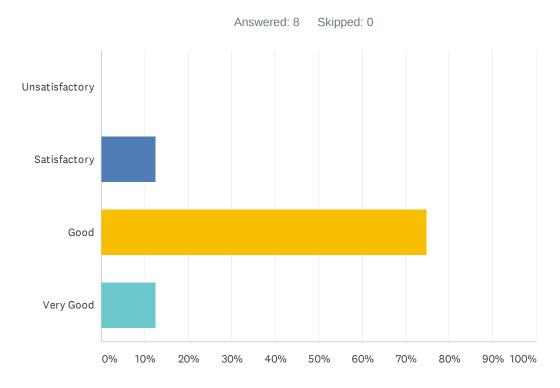
ANSWER CHOICES	RESPONSES	
Unsatisfactory	12.50%	1
Satisfactory	12.50%	1
Good	50.00%	4
Very Good	25.00%	2
TOTAL		8

Q18 The General behaviour and attitude is



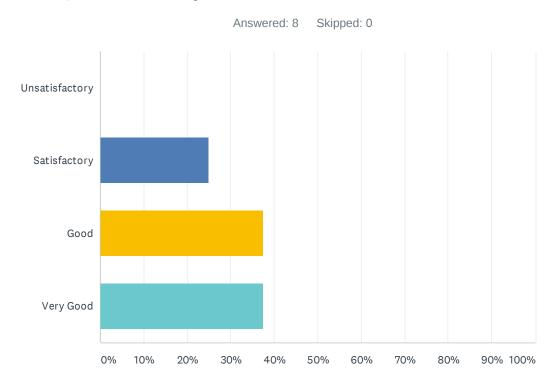
ANSWER CHOICES	RESPONSES	
Unsatisfactory	0.00%	0
Satisfactory	12.50%	1
Good	50.00%	4
Very Good	37.50%	3
TOTAL		8

Q19 The Accessibility of the teacher beyond the class hour is



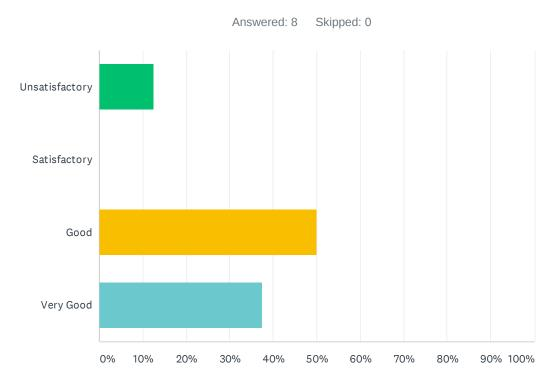
ANSWER CHOICES	RESPONSES	
Unsatisfactory	0.00%	0
Satisfactory	12.50%	1
Good	75.00%	6
Very Good	12.50%	1
TOTAL		8

Q20 The Ability to act as an advisor and mentor is



ANSWER CHOICES	RESPONSES	
Unsatisfactory	0.00%	0
Satisfactory	25.00%	2
Good	37.50%	3
Very Good	37.50%	3
TOTAL		8

Q21 The Overall rating is



ANSWER CHOICES	RESPONSES	
Unsatisfactory	12.50%	1
Satisfactory	0.00%	0
Good	50.00%	4
Very Good	37.50%	3
TOTAL		8