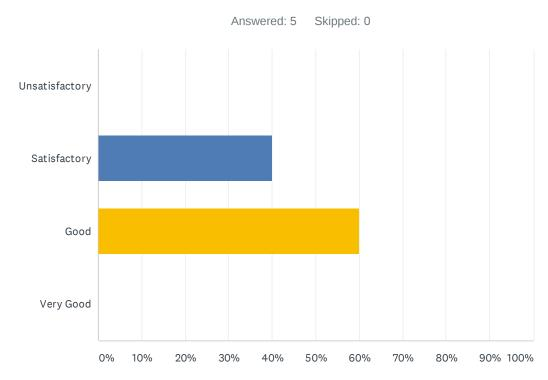
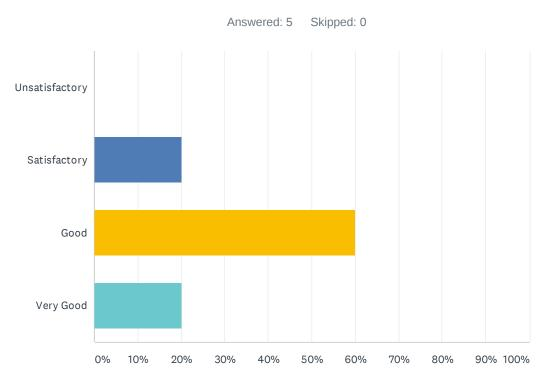
Q1 1. What was Quality of the Academic Content of the course



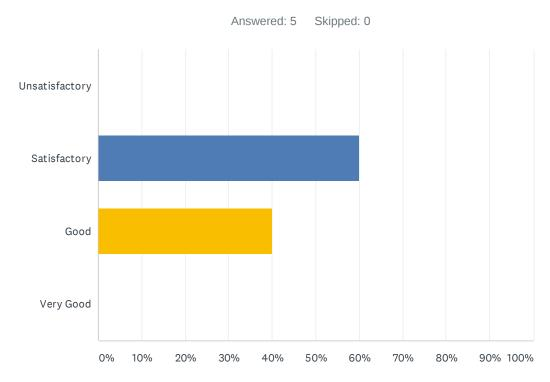
ANSWER CHOICES	RESPONSES	
Unsatisfactory	0.00%	0
Satisfactory	40.00%	2
Good	60.00%	3
Very Good	0.00%	0
TOTAL		5

Q2 What were the Learning Values from this course (in terms of knowledge, concepts, manual skills, analytical ability) ?



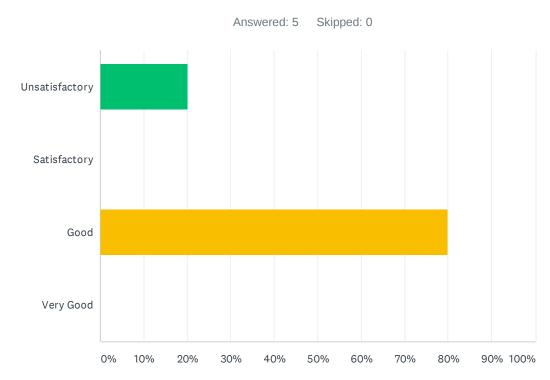
ANSWER CHOICES	RESPONSES	
Unsatisfactory	0.00%	0
Satisfactory	20.00%	1
Good	60.00%	3
Very Good	20.00%	1
TOTAL		5

Q3 What was extent of coverage of the course in the class ?



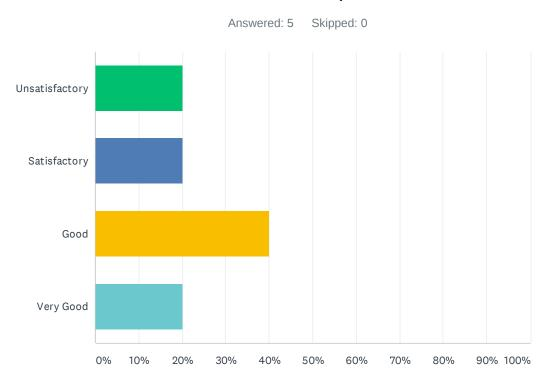
ANSWER CHOICES	RESPONSES	
Unsatisfactory	0.00%	0
Satisfactory	60.00%	3
Good	40.00%	2
Very Good	0.00%	0
TOTAL		5

Q4 What was the Availability and access to relevant library resources ?



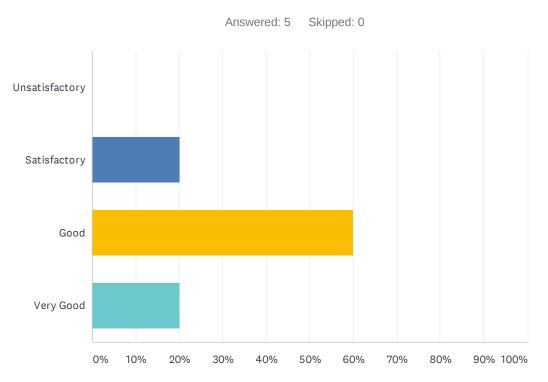
ANSWER CHOICES	RESPONSES	
Unsatisfactory	20.00%	1
Satisfactory	0.00%	0
Good	80.00%	4
Very Good	0.00%	0
TOTAL		5

Q5 What was the Availability and access to IT resources (lab, software, Internet, etc.) ?



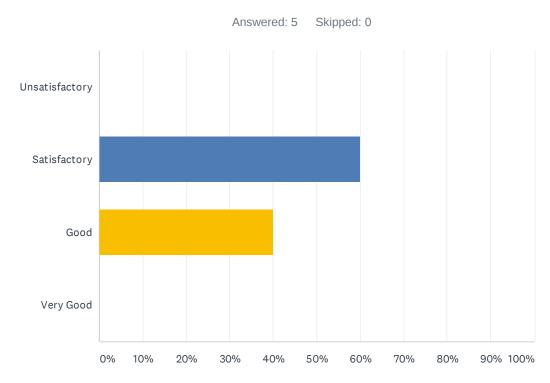
ANSWER CHOICES	RESPONSES	
Unsatisfactory	20.00%	1
Satisfactory	20.00%	1
Good	40.00%	2
Very Good	20.00%	1
TOTAL		5

Q6 What was the Relevance of the course in the context of overall program content



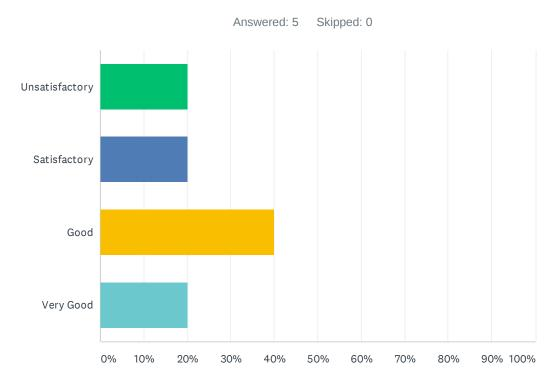
ANSWER CHOICES	RESPONSES	
Unsatisfactory	0.00%	0
Satisfactory	20.00%	1
Good	60.00%	3
Very Good	20.00%	1
TOTAL		5

Q7 What was the Relevance of the course to real life situations ?

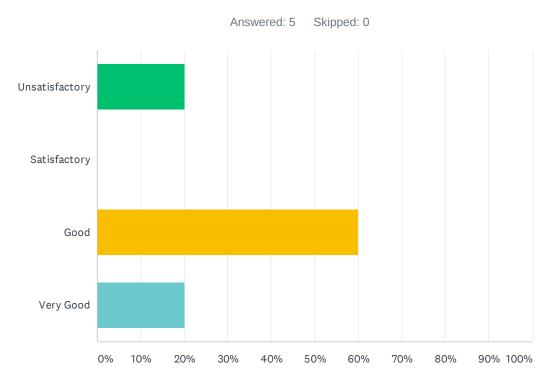


ANSWER CHOICES	RESPONSES	
Unsatisfactory	0.00%	0
Satisfactory	60.00%	3
Good	40.00%	2
Very Good	0.00%	0
TOTAL		5

Q8 What was the Quality of assignments/projects/tests ?

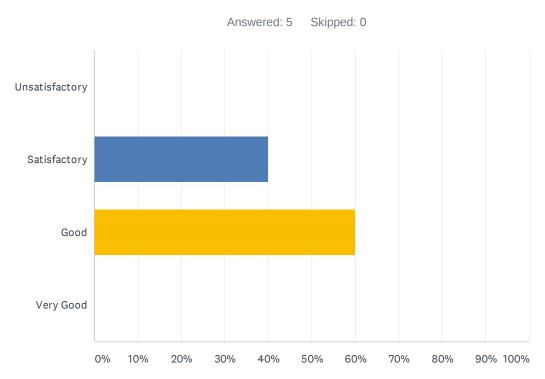


ANSWER CHOICES	RESPONSES	
Unsatisfactory	20.00%	1
Satisfactory	20.00%	1
Good	40.00%	2
Very Good	20.00%	1
TOTAL		5



Q9 How would you state the Fairness of evaluation ?

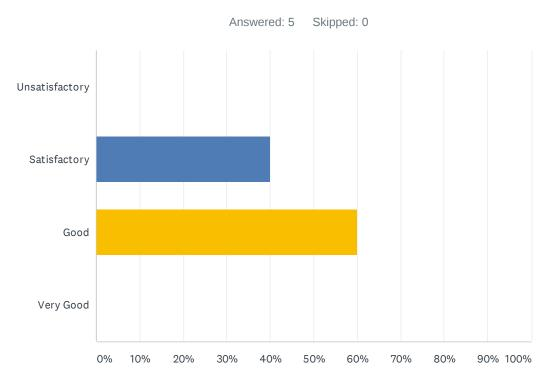
ANSWER CHOICES	RESPONSES	
Unsatisfactory	20.00%	1
Satisfactory	0.00%	0
Good	60.00%	3
Very Good	20.00%	1
TOTAL		5



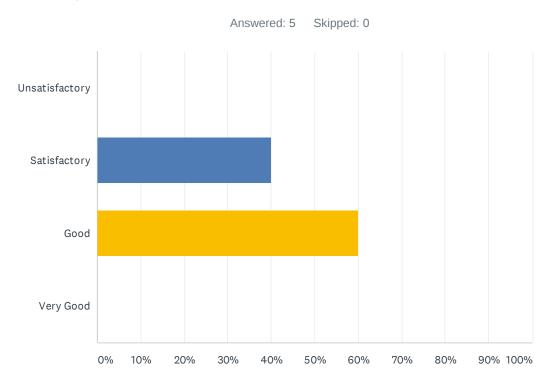
Q10 What is your	Overall rating of the course ?
------------------	--------------------------------

ANSWER CHOICES	RESPONSES	
Unsatisfactory	0.00%	0
Satisfactory	40.00%	2
Good	60.00%	3
Very Good	0.00%	0
TOTAL		5

Q11 The Knowledge-base of the teacher (as perceived by the student) is

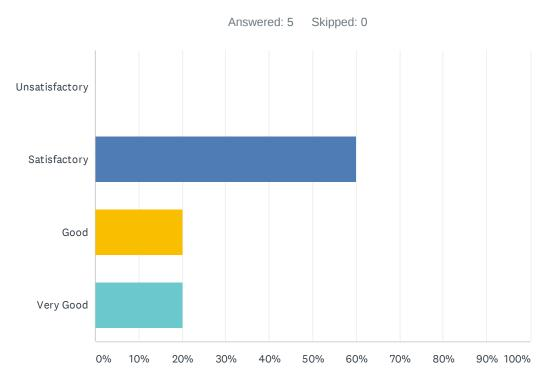


ANSWER CHOICES	RESPONSES	
Unsatisfactory	0.00%	0
Satisfactory	40.00%	2
Good	60.00%	3
Very Good	0.00%	0
TOTAL		5

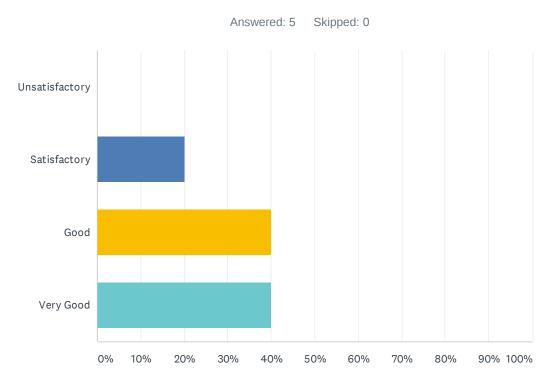


Q12 The Communication skills of the teacher is

ANSWER CHOICES	RESPONSES	
Unsatisfactory	0.00%	0
Satisfactory	40.00%	2
Good	60.00%	3
Very Good	0.00%	0
TOTAL		5



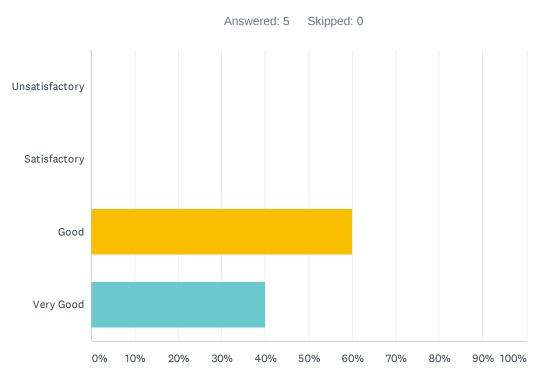
ANSWER CHOICES	RESPONSES	
Unsatisfactory	0.00%	0
Satisfactory	60.00%	3
Good	20.00%	1
Very Good	20.00%	1
TOTAL		5



Q14 The Interest	Generated by	Teacher is
------------------	--------------	------------

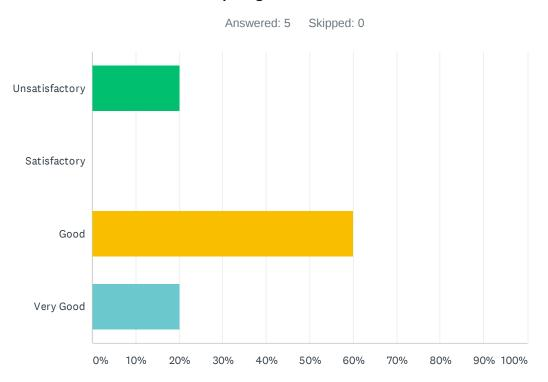
ANSWER CHOICES	RESPONSES	
Unsatisfactory	0.00%	0
Satisfactory	20.00%	1
Good	40.00%	2
Very Good	40.00%	2
TOTAL		5

Q15 The Encouragement by the teacher for participation by students during the classes is



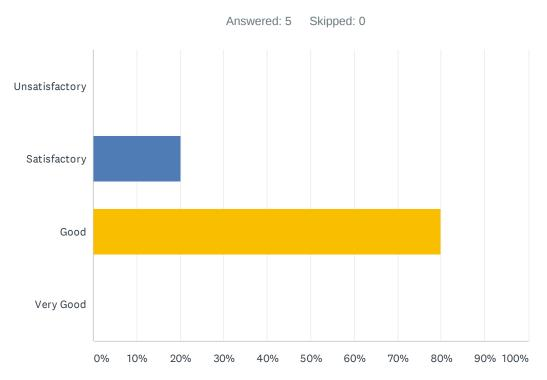
ANSWER CHOICES	RESPONSES	
Unsatisfactory	0.00%	0
Satisfactory	0.00%	0
Good	60.00%	3
Very Good	40.00%	2
TOTAL		5

Q16 The Ability to integrate course material with other courses in the programme is

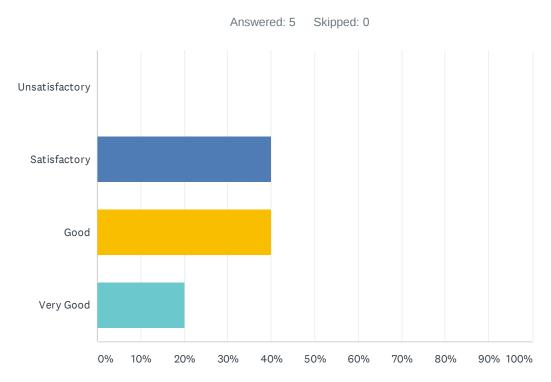


ANSWER CHOICES	RESPONSES	
Unsatisfactory	20.00%	1
Satisfactory	0.00%	0
Good	60.00%	3
Very Good	20.00%	1
TOTAL		5

Q17 The Ability to design tests/assignments/examinations, etc. to evaluate students' understanding of the course is

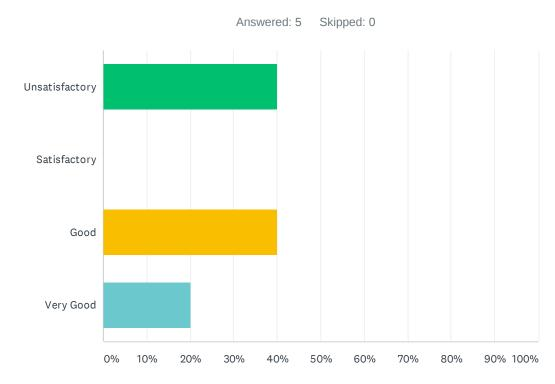


ANSWER CHOICES	RESPONSES	
Unsatisfactory	0.00%	0
Satisfactory	20.00%	1
Good	80.00%	4
Very Good	0.00%	0
TOTAL		5

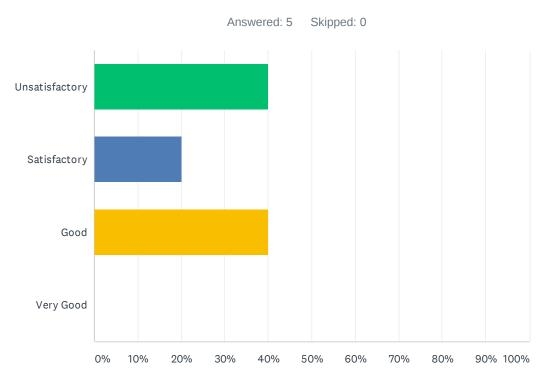


ANSWER CHOICES	RESPONSES	
Unsatisfactory	0.00%	0
Satisfactory	40.00%	2
Good	40.00%	2
Very Good	20.00%	1
TOTAL		5

Q19 The Accessibility of the teacher beyond the class hour is

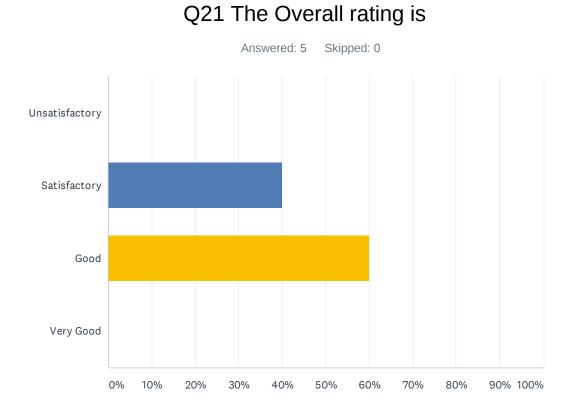


ANSWER CHOICES	RESPONSES	
Unsatisfactory	40.00%	2
Satisfactory	0.00%	0
Good	40.00%	2
Very Good	20.00%	1
TOTAL		5



Q20 The Ability	to act as an	advisor and	l mentor is
-----------------	--------------	-------------	-------------

ANSWER CHOICES	RESPONSES	
Unsatisfactory	40.00%	2
Satisfactory	20.00%	1
Good	40.00%	2
Very Good	0.00%	0
TOTAL		5



ANSWER CHOICES	RESPONSES	
Unsatisfactory	0.00%	0
Satisfactory	40.00%	2
Good	60.00%	3
Very Good	0.00%	0
TOTAL		5

21/21